2023 Annual Agency Profile - Town of Winter Park (NTD ID 88225)

Mailing Address: 50 VASQUEZ RD Website: http://www.TheLiftWP.com

WINTER PARK, CO

Service Consumed

Annual Unlinked Trips (UPT) 435,588

Assets	Service Supplied

Revenue Vehicles 43 Annual Vehicle Revenue Miles (VRM) 454,305
Service Vehicles Annual Vehicle Revenue Hours (VRH) 32,099

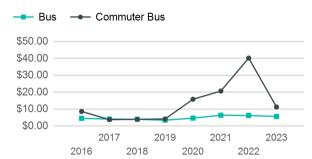
Facilities 1 Vehicles Operated in Maximum Service (VOMS) 26

Modal Characteristics

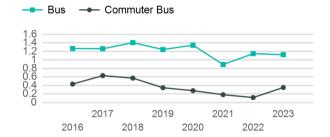
Mode	Annual Unlinked Passenger Trips	Directly Operated VOMS	Purchased Transportation VOMS	Annual Vehicle Revenue Miles	Annual Vehicle Revenue Hours
Bus	385,914	0	20	343,860	24,649
Commuter Bus	31,543	0	3	89,935	4,031
Demand Response	18,131	0	3	20,510	3,419
Total	435.588	0	26	454.305	32,099

Metrics	letrics Service Efficiency		Service Effectiveness		
Mode	OE per VRM	OE per VRH	UPT per VRM	UPT per VRH	OE per UPT
Bus Commuter Bus Demand Response	\$6.32 \$3.95 \$14.69	\$88.15 \$88.14 \$88.14	1.1 0.4 0.9	15.7 7.8 5.3	\$5.63 \$11.26 \$16.62
Total	\$6.23	\$88.15	1.0	13.6	\$6.50

Operating Expenses per Vehicle Revenue Mile



Unlinked Passenger Trip per Vehicle Revenue Mile



p. 1 of 2

2023 Annual Agency Profile - Town of Winter Park (NTD ID 88225)

2023 Funding Breakdown

Summary of Operating Expenses (OE)

Mode

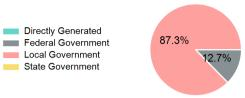
Bus

Total

Sources of Operating Funds Expended

\$2,829,532
\$2,471,031 \$0
\$0 \$358,501

Operating Funding Sources



Operating Fare **Expenses** Revenues \$2,172,881 \$0 \$355,300 \$0 Commuter Bus **Demand Response** \$301,351 \$0 **\$0** \$2,829,532

Sources of Capital Funds Expended

\$0
\$5,830,522
\$0
\$0

Total Capital Funds Expended \$5,830,522

Capital Funding Sources



2023 Asset Management

TAM Sponsor NTD ID Transit Asset Management (TAM) Tier Tier II 8R01

Metrics

Mode	Average Fleet Age in Years
Bus	14.4
Commuter Bus	14.4
Demand Response	5.0

p. 2 of 2