## 2023 Annual Agency Profile - Town of Mountain Village (NTD ID 80256)

Mailing Address: 455 MOUNTAIN VILLAGE BLVD

**Revenue Vehicles** 

**Service Vehicles** 

**Facilities** 

Website: https://townofmountainvillage.com/explore/getting-around/

TELLURIDE, CO

#### **Service Consumed**

Annual Unlinked Trips (UPT) 3,173,000

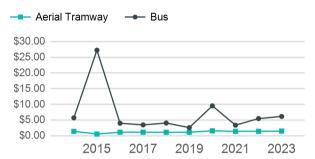
# Assets Service Supplied 76 Annual Vehicle Revenue Miles (VRM) 3,990,030 7 Annual Vehicle Revenue Hours (VRH) 355,965 3 Vehicles Operated in Maximum Service (VOMS) 75

#### **Modal Characteristics**

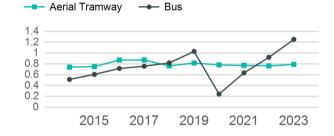
Mode	Annual Unlinked Passenger Trips	Directly Operated VOMS	Purchased Transportation VOMS	Annual Vehicle Revenue Miles	Annual Vehicle Revenue Hours
Aerial Tramway	3,114,789	71	0	3,943,499	352,728
Bus	58,211	4	0	46,531	3,237
Total	3,173,000	<b>75</b>	0	3,990,030	355,965

Metrics	Service E	Service Efficiency		Service Effectiveness		
Mode	OE per VRM	OE per VRH	UPT per VRM	UPT per VRH	OE per UPT	
Aerial Tramway Bus	\$1.20 \$7.73	\$13.44 \$111.17	0.8 1.3	8.8 18.0	\$1.52 \$6.18	
Total	\$1.28	\$14.32	0.8	8.9	\$1.61	

#### Operating Expenses per Vehicle Revenue Mile



# Unlinked Passenger Trip per Vehicle Revenue Mile



p. 1 of 2

# 2023 Annual Agency Profile - Town of Mountain Village (NTD ID 80256)

## 2023 Funding Breakdown

Summary of	f Operating	Expenses	(OE)
------------	-------------	----------	------

	•	_
Mode	Operating Expenses	Fare Revenues
Aerial Tramway Bus	\$4,738,950 \$359,851	\$0 \$0
Total	\$5.098.801	\$0

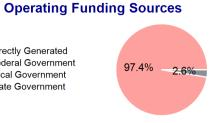
### **Sources of Operating Funds Expended**

Directly Generated	\$0
Federal Government	\$133,354
Local Government	\$4,965,447
State Government	\$0
Total Operating Funds Expended	\$5,098,801

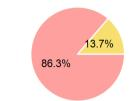
Directly Generated Federal Government Local Government State Government

Directly Generated Federal Government

Local Government State Government



#### **Capital Funding Sources**



#### **Sources of Capital Funds Expended**

Total Capital Funds Expended	\$467,724
State Government	\$64,000
Local Government	\$403,724
Federal Government	\$0
Directly Generated	\$0

#### **2023 Asset Management**

**Transit Asset Management (TAM) Tier** Tier II **TAM Sponsor NTD ID** 8R01

#### **Metrics**

Mode	Average Fleet Age in Years
Aerial Tramway	23.0
Bus	9.5

p. 2 of 2