2023 Annual Agency Profile - Lake County Council on Aging (NTD ID 80184)

Mailing Address: 528 MAIN ST SW Website: http://www.lakecountycoa.org/transportation-1

RONAN, MT

Facilities

Service Consumed

Annual Unlinked Trips (UPT) 4,218

Assets Service Supplied

Revenue Vehicles 9 Annual Vehicle Revenue Miles (VRM) 52,712
Service Vehicles Annual Vehicle Revenue Hours (VRH) 3,635

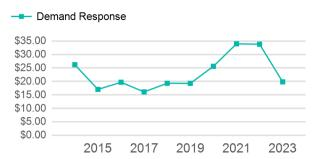
Vehicles Operated in Maximum Service (VOMS) 8

Modal Characteristics

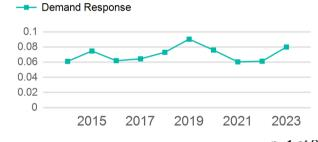
Mode	Annual Unlinked Passenger Trips	Directly Operated VOMS	Purchased Transportation VOMS	Annual Vehicle Revenue Miles	Annual Vehicle Revenue Hours	
Demand Response	4,218	6	2	52,712	3,635	
Total	4,218	6	2	52,712	3,635	

Metrics	Service E	Service Efficiency		Service Effectiveness		
Mode	OE per VRM	OE per VRH	UPT per VRM	UPT per VRH	OE per UPT	
Demand Response	\$1.59	\$23.03	0.1	1.2	\$19.85	
Total	\$1.59	\$23.03	0.1	1.2	\$19.85	

Operating Expenses per Vehicle Revenue Mile



Unlinked Passenger Trip per Vehicle Revenue Mile



p. 1 of 2

2023 Annual Agency Profile - Lake County Council on Aging (NTD ID 80184)

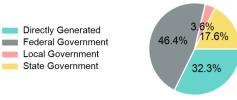
2023 Funding Breakdown

Summary	of o	Operating	Expenses ((OE)
---------	------	------------------	-------------------	------

Sources of Operating Funds Expended

Total Operating Funds Expended	\$83,714
Directly Generated Federal Government Local Government State Government	\$27,068 \$38,845 \$3,050 \$14,751

Operating Funding Sources



Capital Funding Sources



Sources of Capital Funds Expended

Directly Generated	\$0
Federal Government	\$0
Local Government	\$0
State Government	\$0
Total Capital Funds Expended	\$0

Federal Government Local Government State Government

Directly Generated

2023 Asset Management

Transit Asset Management (TAM) Tier Tier II **TAM Sponsor NTD ID** 8R02

Fare

Metrics

Mode	Average Fleet Age in Years
Demand Response	6.1

p. 2 of 2