2023 Annual Agency Profile - Developmental Services of Northwest Kansas, Inc. (NTD ID 70060)

Mailing Address: 1205 EAST 22ND STREET

Revenue Vehicles

Service Vehicles

Facilities

Website: https://sites.google.com/mydsnwk.org/access

HAYS, KS

Convios	Consumed
Sel vice	Consumed

Annual Unlinked Trips (UPT)

28,801

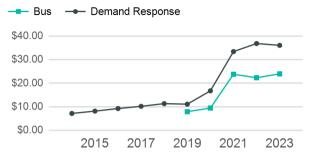
Operating Expenses per Vehicle Revenue Mile

Assets		Service Supplied	
;	11	Annual Vehicle Revenue Miles (VRM)	103,151
		Annual Vehicle Revenue Hours (VRH)	9,628
	1	Vehicles Operated in Maximum Service (VOMS)	11

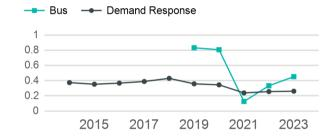
Modal Characteristics

Mode	Annual Unlinked Passenger Trips	Directly Operated VOMS	Purchased Transportation VOMS	Annual Vehicle Revenue Miles	Annual Vehicle Revenue Hours
Demand Response	24,480	10	0	93,610	8,960
Bus	4,321	1	0	9,541	668
Total	28,801	11	0	103,151	9,628

Metrics	Service E	Service Efficiency		Service Effectiveness		
Mode	OE per VRM	OE per VRH	UPT per VRM	UPT per VRH	OE per UPT	
Demand Response Bus	\$9.43 \$10.85	\$98.50 \$154.99	0.3 0.5	2.7 6.5	\$36.05 \$23.96	
Total	\$9.56	\$102.41	0.3	3.0	\$34.24	



Unlinked Passenger Trip per Vehicle Revenue Mile



p. 1 of 2

2023 Annual Agency Profile - Developmental Services of Northwest Kansas, Inc. (NTD ID 70060)

2023 Funding Breakdown

Summary of Operating Expenses (OE)

Mode

Bus

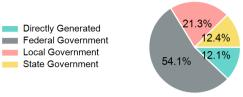
Total

Demand Response

Sources of Operating Funds Expended

\$986,051
\$533,849 \$210,128 \$122,665
\$119,409

Operating Funding Sources



\$882,516 \$0 \$103,535 \$0 \$986,051 \$0


Operating

Sources of Capital Funds Expended

Directly Generated	\$0
Federal Government	\$5,076
Local Government	\$0
State Government	\$0

Total Capital Funds Expended \$5,076

Capital Funding Sources





2023 Asset Management

Transit Asset Management (TAM) Tier Tier II TAM Sponsor NTD ID 7R02

Fare

Metrics

Mode	Average Fleet Age in Years
Demand Response	7.2
Bus	5.0

p. 2 of 2