2023 Annual Agency Profile - Iberville Sheriff's Office (NTD ID 66267)

58050 MERIAM ST Website: https://ibervillesheriff.com/transportation/ **Mailing Address:**

Revenue Vehicles

Service Vehicles

Facilities

	_		
Serv	ľ'nn	CHIM	אמו
3EI V	CUI	ısuıı	ıcu

Annual Unlinked Trips (UPT)

10,272

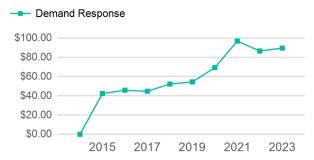
Assets Service Supplied 7 **Annual Vehicle Revenue Miles (VRM)** 209,054 **Annual Vehicle Revenue Hours (VRH)** 16,269 **Vehicles Operated in Maximum Service (VOMS)** 7

Modal Characteristics

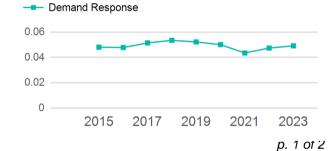
Mode	Annual Unlinked Passenger Trips	Directly Operated VOMS	Purchased Transportation VOMS	Annual Vehicle Revenue Miles	Annual Vehicle Revenue Hours
Demand Response	10,272	7	0	209,054	16,269
Total	10,272	7	0	209,054	16,269

Metrics	Service E	Service Efficiency		Service Effectiveness	
Mode	OE per VRM	OE per VRH	UPT per VRM	UPT per VRH	OE per UPT
Demand Response	\$4.40	\$56.52	0.0	0.6	\$89.51
Total	\$4.40	\$56.52	0.0	0.6	\$89.51

Operating Expenses per Vehicle Revenue Mile



Unlinked Passenger Trip per Vehicle Revenue Mile



2023 Annual Agency Profile - Iberville Sheriff's Office (NTD ID 66267)

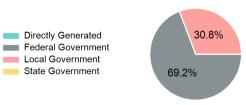
2023 Funding Breakdown

Summary of Operating Expenses (UE))
---------------------------------	-----	---

Sources of Operating Funds Expended

Total Operating Funds Expended	\$919,463
State Government	\$0
Local Government	\$282,910
Federal Government	\$636,553
Directly Generated	\$0

Operating Funding Sources



Capital Funding Sources



Operating

Sources of Capital Funds Expended

\$0
\$0
\$0
\$0

Total Capital Funds Expended

Directly Generated Federal Government Local Government State Government

2023 Asset Management

Transit Asset Management (TAM) Tier Tier II **TAM Sponsor NTD ID** 6R02

Fare

Metrics

	Average Fleet
Mode	Age in Years
Demand Response	6.3

p. 2 of 2