2023 Annual Agency Profile - Branch Area Transit Authority (NTD ID 50337)

Mailing Address:

306 South Clay Street

Website: http://www.branchareatransit.com/

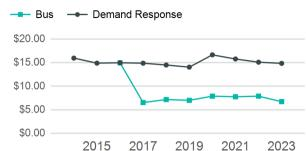
Coldwater, MI

O	/	-		
SOLV		n	CIII	naa
Serv				116.
•••				

Annual Unlinked Trips (UPT)

137,604

Operating Expenses per Vehicle Revenue Mile



Assets Service Supplied

Revenue Vehicles17Annual Vehicle Revenue Miles (VRM)354,309Service Vehicles2Annual Vehicle Revenue Hours (VRH)25,710Facilities1Vehicles Operated in Maximum Service (VOMS)13

Modal Characteristics

Mode	Annual Unlinked Passenger Trips	Directly Operated VOMS	Purchased Transportation VOMS	Annual Vehicle Revenue Miles	Annual Vehicle Revenue Hours	
Demand Response	123,275	12	0	333,648	23,619	
Bus	14,329	1	0	20,661	2,091	
Total	137,604	13	0	354,309	25,710	

Service Efficiency Metrics Service Effectiveness UPT per VRM UPT per VRH OE per UPT OE per VRM OE per VRH Mode **Demand Response** 5.2 \$5.48 \$77.47 \$14.84 0.4 Bus \$4.66 \$46.04 \$6.72 0.7 6.9 5.4 **Total** \$5.44 \$74.91 0.4 \$14.00

Unlinked Passenger Trip per Vehicle Revenue Mile



p. 1 of 2

2023 Annual Agency Profile - Branch Area Transit Authority (NTD ID 50337)

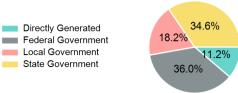
2023 Funding Breakdown

Summary of	f Operating	Expenses	(OE)
------------	-------------	----------	------

Sources of Operating Funds Expended Directly Generated \$21

	-
Directly Generated	\$215,387
Federal Government	\$693,631
Local Government	\$350,995
State Government	\$665,924
Total Operating Funds Expended	\$1,925,937

Operating Funding Sources



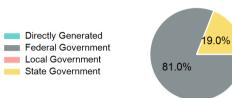


Sources of Capital Funds Expended

Directly Generated	\$0
Federal Government	\$150,153
Local Government	\$0
State Government	\$35,296

Total Capital Funds Expended \$185,449

Capital Funding Sources



2023 Asset Management

Transit Asset Management (TAM) Tier Tier II TAM Sponsor NTD ID 5R03

Metrics

Mode	Average Fleet Age in Years
Demand Response	7.1
Bus	13.0

p. 2 of 2