# 2023 Annual Agency Profile - City of Ripon (NTD ID 50290)

https://www.cityofripon.com/index.asp?SEC=5C0320BC-9CD8-

Website: 40C6-98B1-F5CA454F217A

5

**Mailing Address:** 100 E JACKSON ST

**Assets** 

RIPON, WI

	_
Sarv	Consumed
JEI V	COHSUITEU

**Annual Unlinked Trips (UPT)** 29,544

**Service Supplied** 

**Revenue Vehicles Annual Vehicle Revenue Miles (VRM)** 7 94,739 **Annual Vehicle Revenue Hours (VRH) Service Vehicles** 13,335 **Facilities** 

**Vehicles Operated in Maximum Service (VOMS)** 

#### -- Demand Response \$14.00 \$12.00 \$10.00 \$8.00 \$6.00 \$4.00 \$2.00 \$0.00 2015 2017 2019 2021 2023

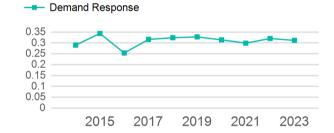
Operating Expenses per Vehicle Revenue Mile

### **Modal Characteristics**

Mode	Annual Unlinked Passenger Trips	Directly Operated VOMS	Purchased Transportation VOMS	Annual Vehicle Revenue Miles	Annual Vehicle Revenue Hours
Demand Response	29,544	0	5	94,739	13,335
Total	29,544	0	5	94,739	13,335

Metrics	rics Service Efficiency		Service Effectiveness		
Mode	OE per VRM	OE per VRH	UPT per VRM	UPT per VRH	OE per UPT
Demand Response	\$4.24	\$30.10	0.3	2.2	\$13.58
Total	\$4.24	\$30.10	0.3	2.2	\$13.58

#### Unlinked Passenger Trip per Vehicle Revenue Mile



p. 1 of 2

# 2023 Annual Agency Profile - City of Ripon (NTD ID 50290)

## 2023 Funding Breakdown

Mode

**Total** 

**Demand Response** 

Operating

**Expenses** 

\$401,319

\$401,319

## **Sources of Operating Funds** Expended

Total Operating	\$401,319
State Government	\$80,966
Local Government	\$64,612
Federal Government	\$121,880
Directly Generated	\$133,861

Directly Generated	\$0
Federal Government	\$100,246
Local Government	\$25,062
State Government	\$0

**Total Capital Funds Expended** \$125,308

**Funds Expended** 

# **Sources of Capital Funds Expended**

Directly Generated	\$0
Federal Government	\$100,246
Local Government	\$25,062
State Government	\$0

## **2023 Asset Management**

**Transit Asset Management (TAM) Tier** Tier II **TAM Sponsor NTD ID** 5R06

Fare

\$0

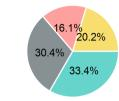
\$0

Revenues

#### **Metrics**

84 - 1 -	Average Fleet
Mode	Age in Years
Demand Response	7.4

**Operating Funding Sources** 



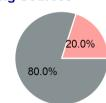
### **Capital Funding Sources**



Directly Generated Federal Government

Local Government

State Government



p. 2 of 2