# 2023 Annual Agency Profile - Opportunity Enterprises, Inc. (NTD ID 50131)

Mailing Address: 2801 EVANS AVE Website: https://www.oppent.org/transportation

VALPARAISO, IN

Geographic Coverage	Service Consumed
---------------------	------------------

Valparaiso--Shorewood Forest,

IN Annual Unlinked Trips (UPT) 39,416

**Service Area Population** 160,105

Service Area Sq. Miles 590

**Other Areas Served:** 

**Primary Urbanized/Rural Area** 

Chicago, IL--IN, Indiana Non-UZA

Assets Service Supplied

Revenue Vehicles 15 Annual Vehicle Revenue Miles (VRM) 177,710
Service Vehicles Annual Vehicle Revenue Hours (VRH) 8,492

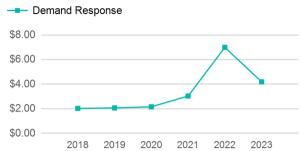
Facilities Vehicles Operated in Maximum Service (VOMS) 15

#### **Modal Characteristics**

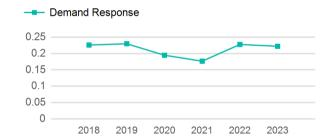
Mode	Annual Unlinked Passenger Trips	Directly Operated VOMS	Purchased Transportation VOMS	Annual Vehicle Revenue Miles	Annual Vehicle Revenue Hours
Demand Response	39,416	15	0	177,710	8,492
Total	39,416	15	0	177,710	8,492

Metrics	Service E	fficiency	Serv	vice Effectivenes	SS
Mode	OE per VRM	OE per VRH	UPT per VRM	UPT per VRH	OE per UPT
Demand Response	\$4.19	\$87.75	0.2	4.6	\$18.91
Total	\$4.19	\$87.75	0.2	4.6	\$18.91

# Operating Expenses per Vehicle Revenue Mile



# Unlinked Passenger Trip per Vehicle Revenue Mile



p. 1 of 2

# 2023 Annual Agency Profile - Opportunity Enterprises, Inc. (NTD ID 50131)

## 2023 Funding Breakdown

Summary of	Operating	Expenses	(OE)
------------	-----------	----------	------

Mode

**Total** 

**Demand Response** 

Operating

Expenses

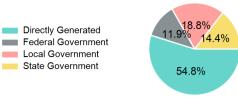
\$745,199

\$745,199

### Sources of Operating Funds Expended

Directly Generated	\$408,554
Federal Government	\$89,032
Local Government	\$139,999
State Government	\$107,614
Total Operating Funds Expended	\$745,199

#### **Operating Funding Sources**



#### **Capital Funding Sources**



## **Sources of Capital Funds Expended**

Directly Generated	\$0
Federal Government	\$0
Local Government	\$0
State Government	\$0
Total Capital Funds Expended	<b>\$0</b>

# Directly Generated Federal Government Local Government State Government

## **2023 Asset Management**

Transit Asset Management (TAM) Tier Tier II TAM Sponsor NTD ID A0015

Fare

\$0

**\$0** 

Revenues

#### **Metrics**

Mode	Average Fleet Age in Years
Demand Response	6.1

p. 2 of 2