2023 Annual Agency Profile - Brevard Alzheimer's Foundation Inc. (NTD ID 40273)

Annual Unlinked Trips (UPT)

30,524

16

Mailing Address: 4676 N WICKHAM RD Website: https://brevardalz.org/senior-transportation/

MELBOURNE, FL

Geographic Coverage	Service Consumed
---------------------	------------------

Palm Bay--Melbourne, FL

Service Area Population 606,612 Service Area Sq. Miles 1,015

Other Areas Served:

Primary Urbanized/Rural Area

Florida Non-UZA, Titusville, FL

Assets Service Supplied

Revenue Vehicles 11 Annual Vehicle Revenue Miles (VRM) 226,352

Service Vehicles Annual Vehicle Revenue Hours (VRH) 9,891

Facilities 1 Vehicles Operated in Maximum Service (VOMS)

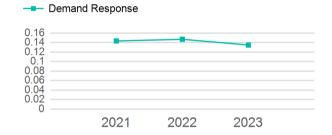
Operating Expenses per Vehicle Revenue Mile Demand Response \$4.00 \$3.00 \$2.00 \$1.00 \$0.00 2021 2022 2023

Modal Characteristics

Mode	Annual Unlinked Passenger Trips	Directly Operated VOMS	Purchased Transportation VOMS	Annual Vehicle Revenue Miles	Annual Vehicle Revenue Hours
Demand Response	30,524	16	0	226,352	9,891
Total	30,524	16	0	226,352	9,891

Metrics	Service E	Efficiency	Serv	vice Effectivenes	SS
Mode	OE per VRM	OE per VRH	UPT per VRM	UPT per VRH	OE per UPT
Demand Response	\$2.30	\$52.66	0.1	3.1	\$17.07
Total	\$2.30	\$52.66	0.1	3.1	\$17.07

Unlinked Passenger Trip per Vehicle Revenue Mile



p. 1 of 2

2023 Annual Agency Profile - Brevard Alzheimer's Foundation Inc. (NTD ID 40273)

2023 Funding Breakdown

Summar	y of O	perating E	Expenses ((OE)	
--------	--------	------------	------------	------	--

Mode

Total

Demand Response

Operating

Expenses

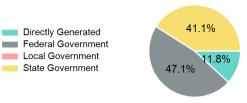
\$520,893

\$520,893

Sources of Operating Funds Expended

Funds Expended	
Total Operating	\$520,893
State Government	\$213,863
Local Government	\$0
Federal Government	\$245,331
Directly Generated	\$61,699

Operating Funding Sources



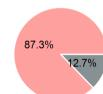
Sources of Capital Funds Expended

Directly Generated	\$0
Federal Government	\$9,607
Local Government	\$65,938
State Government	\$0

Total Capital Funds Expended \$75,545

Capital Funding Sources





2023 Asset Management

Transit Asset Management (TAM) Tier Tier II TAM Sponsor NTD ID A0027

Fare

\$0

\$0

Revenues

Metrics

	Average Fleet
Mode	Age in Years
Demand Response	4.5

p. 2 of 2