2023 Annual Agency Profile - Municipality of Catano (NTD ID 40163)

Mailing Address: 149 AVE BARBOSA Website:

CATANO, PR

Geographic Coverage		Service Consumed	
Primary Urbanized/Rural Area	San Juan, PR	Annual Unlinked Trips (UPT)	4,657
Service Area Population	27,000		
Service Area Sq. Miles	5		
Other Areas Served:			
Assets		Service Supplied	

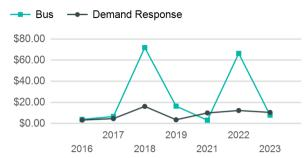
Assets		Service Supplied	
Revenue Vehicles	3	Annual Vehicle Revenue Miles (VRM)	17,198
Service Vehicles		Annual Vehicle Revenue Hours (VRH)	2,246
Facilities	2	Vehicles Operated in Maximum Service (VOMS)	2

Modal Characteristics

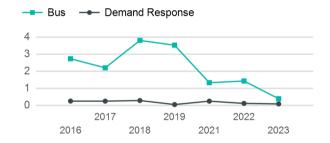
Mode	Annual Unlinked Passenger Trips	Directly Operated VOMS	Purchased Transportation VOMS	Annual Vehicle Revenue Miles	Annual Vehicle Revenue Hours
Bus	4,127	1	0	10,731	1,348
Demand Response	530	1	0	6,467	898
Total	4,657	2	0	17,198	2,246

Metrics	Service Efficiency		Ser	Service Effectiveness	
Mode	OE per VRM	OE per VRH	UPT per VRM	UPT per VRH	OE per UPT
Bus Demand Response	\$7.93 \$10.53	\$63.10 \$75.82	0.4 0.1	3.1 0.6	\$20.61 \$128.46
Total	\$8.91	\$68.19	0.3	2.1	\$32.89

Operating Expenses per Vehicle Revenue Mile



Unlinked Passenger Trip per Vehicle Revenue Mile



p. 1 of 2

2023 Annual Agency Profile - Municipality of Catano (NTD ID 40163)

Funds Expended


2023 Funding Breakdown

Summary of Operating Expenses (OE)

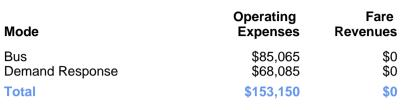
Sources of Operating Funds Expended

-	
Directly Generated	\$0
Federal Government	\$43,396
Local Government	\$109,754
State Government	\$0
Total Operating	\$153.150

Operating Funding Sources



Capital Funding Sources



Sources of Capital Funds Expended

Directly Generated	\$0
Federal Government	\$0
Local Government	\$0
State Government	\$0
Total Capital Funds Expended	\$0

Directly Generated Federal Government Local Government State Government

2023 Asset Management

Transit Asset Management (TAM) Tier Tier II TAM Sponsor NTD ID 4R09

Metrics

Mode	Average Fleet Age in Years
Bus	4.5
Demand Response	6.0

p. 2 of 2