2022 Annual Agency Profile - Humanitarian Enterprises of Lincoln Parish (NTD ID 60229)

http://www.lsndc.org/index.php/component/cpx/?

Mailing Address: 100 W TEXAS AVE RM 30

Website: task=resource.view&id=484461

RUSTON, LA 71270-4463

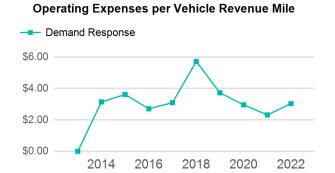
Serv	ice (ີ On	SIIM	ed
OCI V		7011	Juli	Cu

Annual Unlinked Trips (UPT)

11,664

Service Supplied Assets

Revenue Vehicles	7	Annual Vehicle Revenue Miles (VRM)	156,699
Service Vehicles	0	Annual Vehicle Revenue Hours (VRH)	7,830
Facilities	0	Vehicles Operated in Maximum Service (VOMS)	7

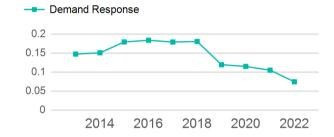


Modal Characteristics

Mode	Annual Unlinked Passenger Trips	Directly Operated VOMS	Purchased Transportation VOMS	Annual Vehicle Revenue Miles	Annual Vehicle Revenue Hours
Demand Response	11,664	7	0	156,699	7,830
Total	11,664	7	0	156,699	7,830

Metrics	Service Efficiency		Service Effectiveness		
Mode	OE per VRM	OE per VRH	UPT per VRM	UPT per VRH	OE per UPT
Demand Response	\$3.04	\$60.79	0.1	1.5	\$40.81
Total	\$3.04	\$60.79	0.1	1.5	\$40.81

Unlinked Passenger Trip per Vehicle Revenue Mile



p. 1 of 2

2022 Annual Agency Profile - Humanitarian Enterprises of Lincoln Parish (NTD ID 60229)

2022 Funding Breakdown

Summary of Operating Expenses (OE)

Mode

Total

Demand Response

Rolling Stock - MV - Minivan - 59%

Rolling Stock - VN - Van - 90%

Rolling Stock - SV - Sports Utility Vehicle - 0%

Operating

Expenses

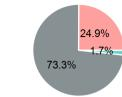
\$475,999

\$475,999

Sources of Operating Funds Expended

State Government Total Operating Funds Expended	\$0 \$475,999
Local Government	\$118,679
Federal Government	\$349,133
Directly Generated	\$8,187

Operating Funding Sources



Capital Funding Sources



Directly Generated

Federal Government
Local Government

State Government

Sources of Capital Funds Expended

Total Capital Funds Expended	\$0
State Government	\$0
Local Government	\$0
Federal Government	\$0
Directly Generated	\$0
	-

2022 Asset Management

Transit Asset Management (TAM) Tier Tier II TAM Sponsor NTD ID 6R02

Metrics

2022 Performance Measure - Asset - 2023 Target (% not in State of Good Repair)	Mode	Average Fleet Age in Years
Facility - Administrative / Maintenance Facilities - 0% Rolling Stock - CU - Cutaway - 23%	Demand Response	7.0

Fare

\$8,187

\$8,187

Revenues

p. 2 of 2