2022 Annual Agency Profile - Miami County YMCA dba YMCA - Miami County Public Transit (NTD ID 50454)

Mailing Address: 25 N BROADWAY

Facilities

PERU, IN 46970-2250

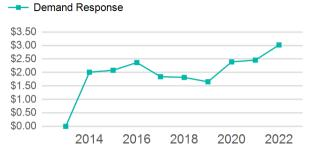
Website: https://www.mcymca.org

_		\sim	
COLV	\sim	CON	CHIMAA
OEI V		COL	sumed
•••			

Annual Unlinked Trips (UPT)

27,825



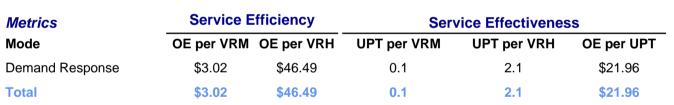


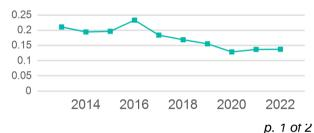
Operating Expenses per Vehicle Revenue Mile

Modal Characteristics

Mode	Annual Unlinked Passenger Trips	Directly Operated VOMS	Purchased Transportation VOMS	Annual Vehicle Revenue Miles	Annual Vehicle Revenue Hours
Demand Response	27,825	11	0	202,395	13,142
Total	27,825	11	0	202,395	13,142

Unlinked Passenger Trip per Vehicle Revenue Mile -- Demand Response





2022 Annual Agency Profile - Miami County YMCA dba YMCA - Miami County Public Transit (NTD ID 50454)

2022 Funding Breakdown

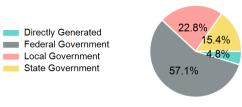
Summary of Operating Expenses (OE)

Mode	Operating Expenses	Fare Revenues
Demand Response	\$611,006	\$29,049
Total	\$611,006	\$29,049

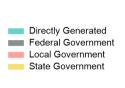
Sources of Operating Funds Expended

Total Operating Funds Expended	\$611,006
Local Government State Government	\$139,128 \$93,879
Federal Government	\$348,950
Directly Generated	\$29,049

Operating Funding Sources

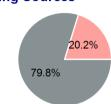


Capital Funding Sources



Directly Generated

Local Government State Government



Sources of Capital Funds Expended

Directly Generated	\$0
Federal Government	\$77,934
Local Government	\$19,779
State Government	\$0

Total Capital Funds Expended \$97,713

2022 Asset Management

Transit Asset Management (TAM) Tier TAM Sponsor NTD ID 5R02 Tier II

Metrics

	Average Fleet
Mode	Age in Years
Demand Response	6.4

2022 Performance Measure - Asset - 2023 Target (% not in State of Good Repair)

Facility - Administrative / Maintenance Facilities - 20%

Facility - Passenger / Parking Facilities - 0%

Rolling Stock - AO - Automobile - 96%

Rolling Stock - CU - Cutaway - 84%

Rolling Stock - MV - Minivan - 45%

Rolling Stock - VN - Van - 100%

p. 2 of 2