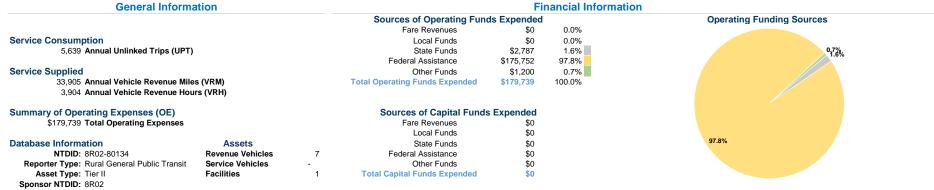
Liberty County Council on Aging 2021 Annual Agency Profile

P.O. Box 13 Chester, Mt 59522-7895

111 1St St E



### **Modal Characteristics**

### **Operation Characteristics**

# **Vehicles Operated**

at Maximum Service

Mada	Directly	Purchased	Operating	Fare	Uses of Capital Funds Annual Unlin	lead Tring	Annual Vehicle Revenue Miles	Annual Vehicle
Mode Demand Response	Operated	Transportation	Expenses \$179.739	Revenues \$0	Funds Annual Unlin	5,639	33,905	Revenue Hours 3,904
Total	6	-	\$179,739	<b>\$0</b>	<b>\$0</b>	5,639	33,905	3,904

### **Performance Measures**

Mode Demand Response Total

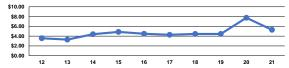
#### Service Efficiency

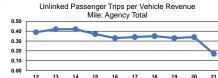
Operating Expenses per Vehicle Revenue Mile	Operating Expenses per Vehicle Revenue Hour	
\$5.30	\$46.04	
\$5.30	\$46.04	

	Service	Effectiveness	
es			

Mode	per Unlinked Passenger Trip	Unlinked Trips per Vehicle Revenue Mile	Unlinked Trips per Vehicle Revenue Hour
Demand Response	\$31.87	0.2	1.4
Total	\$31.87	0.2	1.4







## **Performance Measure Targets - 2022**

Performance Measure - Asset Type - Target % not in State of Good Repair

Facility - Administrative / Maintenance Facilities - 0%

Facility - Passenger / Parking Facilities - 0%

Rolling Stock - AO - Automobile - 100%

Rolling Stock - BU - Bus - 2%

Rolling Stock - CU - Cutaway - 36%

Rolling Stock - MV - Minivan - 15% Rolling Stock - SB - School Bus - 100%

Rolling Stock - SV - Sports Utility Vehicle - 0%

Rolling Stock - VN - Van - 40%