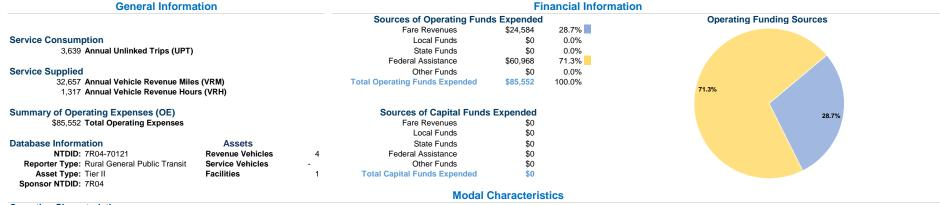
451 5Th St David City, Ne 68632-1648



Operation Characteristics

Vehicles Operated at Maximum Service

Directly Purchased Fare Operating Mode Operated Transportation Expenses Revenues Demand Response \$85,552 \$24,584 Total

\$85,552 \$24,584 **Uses of Capital Annual Vehicle Annual Vehicle** Funds Annual Unlinked Trips Revenue Miles Revenue Hours \$0 3,639 32,657 1,317 \$0 3,639 32.657 1,317


Performance Measures

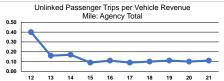
\$0.50

Service Efficiency

Mode	Operating Expenses per Vehicle Revenue Mile	Operating Expenses per Vehicle Revenue Hour
Demand Response Total	\$2.62 \$2.62	\$64.96 \$64.9 6

	Service Effectiveness		
Mode	Operating Expenses per Unlinked Passenger Trip	Unlinked Trips per Vehicle Revenue Mile	Unlinked Trips per Vehicle Revenue Hour
Demand Response	\$23.51	0.1	2.8
Total	\$23.51	0.1	2.8





Performance Measure Targets - 2022

Performance Measure - Asset Type - Target % not in State of Good Repair Equipment - Trucks and other Rubber Tire Vehicles - 100%

Facility - Administrative / Maintenance Facilities - 0%

Rolling Stock - AO - Automobile - 0%

Rolling Stock - BU - Bus - 30%

Rolling Stock - CU - Cutaway - 30% Rolling Stock - MV - Minivan - 30%

Rolling Stock - SV - Sports Utility Vehicle - 100%

Rolling Stock - VN - Van - 30%