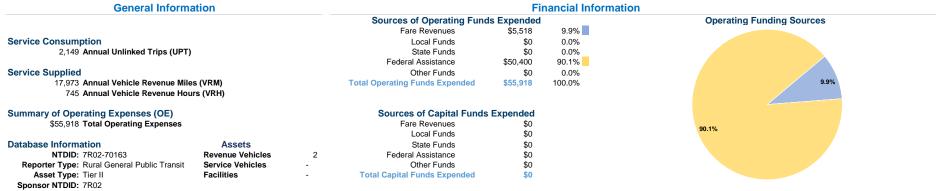
Paola Senior Citizen Center, Inc. 2021 Annual Agency Profile

P.O. Box 605 Paola, Ks 66071-1445

121 W Wea St



## **Modal Characteristics**

## **Operation Characteristics**

# Vehicles Operated

at Maximum Service

	Directly	Purchased	Operating	Fare	Uses of Capital	Annual Vehicle	Annual Vehicle
Mode	Operated	Transportation	Expenses	Revenues	Funds Annual Unlinked Trip	Revenue Miles	Revenue Hours
Demand Response	2	-	\$55,918	\$5,518	\$0 2,14	17,973	745
Total	2	-	\$55,918	\$5,518	\$0 2,14	17,973	745

#### **Performance Measures**

Mode

Demand Response Total

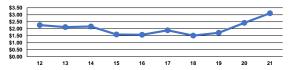
#### Service Efficiency

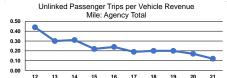
Operating Expenses per	Operating Expenses per	
Vehicle Revenue Mile	Vehicle Revenue Hour	
\$3.11	\$75.06	
\$3.11	\$75.06	

	Service Effectiveness				
	Operating Expenses				
	per Unlinked	Unlinked Trips per	Unlinked Trips per		
Mode	Passenger Trip	Vehicle Revenue Mile	Vehicle Revenue Hour		
Demand Response	\$26.02	0.1	2.9		
Total	\$26.02	0.1	2.9		

Convince Effectiveness

## Operating Expense per Vehicle Revenue Mile: Agency Total





## **Performance Measure Targets - 2022**

Performance Measure - Asset Type - Target % not in State of Good Repair

Equipment - Automobiles - 75%

Equipment - Trucks and other Rubber Tire Vehicles - 75% Facility - Administrative / Maintenance Facilities - 25%

Facility - Passenger / Parking Facilities - 25%

Rolling Stock - BU - Bus - 25% Rolling Stock - CU - Cutaway - 25%

Rolling Stock - MV - Minivan - 25%

Rolling Stock - VN - Van - 25%