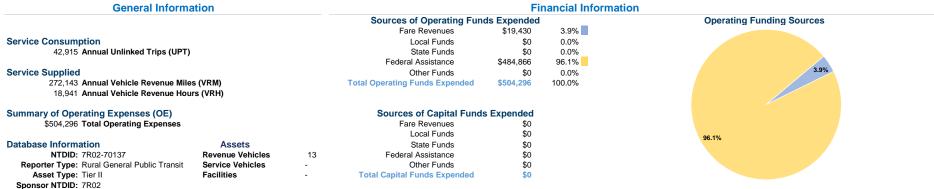
8823 4Th St P.O. Box 838

Great Bend, Ks 67530-1000



# **Modal Characteristics**

#### **Operation Characteristics**

## **Vehicles Operated**

at Maximum Service

Mode	Directly Operated	Purchased Transportation	Operating Expenses	Fare Revenues	Uses of Capital Funds Annual Unlink	ed Trips	Annual Vehicle Revenue Miles	Annual Vehicle Revenue Hours
Demand Response	8	-	\$504,296	\$19,430	\$0	42,915	272,143	18,941
Total	8	-	\$504,296	\$19,430	\$0	42,915	272,143	18,941

#### **Performance Measures**

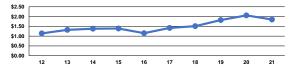
Mode Demand Response Total

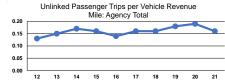
#### Service Efficiency

Operating Expenses per Vehicle Revenue Mile	Operating Expenses per Vehicle Revenue Hour	
\$1.85	\$26.62	
\$1.85	\$26.62	

	Service Effectiveness				
Mode	Operating Expenses per Unlinked Passenger Trip	Unlinked Trips per Vehicle Revenue Mile	Unlinked Trips per Vehicle Revenue Hour		
Demand Response	\$11.75	0.2	2.3		
Total	\$11.75	0.2	2.3		

#### Operating Expense per Vehicle Revenue Mile: Agency Total





### **Performance Measure Targets - 2022**

Performance Measure - Asset Type - Target % not in State of Good Repair

Equipment - Automobiles - 75%

Equipment - Trucks and other Rubber Tire Vehicles - 75%

Facility - Administrative / Maintenance Facilities - 25% Facility - Passenger / Parking Facilities - 25%

Rolling Stock - BU - Bus - 25%

Rolling Stock - CU - Cutaway - 25%

Rolling Stock - MV - Minivan - 25%

Rolling Stock - VN - Van - 25%