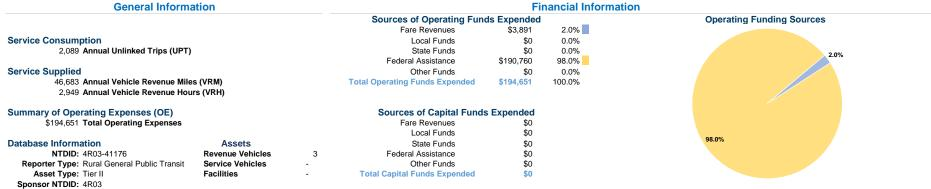
Crawford County Transit 2021 Annual Agency Profile

640 Ga Highway 128 P.O. Box 1059 Roberta, Ga 31078-4659



Modal Characteristics

Operation Characteristics

Vehicles Operated

at Maximum Service

	Directly	Purchased	Operating	Fare	Uses of Capital		Annual Vehicle	Annual Vehicle
Mode	Operated	Transportation	Expenses	Revenues	Funds Annual Unlin	iked Trips	Revenue Miles	Revenue Hours
Demand Response	3	-	\$194,651	\$3,891	\$0	2,089	46,683	2,949
Total	3	-	\$194,651	\$3,891	\$0	2,089	46,683	2,949

Performance Measures

Mode

Total

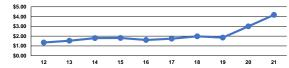
Demand Response

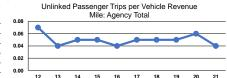
Service Efficiency

Operating Expenses per Vehicle Revenue Mile	Operating Expenses per Vehicle Revenue Hour		
\$4.17	\$66.01		
\$4.17	\$66.01		

Service Effectiveness Operating Expenses per Unlinked Unlinked Trips per Unlinked Trips per Passenger Trip Vehicle Revenue Mile Vehicle Revenue Hour Mode Demand Response \$93.18 0.0 0.7 Total \$93.18 0.0 0.7

Operating Expense per Vehicle Revenue Mile: Agency Total





Performance Measure Targets - 2022

Performance Measure - Asset Type - Target % not in State of Good Repair

Equipment - Automobiles - 55%

Equipment - Trucks and other Rubber Tire Vehicles - 50%

Facility - Administrative / Maintenance Facilities - 25%

Facility - Passenger / Parking Facilities - 10%

Rolling Stock - AO - Automobile - 0%

Rolling Stock - BU - Bus - 20% Rolling Stock - CU - Cutaway - 10%

Rolling Stock - VN - Van - 35%