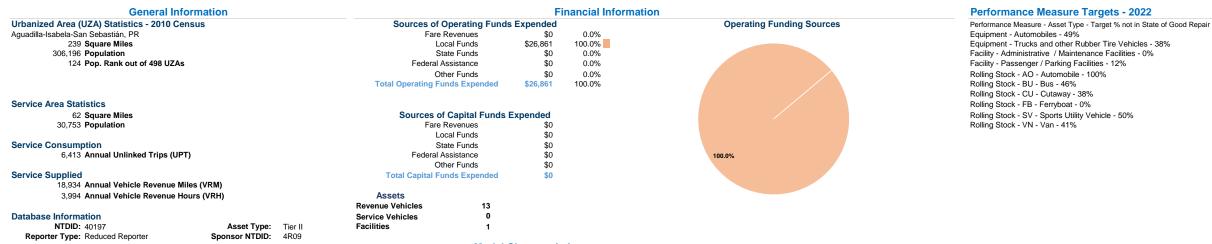
P.O. Box 395 Lares, Pr 00669



Modal Characteristics

Operation Characteristics

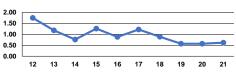
Vehicles Operated at Maximum Service

					Uses of				
	Directly	Purchased	Operating	Fare	Capital	Annual	Annual Vehicle	Annual Vehicle	Average Fleet Age
Mode	Operated	Transportation	Expenses	Revenues	Funds	Unlinked Trips	Revenue Miles	Revenue Hours	in Years ^a
Demand Response	2	-	\$17,392	\$0	\$0	581	9,465	2,688	9.0
Bus	5	-	\$9,469	\$0	\$0	5,832	9,469	1,306	9.8
Total	7	-	\$26,861	\$0	\$0	6,413	18,934	3,994	

Performance Measures

Mada	Operating Expenses per	Operating Expenses per			
Mode	Vehicle Revenue Mile	Vehicle Revenue Hour			
Demand Response	\$1.84	\$6.47			
Bus	\$1.00	\$7.25			
Total	\$1.42	\$6.73			





Service Efficiency

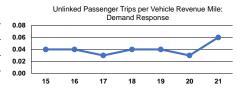


Mode

Bus

Total

Demand Response



0.1

0.6

0.3

Unlinked Trips per

0.2

4.5

1.6

Vehicle Revenue Hour

Service Effectiveness

Unlinked Trips per

Vehicle Revenue Mile

Operating Expenses per Unlinked

Passenger Trip

\$29.93

\$1.62

\$4.19

Performance Measure Targets - 2022

\$0.00

12

aDemand Response - Taxi (DR/TX) and non-dedicated fleets do not report fleet age data.