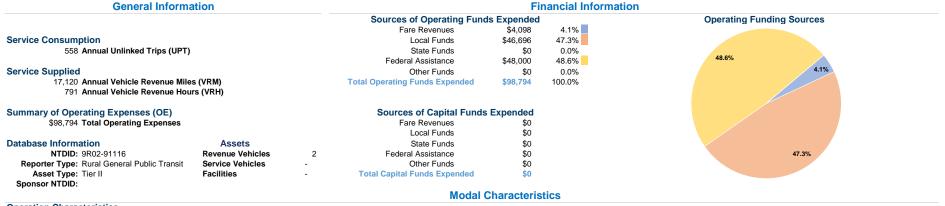
Alpine County Local Transportation Commission 2020 Annual Agency Profile

99 Water St Markleeville, Ca 96120-0000



Operation Characteristics

Vehicles Operated at Maximum Service

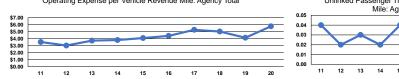
Directly Purchased Operating Fare **Uses of Capital Annual Vehicle Annual Vehicle** Mode Operated Transportation Expenses Revenues Funds Annual Unlinked Trips Revenue Miles Revenue Hours \$98,794 \$4,098 558 Demand Response \$0 17,120 \$98,794 \$4.098 \$0 558 17,120 Total

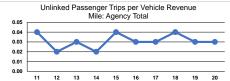
Performance Measures

Service Efficiency

	Service Effectiveness		
Mode	Operating Expenses per Unlinked Passenger Trip	Unlinked Trips per Vehicle Revenue Mile	Unlinked Trips per Vehicle Revenue Hour
Demand Response	\$177.05	0.0	0.7
Total	\$177.05	0.0	0.7







Performance Measure Targets - 2021

791

791

Performance Measure - Asset Type - Target % not in State of Good Repair Rolling Stock - CU - Cutaway - 0% Rolling Stock - MV - Minivan - 0%