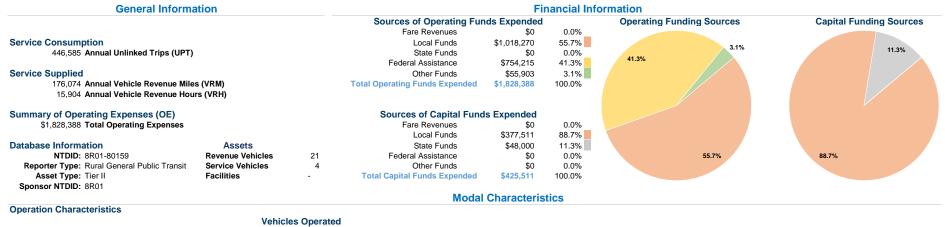
803 Butte Ave

Mountain Express 2020 Annual Agency Profile

Service Effectiveness

P.O. Box 3482 Crested Butte, Co 81224



at Maximum Service

	Directly	Purchased	Operating	Fare	Uses of Capital		Annual Vehicle	Annual Vehicle
Mode	Operated	Transportation	Expenses	Revenues	Funds	Annual Unlinked Trips	Revenue Miles	Revenue Hours
Bus	11	-	\$1,828,388	\$0	\$425,511	446,585	176,074	15,904
Total	11	-	\$1,828,388	\$0	\$425,511	446,585	176,074	15,904

Performance Measures

Mode

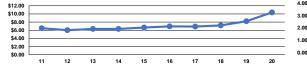
Total

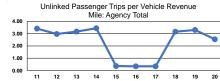
Bus

Service Efficiency

Operating Expenses Operating Expenses per Operating Expenses per per Unlinked Unlinked Trips per Unlinked Trips per Passenger Trip Vehicle Revenue Mile Vehicle Revenue Hour Vehicle Revenue Mile Vehicle Revenue Hour Mode \$10.38 \$114.96 Bus \$4.09 2.5 \$10.38 \$114.96 **Total** \$4.09 2.5







Performance Measure Targets - 2021

Performance Measure - Asset Type - Target % not in State of Good Repair

Equipment - Automobiles - 63%

Equipment - Trucks and other Rubber Tire Vehicles - 22%

Facility - Administrative / Maintenance Facilities - 8%

Facility - Passenger / Parking Facilities - 2%

Rolling Stock - AO - Automobile - 31%

Rolling Stock - BR - Over-the-road Bus - 21%

Rolling Stock - BU - Bus - 30%

Rolling Stock - CU - Cutaway - 26%

Rolling Stock - MV - Minivan - 29%

Rolling Stock - OR - Other - 23%

Rolling Stock - SB - School Bus - 100%

Rolling Stock - SV - Sports Utility Vehicle - 25%

Rolling Stock - TR - Aerial Tramway - 87%

Rolling Stock - VN - Van - 15%

28.1

28.1