http://www.co.cumberland.nc.us/departments/planning-group/planni

Cumberland County

2019 Annual Agency Profile

\$880,192

Transportation Coordinator: Ms. Ifetayo Farrakhan 910-678-7624

General Information

Urbanized Area (UZA) Statistics - 2010 Census

Fayetteville, NC

130 Gillespie Street

Fayetteville, NC 28301

198 Square Miles

310,282 Population

122 Pop. Rank out of 498 UZAs

Other UZAs Served

0 North Carolina Non-UZA

Service Area Statistics

658 Square Miles 329,403 Population

Service Consumption

32,036 Annual Unlinked Trips (UPT)

Service Supplied

312,075 Annual Vehicle Revenue Miles (VRM) 13,283 Annual Vehicle Revenue Hours (VRH)

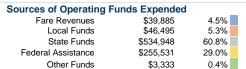
Database Information

NTDID: 40223

Reporter Type: Reduced Reporter

Financial Information

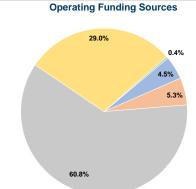
100.0%



Sources of Capital Funds Expended

Total Operating Funds Expended

Fare Revenues	\$0
Local Funds	\$0
State Funds	\$0
Federal Assistance	\$0
Other Funds	\$0
Total Capital Funds Expended	\$0



Modal Characteristics

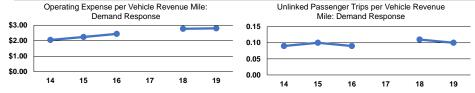
Operation Characteristics

Vehicles Operated at Maximum Service

					Uses of				
	Directly	Purchased	Operating	Fare	Capital	Annual	Annual Vehicle	Annual Vehicle	Average Fleet Age
Mode	Operated	Transportation	Expenses	Revenues	Funds	Unlinked Trips	Revenue Miles	Revenue Hours	in Years ^a
Demand Response	-	12	\$873,172	\$39,885	\$0	32,036	312,075	13,283	0.0
Total	-	12	\$873.172	\$39.885	\$0	32.036	312.075	13,283	

Performance Measures

	Service Eff	ficiency			Service Effectiveness		
				Operating Expenses			
	Operating Expenses per	Operating Expenses per		per Unlinked	Unlinked Trips per	Unlinked Trips per	
Mode	Vehicle Revenue Mile	Vehicle Revenue Hour	Mode	Passenger Trip	Vehicle Revenue Mile	Vehicle Revenue Hour	
Demand Response	\$2.80	\$65.74	Demand Response	\$27.26	0.1	2.4	
Total	\$2.80	\$65.74	Total	\$27.26	0.1	2.4	



Notes:

^aDemand Response - Taxi (DT) and non-dedicated fleets do not report fleet age data.