390156 172nd Ave SE

Auburn, WA 98092

Muckleshoot Indian Tribe

2019 Annual Agency Profile

Transportation Manager: Mr. Riley Patterson

Operating Funding Sources

#



Federally Recognized Tribal Statistical Areas

Seattle, WA

Service Consumption

30,182 Annual Unlinked Trips (UPT)

Service Supplied

191,010 Annual Vehicle Revenue Miles (VRM) 11,752 Annual Vehicle Revenue Hours (VRH)

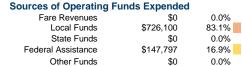
Database Information

NTDID: 00407

Reporter Type: Tribal Reporter

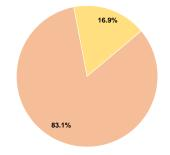
Financial Information

100.0%



Total Operating Funds Expended \$873,897

Sources of Capital Funds Expended



Modal Characteristics

Operation Characteristics

Vehicles Operated at Maximum Service

Mode	Directly Operated	Purchased Transportation	Operating Expenses	Fare Revenues	Capital Funds	Annual Unlinked Trips	Annual Vehicle Revenue Miles	Annual Vehicle Revenue Hours	Average Fleet Age in Years ^a
Demand Response	1	-	\$144,100	\$0	\$0	1,216	31,835	1,386	3.3
Bus	2	-	\$729,797	\$0	\$0	28,966	159,175	10,366	2.0
Total	3	-	\$873,897	\$0	\$0	30,182	191,010	11,752	


Performance Measures

Service Efficiency

Mode	Operating Expenses per Vehicle Revenue Mile	Operating Expenses per Vehicle Revenue Hour
Demand Response	\$4.53	\$103.97
Bus	\$4.58	\$70.40
Total	\$4.58	\$74.36

Service Effectiveness

	Service Effectiveness					
Mode	Operating Expenses per Unlinked Passenger Trip	Unlinked Trips per Vehicle Revenue Mile	Unlinked Trips per Vehicle Revenue Hour			
Demand Response	\$118.50	0.0	0.9			
Bus	\$25.19	0.2	2.8			
Total	\$28.95	0.2	2.6			



Notes:

^aDemand Response - Taxi (DT) and non-dedicated fleets do not report fleet age data.