Hopi Tribe dba Hopi Senom Transit

2018 Annual Agency Profile

P.O. Box 123 Kykotsmovi, AZ 86039



Hopi Reservation and Off-Reservation Trust Land, AZ

Service Consumption

23,463 Annual Unlinked Trips (UPT)

Service Supplied

263,021 Annual Vehicle Revenue Miles (VRM) 6,424 Annual Vehicle Revenue Hours (VRH)

Database Information

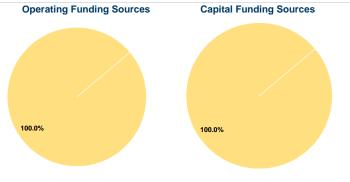
NTDID: 99382 Reporter Type: Tribal Reporter

Financial Information



Sources of Capital Funds Expended

Sources of Capital Fullus Expellued				
Fare Revenues	\$0	0.0%		
Local Funds	\$0	0.0%		
State Funds	\$0	0.0%		
Federal Assistance	\$43,044	100.0%		
Other Funds	\$0	0.0%		
Total Capital Funds Expended	\$43,044	100.0%		



Modal Characteristics

Operation Characteristics

Vehicles Operated at Maximum Service

					Uses of				
	Directly	Purchased	Operating	Fare	Capital	Annual	Annual Vehicle	Annual Vehicle	Average Fleet Age
Mode	Operated	Transportation	Expenses	Revenues	Funds	Unlinked Trips	Revenue Miles	Revenue Hours	in Years ^a
Bus	4	-	\$493,655	\$0	\$43,044	23,463	263,021	6,424	4.9
Total	4	_	\$493.655	\$0	\$43.044	23.463	263.021	6.424	

Performance Measures

Service Efficiency

Operating Expenses per Vehicle Revenue Mile	Operating Expenses per Vehicle Revenue Hour
\$1.88	\$76.85
\$1.88	\$76.85

Mode	
Bus	
Total	

	Service

\$21.04

\$21.04

Operating Expenses

per Unlinked

Passenger Trip

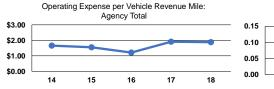
Unlinked Trips per

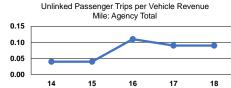
3.7

3.7

0.1

0.1





Notes:

Mode

Bus

Total

^aDemand Response - Taxi (DT) and non-dedicated fleets do not report fleet age data.