P.O. Box 10 Supai, AZ 86435



# Federally Recognized Tribal Statistical Areas

Havasupai Reservation, AZ

### **Service Consumption**

878 Annual Unlinked Trips (UPT)

### Service Supplied

41,074 Annual Vehicle Revenue Miles (VRM) 874 Annual Vehicle Revenue Hours (VRH)

#### **Database Information**

NTDID: 99298 Reporter Type: Tribal Reporter

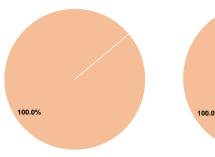
### **Financial Information**

Total

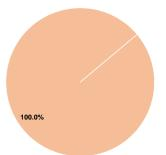




dices of Capital Fullus Expellueu							
Fare Revenues	\$0	0.0%					
Local Funds	\$32,954	100.0%					
State Funds	\$0	0.0%					
Federal Assistance	\$0	0.0%					
Other Funds	\$0	0.0%					
apital Funds Expended	\$32,954	100.0%					



**Operating Funding Sources** 



**Capital Funding Sources** 

## **Modal Characteristics**

### **Operation Characteristics**

## **Vehicles Operated** at Maximum Service

					Uses of				
	Directly	Purchased	Operating	Fare	Capital	Annual	Annual Vehicle	Annual Vehicle	Average Fleet Age
Mode	Operated	Transportation	Expenses	Revenues	Funds	Unlinked Trips	Revenue Miles	Revenue Hours	in Years <sup>a</sup>
Demand Response	2	-	\$32,209	\$0	\$32,954	878	41,074	874	4.3
Total	2	-	\$32,209	\$0	\$32,954	878	41,074	874	

#### **Performance Measures**

# Service Efficiency

**Total Ca** 

	Operating Expenses per Vehicle Revenue Mile	Operating Expenses per Vehicle Revenue Hour
Response	\$0.78 <b>\$0.78</b>	\$36.85 <b>\$36.85</b>



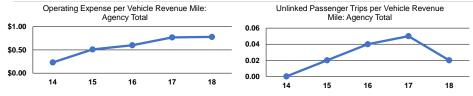
\$36.68

Service Effectiveness Unlinked Trips per Unlinked Trips per Vehicle Revenue Mile Vehicle Revenue Hour 0.0

0.0

1.0

1.0



Mode

**Total** 

Demand I

<sup>a</sup>Demand Response - Taxi (DT) and non-dedicated fleets do not report fleet age data.