Elko Band Council

2016 Annual Agency Profile

1745 Silver Eagle Drive Elko, NV 89801 CEO: Ms. Arvilla Johnny



Federally Recognized Tribal Statistical Areas

Elko Colony, NV

Service Consumption

2,880 Annual Unlinked Trips (UPT)

Service Supplied

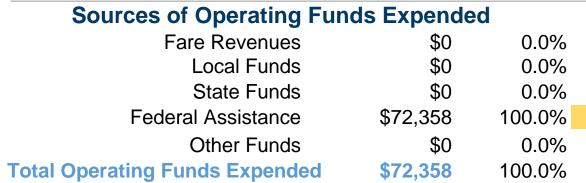
7,800 Annual Vehicle Revenue Miles (VRM) 598 Annual Vehicle Revenue Hours (VRH)

Database Information

NTDID: 99394

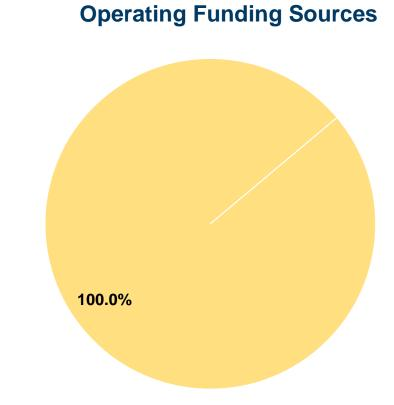
Reporter Type: Tribal Reporter

Financial Information



Sources of Capital Funds Expended

Fare Revenues \$0 \$0 Local Funds \$0 State Funds Federal Assistance \$0 \$0 Other Funds **Total Capital Funds Expended** \$0



Modal Characteristics

Operation Characteristics

Vehicles Operated at Maximum Service

	Uses of								
	Directly	Purchased	Operating	Fare	Capital	Annual	Annual Vehicle	Annual Vehicle	Average Fleet Age
Mode	Operated	Transportation	Expenses	Revenues	Funds	Unlinked Trips	Revenue Miles	Revenue Hours	in Years ^a
Demand Response	2	-	\$72,358	\$0	\$0	2,880	7,800	598	6.0
Total	2	-	\$72,358	\$0	\$0	2,880	7,800	598	

Performance Measures

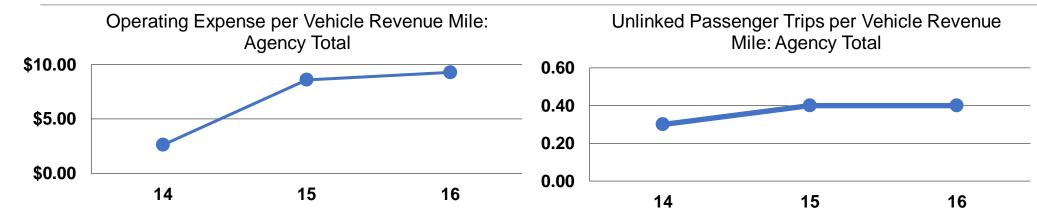
Demand Response

Service Efficiency

Operating Expenses per Operating Expenses per Vehicle Revenue Hour Vehicle Revenue Mile \$9.28 \$121.00 \$9.28 \$121.00

Service Effectiveness

	Operating Expenses per Unlinked	Unlinked Trips per	Unlinked Trips per Vehicle Revenue	
Mode	Passenger Trip	Vehicle Revenue Mile	Hour	
Demand Response	\$25.12	0.4	4.8	
Total	\$25.12	0.4	4.8	



Notes:

Mode

Total

^aDemand Response - Taxi (DT) and non-dedicated fleets do not report fleet age data.