Springfield, OH 45501-1265

## **Springfield City Area Transit**

2016 Annual Agency Profile

Accounting & Budget Manager: Mrs Tiffany Ross

### **General Information**

## **Urbanized Area (UZA) Statistics - 2010 Census**

Springfield, OH

100 Jefferson Street

49 **Square Miles** 85,256 **Population** 

337 Pop. Rank out of 498 UZAs

## **Financial Information**



**Sources of Capital Funds Expended** 

Fare Revenues

Federal Assistance

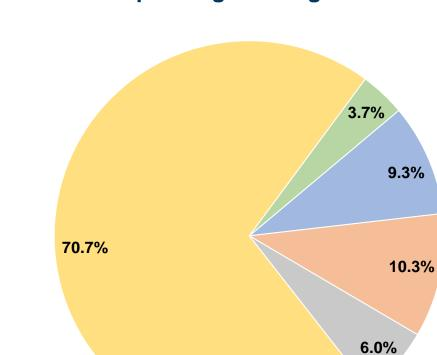
**Total Capital Funds Expended** 

Local Funds

State Funds

Other Funds





## **Service Area Statistics**

25 **Square Miles** 59,680 **Population** 

## **Service Consumption**

217,472 Annual Unlinked Trips (UPT)

## **Service Supplied**

258,978 Annual Vehicle Revenue Miles (VRM) 19,243 Annual Vehicle Revenue Hours (VRH)

#### **Database Information**

**NTDID:** 50020

Reporter Type: Reduced Reporter

## **Modal Characteristics**

\$0

\$0

\$0

\$0

\$0

**\$0** 

## **Operation Characteristics**

# Vehicles Operated at Maximum Service

	Uses of								
	Directly	Purchased	Operating	Fare	Capital	Annual	<b>Annual Vehicle</b>	<b>Annual Vehicle</b>	Average Fleet Age
Mode	Operated	Transportation	<b>Expenses</b>	Revenues	<b>Funds</b>	<b>Unlinked Trips</b>	<b>Revenue Miles</b>	<b>Revenue Hours</b>	in Years <sup>a</sup>
Demand Response	-	3	\$144,223	\$20,849	\$0	5,922	23,524	1,269	5.8
Bus	-	9	\$1,674,862	\$147,946	\$0	211,550	235,454	17,974	8.4
Total	-	12	\$1,819,085	\$168,795	<b>\$0</b>	217,472	258.978	19,243	

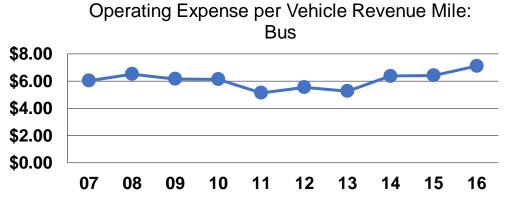
### **Performance Measures**

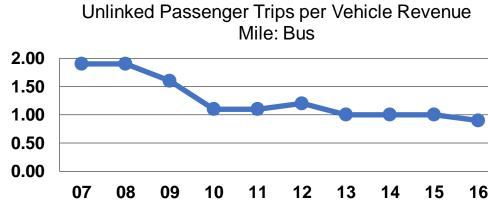
## **Service Efficiency**

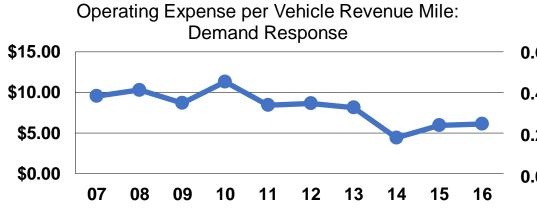
Mode	Operating Expenses per Vehicle Revenue Mile	Operating Expenses per Vehicle Revenue Hour
Demand Response	\$6.13	\$113.65
Bus	\$7.11	\$93.18
Total	\$7.02	\$94.53

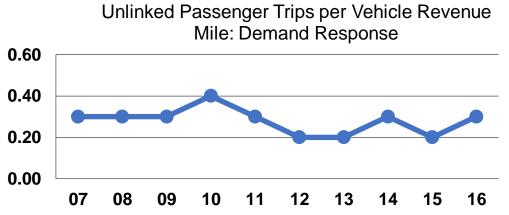
### **Service Effectiveness**

Mode	•	Unlinked Trips per Vehicle Revenue Mile	Unlinked Trips per Vehicle Revenue Hour
Demand Response	\$24.35	0.3	4.7
Bus	\$7.92	0.9	11.8
Total	\$8.36	0.8	11.3









#### Notes:

<sup>a</sup>Demand Response - Taxi (DT) and non-dedicated fleets do not report fleet age data.