Polk County Transportation Authority

2016 Annual Agency Profile

General Information

Service Consumption

40,622 Annual Unlinked Trips (UPT)

Service Supplied

370,608 Annual Vehicle Revenue Miles (VRM) 21,025 Annual Vehicle Revenue Hours (VRH)

Summary of Operating Expenses (OE)

\$630,931 Total Operating Expenses

Database Information

NTDID: 4R06-40934 **Reporter Type:** Rural General Public Transit

Sources of Operating Funds ExpendedFare Revenues\$21,089Local Funds\$163,033State Funds\$103,135Federal Assistance\$194,472Other Funds\$149,202Total Operating Funds Expended\$630,931

Sources of Capital Funds Expended

Fare Revenues	\$0
Local Funds	\$12,531
State Funds	\$7,519
Federal Assistance	\$80,195
Other Funds	\$0
Total Capital Funds Expended	\$100,245

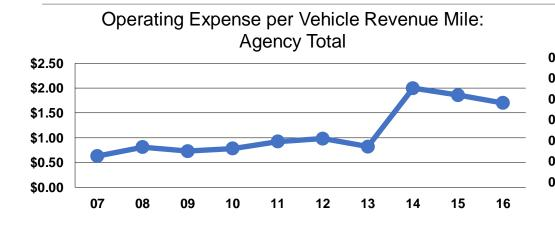
Modal Characteristics

Operation Characteristics								
	Vehicles Operated at Maximum Service							
	Directly	Purchased	Operating	Fare	Uses of Capital	Annual Unlinked	Annual Vehicle	Annual Vehicle
Mode	Operated	Transportation	Expenses	Revenues	Funds	Trips	Revenue Miles	Revenue Hours
Demand Response	11	-	\$588,117	\$20,929	\$100,245	40,329	351,948	19,428
Bus	2	-	\$42,814	\$160	\$0	293	18,660	1,597
Total	13	-	\$630,931	\$21,089	\$100,245	40,622	370,608	21,025

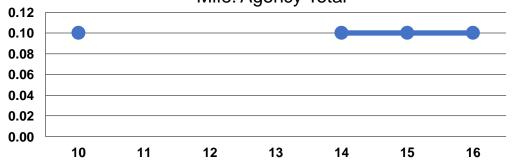
Performance Measures

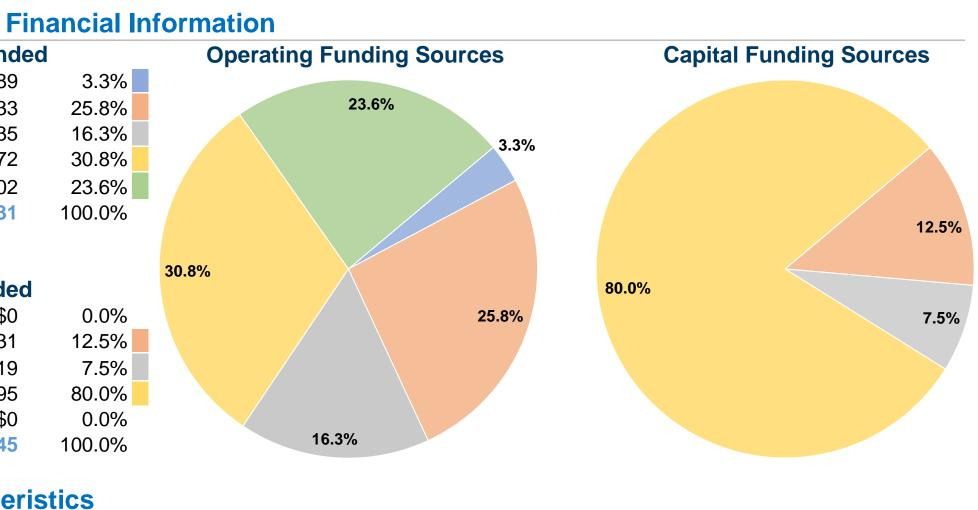
Service Efficiency

Mode	Operating Expenses per Vehicle Revenue Mile	Operating Expenses per Vehicle Revenue Hour
Demand Response	\$1.67	\$30.27
Bus	\$2.29	\$26.81
Total	\$1.70	\$30.01



Unlinked Passenger Trips per Vehicle Revenue Mile: Agency Total





	Service Effectiveness				
Mode	Operating Expenses per Unlinked Passenger Trip	Unlinked Trips per Vehicle Revenue Mile	Unlinked Trips per Vehicle Revenue Hour		
Demand Response	\$14.58	0.1	2.1		
Bus	\$146.12	0.0	0.2		
Total	\$15.53	0.1	1.9		