### **Municipality of Barceloneta**

**2016 Annual Agency Profile** 

P.O. Box 2049 Barceloneta, PR 00617-2049

Mayor: Ms. Wanda Soler Rosario

### **General Information**

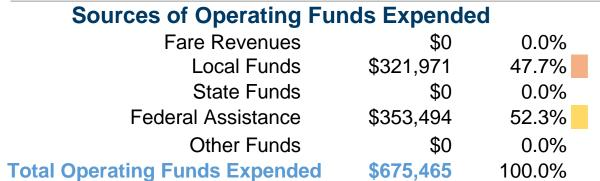
### **Urbanized Area (UZA) Statistics - 2010 Census**

Florida-Imbary-Barceloneta, PR 46 **Square Miles** 

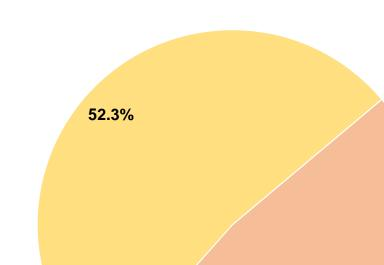
71,747 Population

387 Pop. Rank out of 498 UZAs

### **Financial Information**



# **Operating Funding Sources**



### **Service Area Statistics**

19 **Square Miles** 24,650 **Population** 

### **Service Consumption**

105,226 Annual Unlinked Trips (UPT)

### **Service Supplied**

156,122 Annual Vehicle Revenue Miles (VRM) 17,085 Annual Vehicle Revenue Hours (VRH)

### **Database Information**

**NTDID**: 40150

Reporter Type: Reduced Reporter

# Sources of Capital Funds Expended

Fare Revenues \$0
Local Funds \$0
State Funds \$0
Federal Assistance \$0
Other Funds \$0

Total Capital Funds Expended \$0

## **Modal Characteristics**

### **Operation Characteristics**

# Vehicles Operated at Maximum Service

	Uses of								
	Directly	Purchased	Operating	Fare	Capital	Annual	<b>Annual Vehicle</b>	<b>Annual Vehicle</b>	Average Fleet Age
Mode	Operated	Transportation	<b>Expenses</b>	Revenues	<b>Funds</b>	<b>Unlinked Trips</b>	<b>Revenue Miles</b>	<b>Revenue Hours</b>	in Years <sup>a</sup>
Demand Response	3	-	\$244,055	\$0	\$0	8,886	37,526	4,249	8.0
Bus	6	-	\$431,410	\$0	\$0	96,340	118,596	12,836	5.7
Total	9	_	\$675.465	\$0	\$0	105.226	156.122	17.085	

### **Performance Measures**

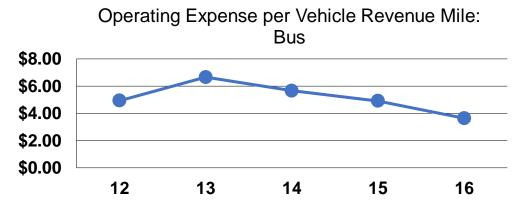
### **Service Efficiency**

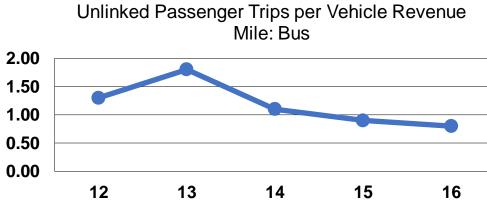
Mode	Operating Expenses per Vehicle Revenue Mile	Operating Expenses per Vehicle Revenue Hour
Demand Response	\$6.50	\$57.44
Bus	\$3.64	\$33.61
Total	\$4.33	\$39.54

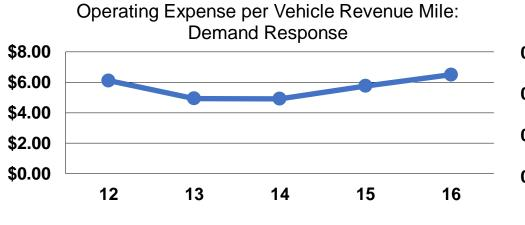
### **Service Effectiveness**

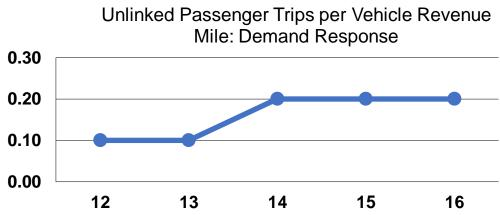
47.7%

	301 1100 E1100ti 1011000						
Mode	Operating Expenses per Unlinked Passenger Trip	Unlinked Trips per Vehicle Revenue Mile	Unlinked Trips per Vehicle Revenue Hour				
	•	vomoto revenue inne					
Demand Response	\$27.47	0.2	2.1				
Bus	\$4.48	0.8	7.5				
	· ·						
Total	\$6.42	0.7	6.2				









#### Notes:

<sup>a</sup>Demand Response - Taxi (DT) and non-dedicated fleets do not report fleet age data.