http://www.municipiocarolina.com/images/stories/pdfs/brochure_si

Municipality of Carolina 2016 Annual Agency Profile

P.O. BOX 8
Carolina, PR 00986-0008
Mayor: Mr. Jose Aponte-Dalmau

General Information

Urbanized Area (UZA) Statistics - 2010 Census

San Juan, PR

867 **Square Miles**

2,148,346 Population

21 Pop. Rank out of 498 UZAs

Financial Information



Sources of Capital Funds Expended

Fare Revenues

Federal Assistance

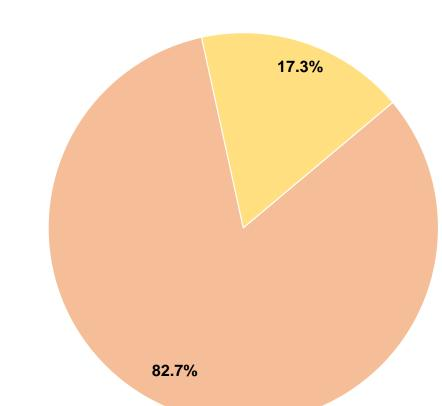
Total Capital Funds Expended

Local Funds

State Funds

Other Funds





Service Area Statistics

4 **Square Miles** 176,762 **Population**

Service Consumption

991,742 Annual Unlinked Trips (UPT)

Service Supplied

387,459 Annual Vehicle Revenue Miles (VRM) 48,645 Annual Vehicle Revenue Hours (VRH)

Database Information

NTDID: 40125

Reporter Type: Reduced Reporter

Modal Characteristics

\$0 \$0

\$0

\$0

\$0

\$0

Operation Characteristics

Vehicles Operated at Maximum Service

	Uses of								
	Directly	Purchased	Operating	Fare	Capital	Annual	Annual Vehicle	Annual Vehicle	Average Fleet Age
Mode	Operated	Transportation	Expenses	Revenues	Funds	Unlinked Trips	Revenue Miles	Revenue Hours	in Years ^a
Demand Response	2	-	\$131,843	\$0	\$0	3,394	25,295	3,085	6.0
Bus	24	-	\$2,221,641	\$0	\$0	988,348	362,164	45,560	8.0
Total	26	_	\$2,353,484	\$0	\$0	991.742	387.459	48.645	

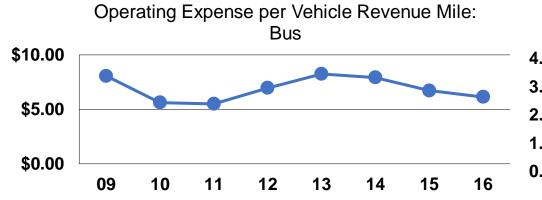
Performance Measures

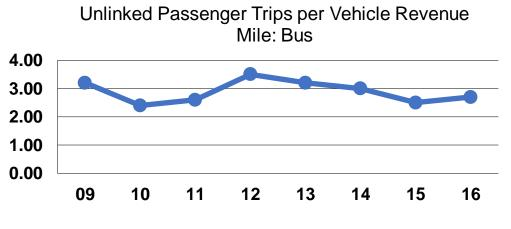
Service Efficiency

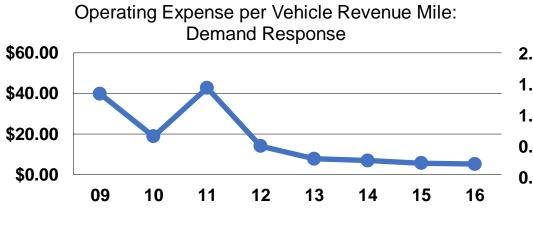
Mode	Operating Expenses per Vehicle Revenue Mile	Operating Expenses per Vehicle Revenue Hour
Demand Response	\$5.21	\$42.74
Bus	\$6.13	\$48.76
Total	\$6.07	\$48.38

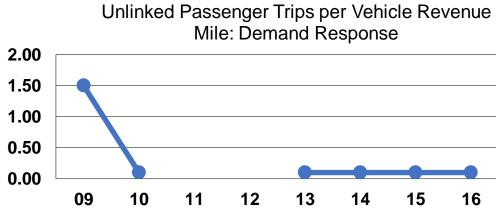
Service Effectiveness

Mode	•	Unlinked Trips per Vehicle Revenue Mile	Unlinked Trips per Vehicle Revenue Hour
Demand Response	\$38.85	0.1	1.1
Bus	\$2.25	2.7	21.7
Total	\$2.37	2.6	20.4









Notes:

^aDemand Response - Taxi (DT) and non-dedicated fleets do not report fleet age data.