## **Municipality of Caguas Mobility Office**

**2016 Annual Agency Profile** 

Apartado 907 Caguas PR

Caguas, PR 00726-0907

Mayor: Hon. William Miranda

### **General Information**

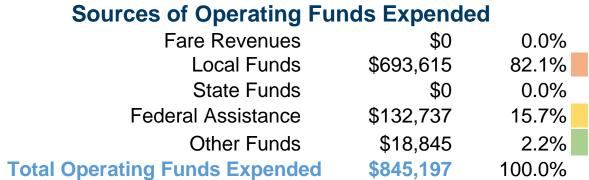
## **Urbanized Area (UZA) Statistics - 2010 Census**

San Juan, PR

867 **Square Miles** 2,148,346 **Population** 

21 Pop. Rank out of 498 UZAs

### **Financial Information**



# d Operating Funding Sources



#### **Service Area Statistics**

25 **Square Miles** 131,438 **Population** 

### **Service Consumption**

232,979 Annual Unlinked Trips (UPT)

### **Service Supplied**

191,698 Annual Vehicle Revenue Miles (VRM) 18,281 Annual Vehicle Revenue Hours (VRH)

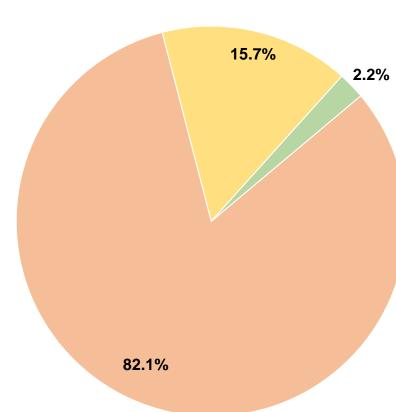
### **Database Information**

**NTDID:** 40115

Reporter Type: Reduced Reporter

# Sources of Capital Funds Expended Fare Revenues \$0

• • • • • • • • • • • • • • • • • • •	
Fare Revenues	\$0
Local Funds	\$0
State Funds	\$0
Federal Assistance	\$0
Other Funds	\$0
Total Capital Funds Expended	<b>\$0</b>



### **Modal Characteristics**

### **Operation Characteristics**

# **Vehicles Operated at Maximum Service**

	Uses of								
	Directly	Purchased	Operating	Fare	Capital	Annual	<b>Annual Vehicle</b>	<b>Annual Vehicle</b>	Average Fleet Age
Mode	Operated	<b>Transportation</b>	<b>Expenses</b>	Revenues	<b>Funds</b>	<b>Unlinked Trips</b>	<b>Revenue Miles</b>	<b>Revenue Hours</b>	in Years <sup>a</sup>
Demand Response	2	-	\$136,900	\$0	\$0	2,801	17,453	2,050	6.4
Bus	21	-	\$708,297	\$0	\$0	230,178	174,245	16,231	6.1
Total	23	-	\$845,197	<b>\$0</b>	<b>\$0</b>	232,979	191,698	18,281	

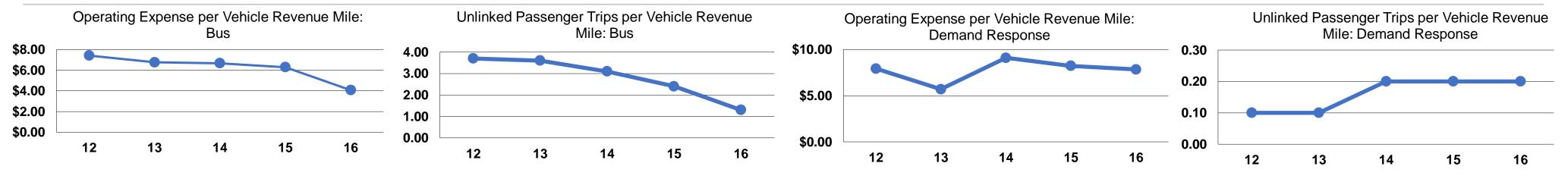
### **Performance Measures**

### **Service Efficiency**

Mode	Operating Expenses per Vehicle Revenue Mile	Operating Expenses per Vehicle Revenue Hour
Demand Response	\$7.84	\$66.78
Bus	\$4.06	\$43.64
Total	\$4.41	\$46.23

#### **Service Effectiveness**

COLVICE ELICOTIVOLICOS					
•	• •	Unlinked Trips per Vehicle Revenue			
Passenger Trip	venicie Revenue Mile	Hour			
\$48.88	0.2	1.4			
\$3.08	1.3	14.2			
\$3.63	1.2	12.7			
	per Unlinked Passenger Trip \$48.88 \$3.08	Operating Expenses per Unlinked Unlinked Trips per Passenger Trip Vehicle Revenue Mile \$48.88 0.2 \$3.08 1.3			



### Notes:

<sup>a</sup>Demand Response - Taxi (DT) and non-dedicated fleets do not report fleet age data.