DuBois, Falls Creek, Sandy TWP Joint Transit Auth DBA DuFAST

2016 Annual Agency Profile

Mass Transit Manager: Mr. Robert Sharp

General Information

Financial Information

Mode

Bus

Total

Service Consumption

60,836 Annual Unlinked Trips (UPT)

Service Supplied

127,063 Annual Vehicle Revenue Miles (VRM) 9,894 Annual Vehicle Revenue Hours (VRH)

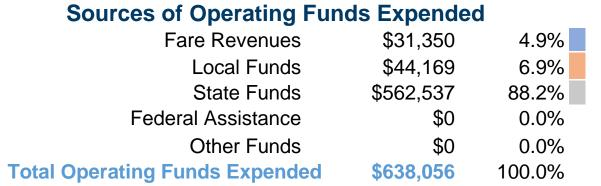
Summary of Operating Expenses (OE)

\$638,056 **Total Operating Expenses**

Database Information

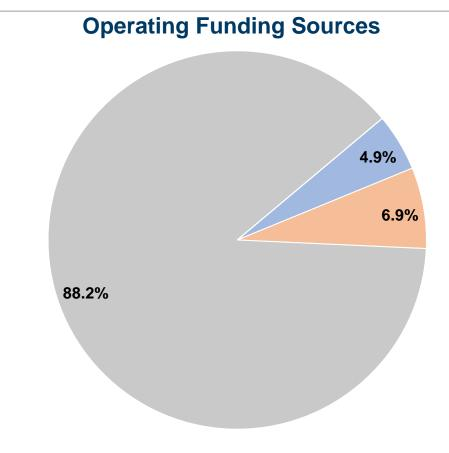
NTDID: 3R04-30197

Reporter Type: Rural General Public Transit



Sources of Capital Funds Expended

Fare Revenues \$0 Local Funds State Funds Federal Assistance \$0 \$0 Other Funds **Total Capital Funds Expended** \$0



Modal Characteristics

Operation Characteristics

Vehicles Operated at Maximum Service

	Directly	Purchased	Operating	Fare	Uses of Capital	Annual Unlinked	Annual Vehicle	Annual Vehicle
Mode	Operated	Transportation	Expenses	Revenues	Funds	Trips	Revenue Miles	Revenue Hours
Bus	4	-	\$638,056	\$31,350	\$0	60,836	127,063	9,894
Total	4	-	\$638.056	\$31.350	\$0	60.836	127.063	9.894

Performance Measures

Mode

Total

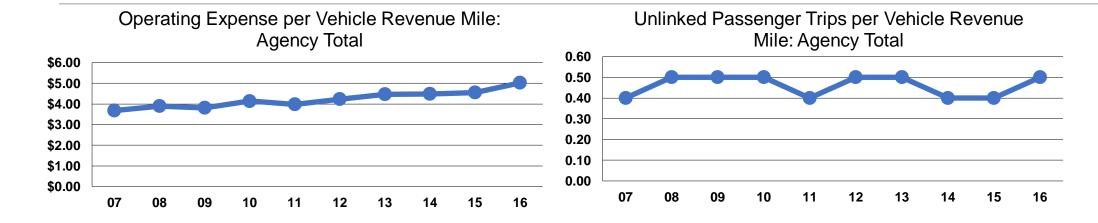
Bus

Service Efficiency

perating Expenses per Vehicle Revenue Mile	Operating Expenses per Vehicle Revenue Hour
\$5.02	\$64.49
\$5.02	\$64.49

Service Effectiveness

Operating Expenses per Unlinked	Unlinked Trips per Vehicle Revenue	Unlinked Trips per Vehicle Revenue	
Passenger Trip	Mile	Hour	
\$10.49	0.5	6.2	
\$10.49	0.5	6.1	



Operating