## http://www.transitorange.info/

Dept. of Planning 124 Main Street Goshen, NY 10924

# **Orange County 2016 Annual Agency Profile**

Transit Planner: Mr. Robert Parrington

## **General Information**

# **Urbanized Area (UZA) Statistics - 2010 Census**

Poughkeepsie-Newburgh, NY-NJ 327 **Square Miles** 

423,566 Population

89 Pop. Rank out of 498 UZAs

## **Other UZAs Served**

453 Middletown, NY, 0 New York Non-UZA

#### **Service Area Statistics**

47 **Square Miles** 91,614 Population

## **Service Consumption**

25,845 Annual Unlinked Trips (UPT)

## **Service Supplied**

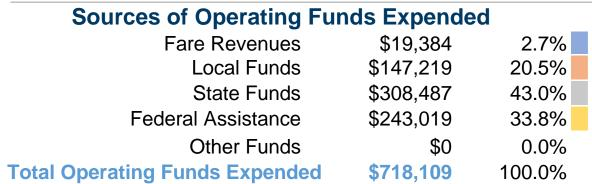
112,971 Annual Vehicle Revenue Miles (VRM) 11,259 Annual Vehicle Revenue Hours (VRH)

## **Database Information**

**NTDID:** 20216

Reporter Type: Reduced Reporter

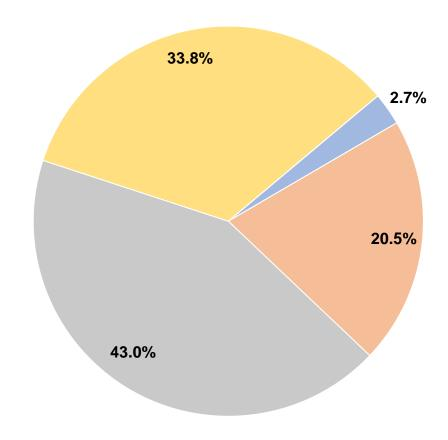
# **Financial Information**



## **Sources of Capital Funds Expended**

Fare Revenues	\$0
Local Funds	\$0
State Funds	\$0
Federal Assistance	\$0
Other Funds	\$0
Total Capital Funds Expended	<b>\$0</b>

# **Operating Funding Sources**



# **Modal Characteristics**

# **Operation Characteristics**

# **Vehicles Operated** at Maximum Service

		Uses of							
	Directly	Purchased	Operating	Fare	Capital	Annual	<b>Annual Vehicle</b>	<b>Annual Vehicle</b>	Average Fleet Age
Mode	Operated	<b>Transportation</b>	<b>Expenses</b>	Revenues	<b>Funds</b>	<b>Unlinked Trips</b>	<b>Revenue Miles</b>	<b>Revenue Hours</b>	in Years <sup>a</sup>
Demand Response	-	7	\$718,109	\$19,384	\$0	25,845	112,971	11,259	1.0
Total	-	7	\$718,109	\$19,384	<b>\$0</b>	25,845	112,971	11,259	

## **Performance Measures**

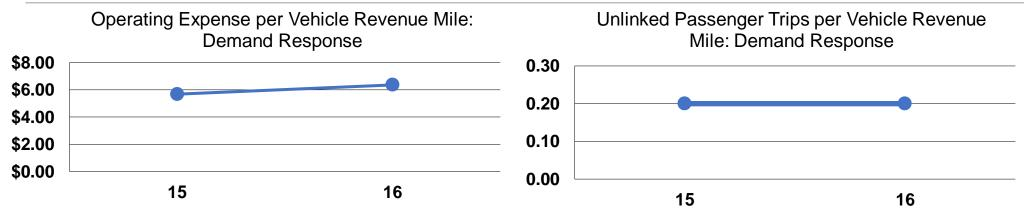
**Demand Response** 

## **Service Efficiency**

rating Expenses per	Operating Expenses per			
ehicle Revenue Mile	Vehicle Revenue Hour			
\$6.36	\$63.78			
\$6.36	\$63.78			

#### **Service Effectiveness**

Mode	•	Unlinked Trips per Vehicle Revenue Mile	Unlinked Trips per Vehicle Revenue Hour
Demand Response	\$27.79	0.2	2.3
Total	\$27.79	0.2	2.3



# Notes:

Mode

**Total** 

<sup>&</sup>lt;sup>a</sup>Demand Response - Taxi (DT) and non-dedicated fleets do not report fleet age data.

<sup>\*</sup>This agency has a purchased transportation relationship in which they buy service from Newburgh Beacon Bus Corporation (NTDID: 20148), and in which the data are captured in another report for mode MB/PT.