# **County of Burlington**

49 Rancocas Rd. Mt. Holly, NJ 08060-6000 **2016 Annual Agency Profile** 

#### **General Information**

#### **Urbanized Area (UZA) Statistics - 2010 Census**

Philadelphia, PA-NJ-DE-MD

1,981 **Square Miles** 

**5,441,567 Population** 

5 Pop. Rank out of 498 UZAs

#### **Other UZAs Served**

0 New Jersey Non-UZA

#### **Service Area Statistics**

833 **Square Miles** 449,772 Population

#### **Service Consumption**

75,927 Annual Unlinked Trips (UPT)

# **Service Supplied**

304,645 Annual Vehicle Revenue Miles (VRM) 16,336 Annual Vehicle Revenue Hours (VRH)

#### **Database Information**

**NTDID:** 20208

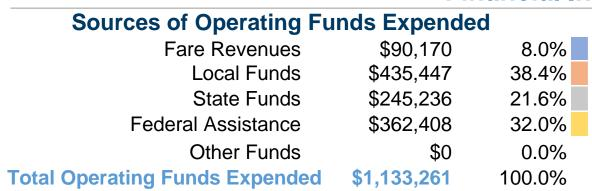
Reporter Type: Reduced Reporter

## **Financial Information**

Mode

**Total** 

Bus

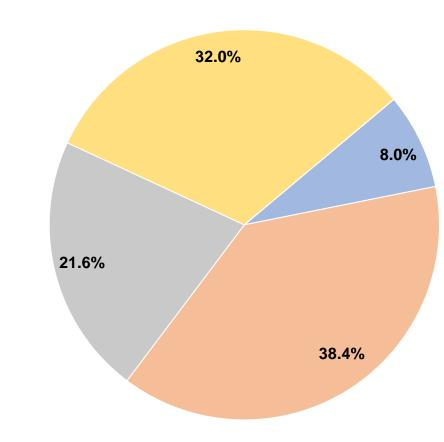


## **Sources of Capital Funds Expended**

•	
Fare Revenues	\$0
Local Funds	\$0
State Funds	\$0
Federal Assistance	\$0
Other Funds	\$0
<b>Total Capital Funds Expended</b>	<b>\$0</b>

# **Operating Funding Sources**

Chief, Capital Programming and Adm: Ms. Lori Thompson



# **Modal Characteristics**

## **Operation Characteristics**

# **Vehicles Operated** at Maximum Service

	Uses of								
	Directly	Purchased	Operating	Fare	Capital	Annual	<b>Annual Vehicle</b>	<b>Annual Vehicle</b>	Average Fleet Age
Mode	Operated	Transportation	<b>Expenses</b>	Revenues	<b>Funds</b>	<b>Unlinked Trips</b>	<b>Revenue Miles</b>	<b>Revenue Hours</b>	in Years <sup>a</sup>
Bus	-	16 <sup>1</sup>	\$1,133,261 <sup>1</sup>	\$90,170	\$0 <sup>1</sup>	75,927	304,645	16,336	5.4
Total	_	16	\$1,133,261	\$90.170	\$0	75.927	304.645	16.336	

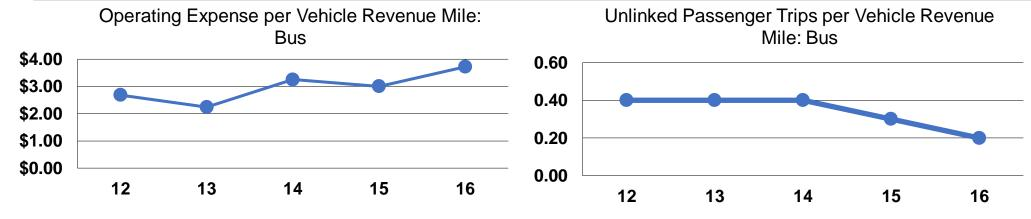
#### **Performance Measures**

#### **Service Efficiency**

Operating Expenses per Vehicle Revenue Mile	Operating Expenses per Vehicle Revenue Hour
\$3.72	\$69.37
\$3.72	\$69.37

#### **Service Effectiveness**

Operating Expenses		Unlinked Trips per
per Unlinked	Unlinked Trips per	Vehicle Revenue
Passenger Trip	Vehicle Revenue Mile	Hour
\$14.93	0.3	4.7
\$14.93	0.2	4.6



#### Notes:

Mode

**Total** 

Bus

<sup>a</sup>Demand Response - Taxi (DT) and non-dedicated fleets do not report fleet age data.

<sup>1</sup>Excludes data for purchased transportation filed separately.

<sup>\*</sup>This agency has a purchased transportation relationship in which they buy service from South Jersey Transportation Authority (NTDID: 20200), and in which the data are captured in another report for mode MB/PT.