West Deptford, NJ 08096

Gloucester County Division of Transportation Services

2016 Annual Agency Profile

Chief, Capital Programming and Adm: Ms. Lori Thompson



Urbanized Area (UZA) Statistics - 2010 Census

Philadelphia, PA-NJ-DE-MD

1,981 **Square Miles**

5,441,567 **Population**

5 Pop. Rank out of 498 UZAs

Other UZAs Served

0 New Jersey Non-UZA

Service Area Statistics

329 **Square Miles** 290,265 Population

Service Consumption

55,347 Annual Unlinked Trips (UPT)

Service Supplied

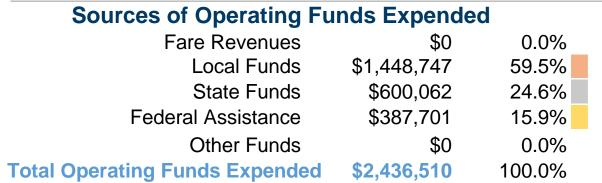
308,003 Annual Vehicle Revenue Miles (VRM) 17,422 Annual Vehicle Revenue Hours (VRH)

Database Information

NTDID: 20195

Reporter Type: Reduced Reporter

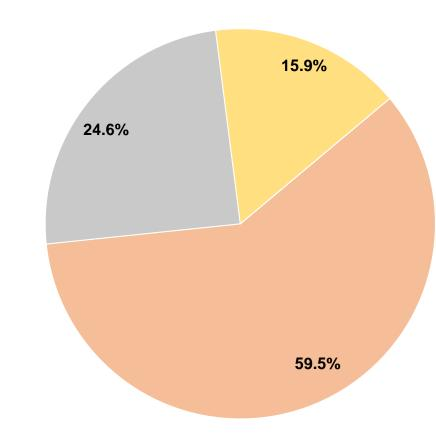
Financial Information



Sources of Capital Funds Expended

Fare Revenues \$0 Local Funds State Funds \$0 Federal Assistance \$0 \$0 Other Funds **Total Capital Funds Expended \$0**

Operating Funding Sources



Modal Characteristics

Operation Characteristics

Vehicles Operated at Maximum Service

	Uses of								
	Directly	Purchased	Operating	Fare	Capital	Annual	Annual Vehicle	Annual Vehicle	Average Fleet Age
Mode	Operated	Transportation	Expenses	Revenues	Funds	Unlinked Trips	Revenue Miles	Revenue Hours	in Years ^a
Demand Response	21	3	\$2,433,510	\$0	\$0	55,347	308,003	17,422	3.8
Total	21	3	\$2,433,510	\$0	\$0	55,347	308,003	17,422	

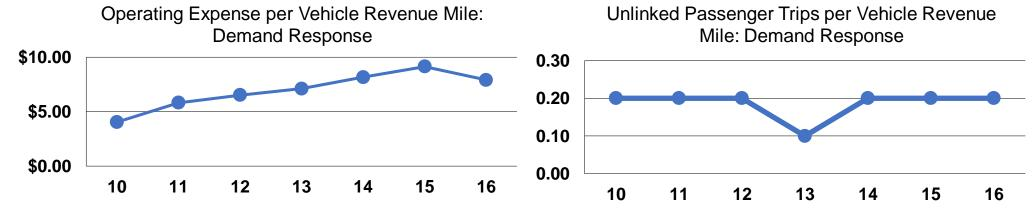
Performance Measures

Service Efficiency

Operating Expenses per Operating Expenses per Vehicle Revenue Mile Vehicle Revenue Hour Demand Response \$7.90 \$139.68 \$7.90 \$139.68

Service Effectiveness

	Operating Expenses		Unlinked Trips per	
	per Unlinked	Unlinked Trips per	Vehicle Revenue	
Mode	Passenger Trip	Vehicle Revenue Mile	Hour	
Demand Response	\$43.97	0.2	3.2	
Total	\$43.97	0.2	3.2	



Notes:

Mode

Total

^aDemand Response - Taxi (DT) and non-dedicated fleets do not report fleet age data.