# **Downeast Transportation, Inc.**

2016 Annual Agency Profile

# **General Information**

### **Service Consumption**

587,123 Annual Unlinked Trips (UPT)

### **Service Supplied**

626,340 Annual Vehicle Revenue Miles (VRM) 38,818 Annual Vehicle Revenue Hours (VRH)

# Summary of Operating Expenses (OE)

\$2,672,309 Total Operating Expenses

#### **Database Information**

**NTDID:** 1R03-10175 **Reporter Type:** Rural General Public Transit

# Sources of Operating Funds ExpendedFare Revenues\$168,300Local Funds\$1,517,486State Funds\$32,992Federal Assistance\$906,700Other Funds\$46,831Total Operating Funds Expended\$2,672,309

# **Sources of Capital Funds Expended**

Fare Revenues	\$0
Local Funds	\$0
State Funds	\$0
Federal Assistance	\$275,000
Other Funds	\$0
Total Capital Funds Expended	\$275,000

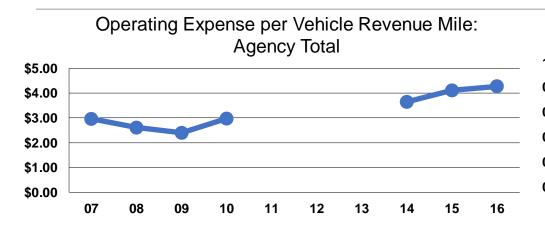
# **Modal Characteristics**

<b>Operation Characteristics</b>								
	Vehicles Operated at Maximum Service							
	Directly	Purchased	Operating	Fare	Uses of Capital	Annual Unlinked	Annual Vehicle	Annual Vehicle
Mode	Operated	Transportation	Expenses	Revenues	Funds	Trips	<b>Revenue Miles</b>	<b>Revenue Hours</b>
Commuter Bus	5	-	\$331,354	\$130,800	\$0	43,148	144,016	5,267
Bus	32	-	\$2,340,955	\$37,500	\$275,000	543,975	482,324	33,551
Total	37	-	\$2,672,309	\$168,300	\$275,000	587,123	626,340	38,818

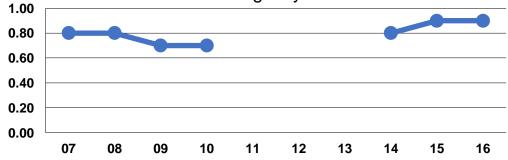
# **Performance Measures**

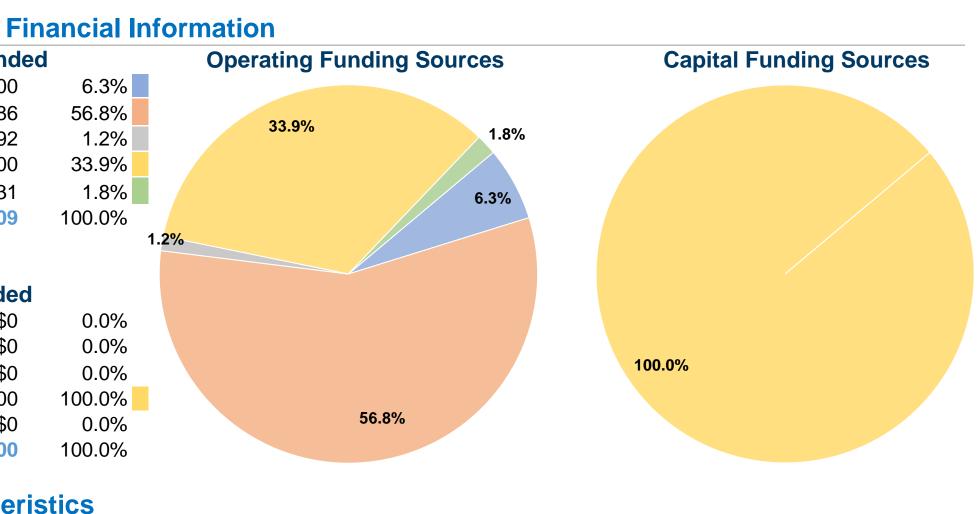
### **Service Efficiency**

Mode	Operating Expenses per Vehicle Revenue Mile	Operating Expenses per Vehicle Revenue Hour
Commuter Bus	\$2.30	\$62.91
Bus	\$4.85	\$69.77
Total	\$4.27	\$68.84



### Unlinked Passenger Trips per Vehicle Revenue Mile: Agency Total





	Service Effectiveness		
Mada	Operating Expenses per Unlinked	Unlinked Trips per Vehicle Revenue	Unlinked Trips per Vehicle Revenue
Mode	Passenger Trip	Mile	Hour
Commuter Bus	\$7.68	0.3	8.2
Bus	\$4.30	1.1	16.2
Total	\$4.55	0.9	15.1