General Information	General	Information
---------------------	---------	-------------

Service Consumption

39,059 Annual Unlinked Trips (UPT)

Service Supplied

63,088 Annual Vehicle Revenue Miles (VRM) 5,826 Annual Vehicle Revenue Hours (VRH)

Summary of Operating Expenses (OE)

\$588,733 Total Operating Expenses

Database Information

Operation Characteristics

NTDID: 0R02-00360 **Reporter Type:** Rural General Public Transit

Sources of Operating Funds Expended \$42,747 Fare Revenues \$116,000 Local Funds State Funds \$202,500 \$224,784 Federal Assistance Other Funds \$2,702 **Total Operating Funds Expended** \$588,733

Sources of Capital Funds Expended

Fare Revenues	\$0
Local Funds	\$0
State Funds	\$0
Federal Assistance	\$0
Other Funds	\$0
Total Capital Funds Expended	\$0

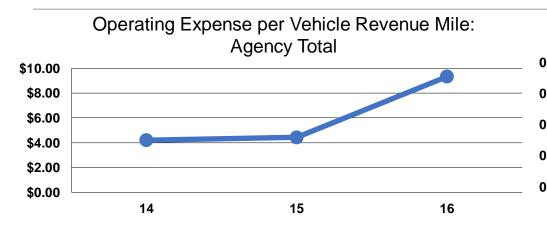
Modal Characteristics

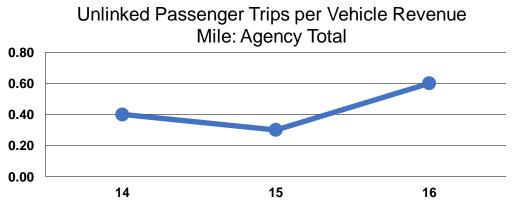
operation enaracteristic.	Vehicles	s Operated ium Service		
Mode	Directly Operated	Purchased Transportation	Operating Expenses	Fare Revenues
Demand Response	7	-	\$253,045	\$9,712
Bus	3	-	\$335,688	\$33,035
Total	10	-	\$588,733	\$42,747

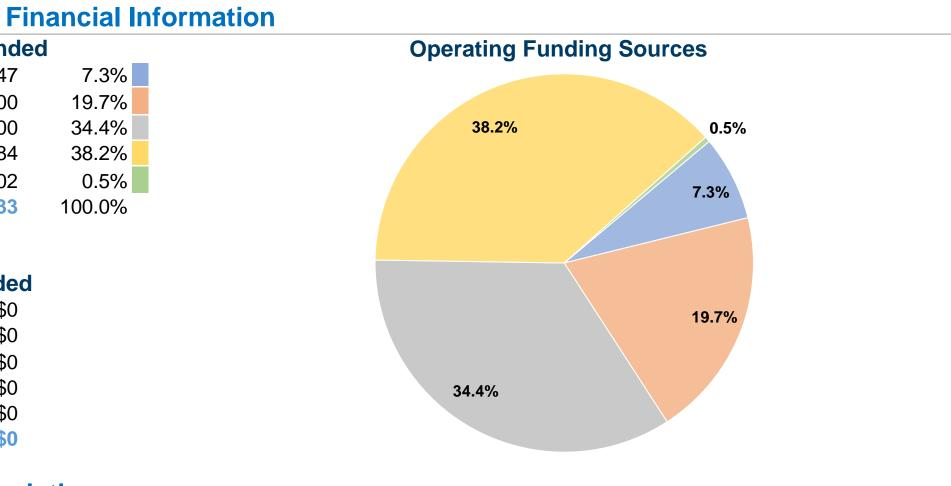
Performance Measures

Service Efficiency

Mode	Operating Expenses per Vehicle Revenue Mile	Operating Expenses per Vehicle Revenue Hour
Demand Response	\$13.62	\$91.48
Bus	\$7.54	\$109.70
Total	\$9.33	\$101.05







Uses of Capital Annual Unlinked Annual Vehicle **Annual Vehicle** Funds **Revenue Miles Revenue Hours** Trips \$0 8,013 18,573 2,766 \$0 44,515 3,060 31,046 **\$0** 5,826 39,059 63,088

Trips per Revenue Mile	Unlinked Trips per Vehicle Revenue Hour
	2.9
	10.2
0.6	6.7
	Revenue Mile 0.4 0.7