### **Hydaburg Cooperative Association**

2016 Annual Agency Profile

P.O. Box 349 Hydaburg, AK 99922

Roads Bookkeeper: Ms. Roxanne Peele

### **General Information**

### **Federally Recognized Tribal Statistical Areas**

Hydaburg ANVSA, AK

### **Service Consumption**

1,519 Annual Unlinked Trips (UPT)

### **Service Supplied**

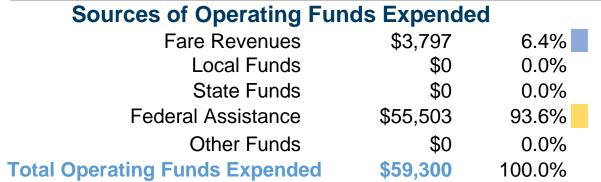
17,462 Annual Vehicle Revenue Miles (VRM)
1,167 Annual Vehicle Revenue Hours (VRH)

### **Database Information**

**NTDID**: 00279

Reporter Type: Tribal Reporter

### **Financial Information**

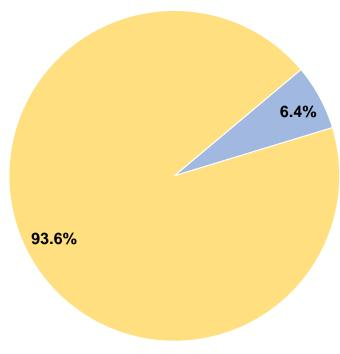


### **Sources of Capital Funds Expended**

Fare Revenues \$0
Local Funds \$0
State Funds \$0
Federal Assistance \$0
Other Funds \$0

Total Capital Funds Expended \$0

# Operating Funding Sources



### **Modal Characteristics**

### **Operation Characteristics**

## **Vehicles Operated at Maximum Service**

	Uses of Control of the Control of th								
	Directly	Purchased	Operating	Fare	Capital	Annual	<b>Annual Vehicle</b>	<b>Annual Vehicle</b>	Average Fleet Age
Mode	Operated	<b>Transportation</b>	<b>Expenses</b>	Revenues	<b>Funds</b>	<b>Unlinked Trips</b>	<b>Revenue Miles</b>	<b>Revenue Hours</b>	in Years <sup>a</sup>
Demand Response	2	-	\$59,300	\$3,797	\$0	1,519	17,462	1,167	7.5
Total	2	-	\$59,300	\$3,797	<b>\$0</b>	1,519	17,462	1,167	

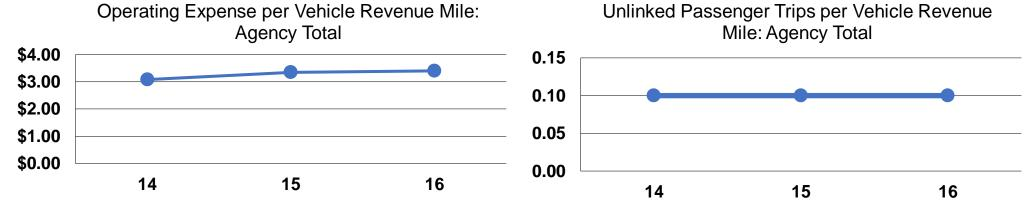
### **Performance Measures**

### **Service Efficiency**

	Operating Expenses per	Operating Expenses per	
Mode	Vehicle Revenue Mile	Vehicle Revenue Hour	
Demand Response	\$3.40	\$50.81	
Total	\$3.40	\$50.81	

### **Service Effectiveness**

	Operating Expenses per Unlinked	Unlinked Trips per	Unlinked Trips per Vehicle Revenue	
Mode	Passenger Trip	Vehicle Revenue Mile	Hour	
Demand Response	\$39.04	0.1	1.3	
Total	\$39.04	0.1	1.3	



#### Notes:

<sup>a</sup>Demand Response - Taxi (DT) and non-dedicated fleets do not report fleet age data.