Lapwai, ID 83540-0365

Nez Perce Tribe

2016 Annual Agency Profile

Transit Director: Ms. Wenona Holt

General Information

Federally Recognized Tribal Statistical Areas

Nez Perce Reservation, ID

Service Consumption

17,600 Annual Unlinked Trips (UPT)

Service Supplied

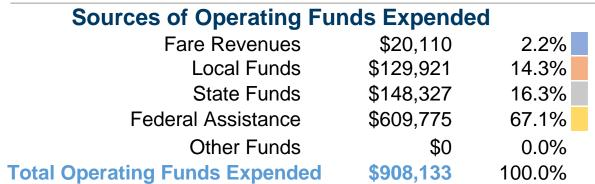
282,793 Annual Vehicle Revenue Miles (VRM) 8,325 Annual Vehicle Revenue Hours (VRH)

Database Information

NTDID: 00135

Reporter Type: Tribal Reporter

Financial Information

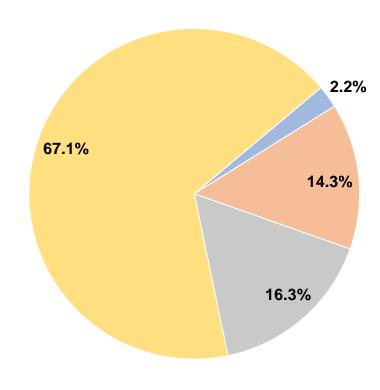


Sources of Capital Funds Expended

Fare Revenues \$0
Local Funds \$0
State Funds \$0
Federal Assistance \$0
Other Funds \$0

Total Capital Funds Expended \$0

Operating Funding Sources



Modal Characteristics

Operation Characteristics

Vehicles Operated at Maximum Service

		Uses of							
	Directly	Purchased	Operating	Fare	Capital	Annual	Annual Vehicle	Annual Vehicle	Average Fleet Age
Mode	Operated	Transportation	Expenses	Revenues	Funds	Unlinked Trips	Revenue Miles	Revenue Hours	in Years ^a
Demand Response	1	-	\$90,813	\$6,455	\$0	175	5,499	189	8.0
Bus	3	-	\$817,320	\$13,655	\$0	17,425	277,294	8,136	7.5
Total	4	_	\$908,133	\$20,110	\$0	17,600	282.793	8.325	

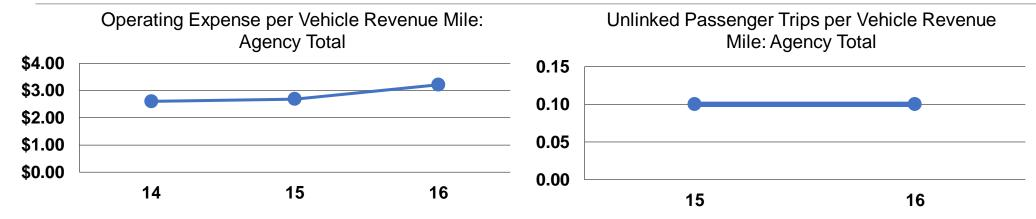
Performance Measures

Service Efficiency

Mode	Operating Expenses per Vehicle Revenue Mile	Operating Expenses per Vehicle Revenue Hour
Demand Response	\$16.51	\$480.49
Bus	\$2.95	\$100.46
Total	\$3.21	\$109.09

Service Effectiveness

Mada	•	Unlinked Trips per	Unlinked Trips per Vehicle Revenue				
Mode	Passenger imp	Vehicle Revenue Mile	Hour				
Demand Response	\$518.93	0.0	0.9				
Bus	\$46.91	0.1	2.1				
Total	\$51.60	0.1	2.1				



Notes:

^aDemand Response - Taxi (DT) and non-dedicated fleets do not report fleet age data.