Crawford County Transportation Authority

2015 Annual Agency Profile

4276 W. North Down River Rd Grayling, MI 49738

Administrator: Ms. Sharon Edgar

517-373-0470

General Information

Service Consumption

98,249 Annual Unlinked Trips (UPT)

Service Supplied

459,830 Annual Vehicle Revenue Miles (VRM) 25,096 Annual Vehicle Revenue Hours (VRH)

Summary of Operating Expenses (OE)

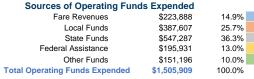
\$1,505,909 Total Operating Expenses

Database Information

NTDID: 5R03-50503

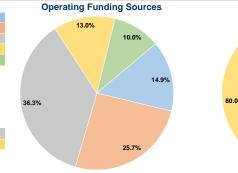
Reporter Type: Rural General Public Transit

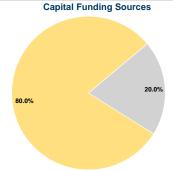
Financial Information





Courses of Capital Lands E	мронаоа	
Fare Revenues	\$0	0.0%
Local Funds	\$0	0.0%
State Funds	\$1,984	20.0%
Federal Assistance	\$7,937	80.0%
Other Funds	\$0	0.0%
Total Capital Funds Expended	\$9,921	100.0%





Modal Characteristics

Operation Characteristics

Vehicles Operated

at Maximum Service

Operating Expenses	Fare Revenues
\$1,505,909	\$223,888
\$1,505,909	\$223,888
	\$1,505,909

Uses of Capital			Annual Vehicle Revenue	Annual Vehicle Revenue
	Funds	Annual Unlinked Trips	Miles	Hours
	\$9,921	98,249	459,830	25,096
	\$9,921	98,249	459,830	25,096

Service Effectiveness

Performance Measures

Demand Response

Mode

Service Efficiency

	Operating Expenses per	Operating Expenses per	
Mode	Vehicle Revenue Mile	Vehicle Revenue Hour	
Demand Response	\$3.27	\$60.01	
Total	\$3,27	\$60.01	

Mode	Operating Expenses per Unlinked Passenger Trip	Unlinked Trips per Vehicle Revenue Mile	Unlinked Trips per Vehicle Revenue Hour
Demand Response	\$15.33	0.2	3.9
Total	¢15.22	0.2	2.0

