Clare County Transit Corporation

2015 Annual Agency Profile

1473 Transportation Drive Administrator: Ms. Sharon Edgar Harrison, MI 48625 517-373-0470



Service Consumption

112,384 Annual Unlinked Trips (UPT)

Service Supplied

605,941 Annual Vehicle Revenue Miles (VRM) 30,228 Annual Vehicle Revenue Hours (VRH)

Summary of Operating Expenses (OE)

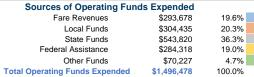
\$1,496,478 Total Operating Expenses

Database Information

NTDID: 5R03-50453

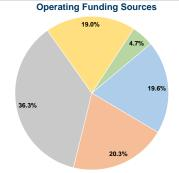
Reporter Type: Rural General Public Transit

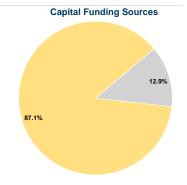
Financial Information





Fare Revenues	\$0	0.0%	
Local Funds	\$0	0.0%	
State Funds	\$10,236	12.9%	
Federal Assistance	\$69,072	87.1%	
Other Funds	\$0	0.0%	
al Capital Funds Expended	\$79.308	100.0%	





Modal Characteristics

Operation Characteristics

Vehicles Operated at Maximum Service

Purchased Transportation	Operating Expenses	Fare Revenues
<u>-</u>	\$1,496,478	\$293,678
-	\$1,496,478	\$293,678
	Transportation -	- \$1,496,478

Uses of Capital			Annual Vehicle Revenue	Annual Vehicle Revenue
	Funds	Annual Unlinked Trips	Miles	Hours
	\$79,308	112,384	605,941	30,228
	\$79,308	112,384	605,941	30,228

Service Effectiveness

Performance Measures

Demand Response

Mode

Service Efficiency

Mode	Operating Expenses per Vehicle Revenue Mile	Operating Expenses per Vehicle Revenue Hour	
Demand Response	\$2.47	\$49.51	
Total	\$2.47	\$49.51	

Mode	Operating Expenses per Unlinked Passenger Trip	Unlinked Trips per Vehicle Revenue Mile	Unlinked Trips per Vehicle Revenue Hour
Demand Response	\$13.32	0.2	3.7
Total	\$13.32	0.2	3.7

