# **Chatham Transit Network (Chatham County Network (CTN))**

**2014 Annual Agency Profile** 

148 East Street Pittsboro, NC 27312

Deputy Director: Ms. Tammy Montanez 919-707-4687

#### **General Information**

#### **Service Consumption**

68,879 Annual Unlinked Trips (UPT)

### **Service Supplied**

858,058 Annual Vehicle Revenue Miles (VRM) 36,998 Annual Vehicle Revenue Hours (VRH)

#### **Summary of Operating Expenses (OE)**

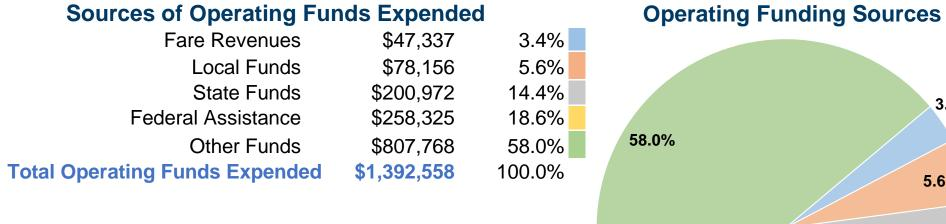
\$1,392,558 Total Operating Expenses

#### **Database Information**

NTDID: 4R06-41004

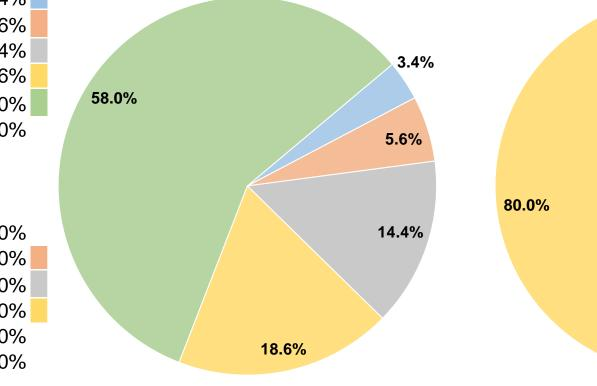
Reporter Type: Rural General Public Transit

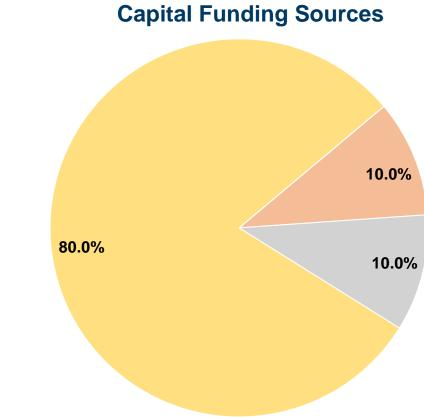
#### **Financial Information**



#### **Sources of Capital Funds Expended**

Fare Revenues	\$0	0.0%
Local Funds	\$14,435	10.0%
State Funds	\$14,432	10.0%
Federal Assistance	\$115,460	80.0%
Other Funds	\$0	0.0%
<b>Total Capital Funds Expended</b>	\$144,327	100.0%





#### **Modal Characteristics**

#### **Operation Characteristics**

# **Vehicles Operated at Maximum Service**

	Directly	Purchased	Operating	Fare	<b>Uses of Capital</b>	<b>Annual Unlinked</b>	<b>Annual Vehicle</b>	<b>Annual Vehicle</b>
Mode	Operated	<b>Transportation</b>	<b>Expenses</b>	Revenues	Funds	Trips	<b>Revenue Miles</b>	<b>Revenue Hours</b>
Demand Response	22	-	\$1,392,558	\$47,337	\$144,327	68,879	858,058	36,998
Total	<b>22</b>	-	\$1,392,558	\$47,337	\$144,327	68,879	858,058	36,998

#### **Performance Measures**

#### **Service Efficiency**

	Operating Expenses per	Operating Expenses pe	
Mode	Vehicle Revenue Mile	Vehicle Revenue Hou	
Demand Response	\$1.62	\$37.64	
Total	\$1.62	\$37.64	

## **Service Effectiveness**

	Operating Expenses per Unlinked	Unlinked Trips per Vehicle Revenue	Unlinked Trips per Vehicle Revenue		
Mode	Passenger Trip	Mile	Hour		
Demand Response	\$20.22	0.1	1.9		
Total	\$20.22	0.1	1.9		

