Florence, OR 97439

# **City of Florence (Rhody Express)**

**2014 Annual Agency Profile** 

Transportation Analyst: Ms. Francine Peterson 503-986-3376

**Unlinked Trips per** 

0.7

0.4

0.4

**Vehicle Revenue** 

Hour

11.3

5.0

**5.2** 

### **General Information**

#### **Financial Information**

## **Service Consumption**

11,145 Annual Unlinked Trips (UPT)

# **Service Supplied**

26,879 Annual Vehicle Revenue Miles (VRM) 2,150 Annual Vehicle Revenue Hours (VRH)

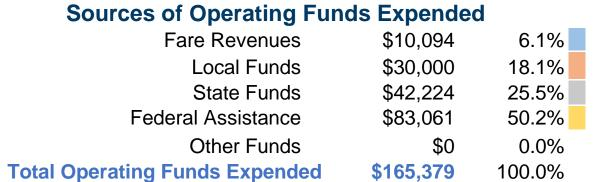
### **Summary of Operating Expenses (OE)**

\$165,379 **Total Operating Expenses** 

#### **Database Information**

**NTDID:** 0R02-00353

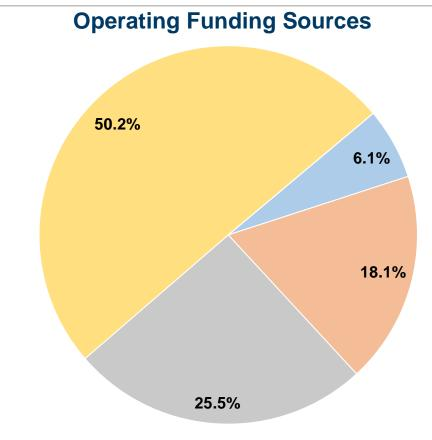
Reporter Type: Rural General Public Transit



### **Sources of Capital Funds Expended**

Fare Revenues \$0 Local Funds State Funds \$0 Federal Assistance \$0 \$0 Other Funds **Total Capital Funds Expended** \$0

\$76.92



\$14.84

# **Modal Characteristics**

#### **Operation Characteristics**

### **Vehicles Operated** at Maximum Service

Mode	Directly Operated	Purchased Transportation	Operating Expenses	Fare Revenues	Uses of Capital Funds	Annual Unlinked Trips	Annual Vehicle Revenue Miles	Annual Vehicle Revenue Hours
Demand Response	1	-	\$157,403	\$0	\$0	867	1,161	77
Bus	1	-	\$7,976	\$10,094	\$0	10,278	25,718	2,073
Total	2	-	\$165,379	\$10,094	<b>\$0</b>	11,145	26,879	2,150

#### **Performance Measures**

**Demand Response** 

Mode

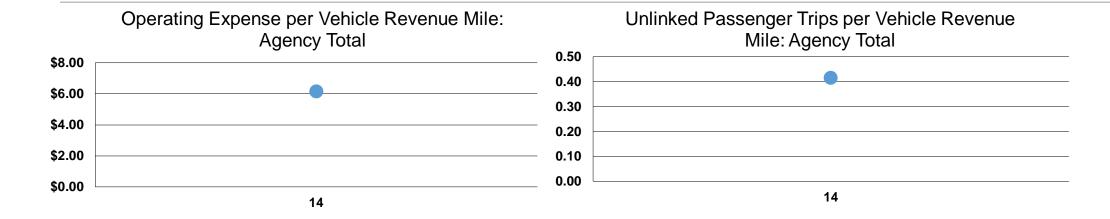
Bus

**Total** 

#### **Service Efficiency**

**Service Effectiveness Unlinked Trips per Operating Expenses Operating Expenses per Operating Expenses per** per Unlinked **Vehicle Revenue Vehicle Revenue Mile Passenger Trip Vehicle Revenue Hour** Mile Mode \$135.58 \$2,044.19 **Demand Response** \$181.55 \$0.31 \$3.85 \$0.78 Bus

**Total** 



\$6.15