815 New Bridge Street

Jacksonville, NC 28541

City of Jacksonville (Jacksonville Transit)

2014 Annual Agency Profile

Deputy City Manager: Mr. Ronald Massey 910 938 5200

General Information

Urbanized Area (UZA) Statistics - 2010 Census

Jacksonville, NC

71 Square Miles 105,419 Population

294 Pop. Rank out of 498 UZAs

Financial Information

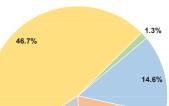


Fare Revenues \$137,689 14.6% Local Funds \$195,879 20.7% State Funds \$158,170 16.7% Federal Assistance \$441,049 46.7%

1.3% Other Funds \$12,137 100.0%

Total Operating Funds Expended \$944,924

Operating Funding Sources



Service Area Statistics

47 Square Miles

70,145 Population

Service Consumption

117,998 Annual Unlinked Trips (UPT)

Service Supplied

309,429 Annual Vehicle Revenue Miles (VRM)

18,338 Annual Vehicle Revenue Hours (VRH)

Sources of Capital Funds Expended Fare Revenues

Local Funds \$0 State Funds \$0 Federal Assistance \$0

Other Funds \$0 **Total Capital Funds Expended** \$0 20.7%

Database Information

NTDID: 40166

Reporter Type: Small Systems Reporter

Modal Characteristics

Operation Characteristics

Vehicles Operated at Maximum Service

	Uses of								
	Directly	Purchased	Operating	Fare	Capital	Annual	Annual Vehicle	Annual Vehicle	Average Fleet Age
Mode	Operated	Transportation	Expenses	Revenues	Funds	Unlinked Trips	Revenue Miles	Revenue Hours	in Years¹
Demand Response	-	2	\$69,740	\$13,732	\$0	4,795	31,095	2,021	
Bus	-	9	\$875,184	\$123,957	\$0	113,203	278,334	16,317	5.4
Total	_	11	\$944.924	\$137,689	\$0	117.998	309.429	18.338	

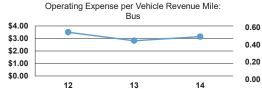
Performance Measures

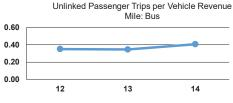
Service Efficiency

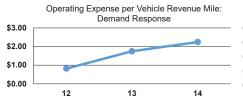
	Operating Expenses per	Operating Expenses per Vehicle Revenue Hour	
Mode	Vehicle Revenue Mile		
Demand Response	\$2.24	\$34.51	
Bus	\$3.14	\$53.64	
Total	\$3.05	\$51.53	

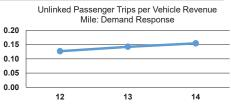
Service Effectiveness

	Operating Expenses		Unlinked Trips per
	per Unlinked	Unlinked Trips per	Vehicle Revenue
Mode	Passenger Trip	Vehicle Revenue Mile	Hour
Demand Response	\$14.54	0.2	2.4
Bus	\$7.73	0.4	6.9
Total	\$8.01	0.4	6.4









Notes:

¹Demand Response - Taxi (DT) and non-dedicated fleets do not report fleet age data.