



Transit Profiles: 2014 Report Year Summary

Office of Budget and Policy March 2016



Table of Contents

| Table of Contents | i |
|--|-----|
| Introduction | 1 |
| Profile Details | 1 |
| Sections | 5 |
| Additional National Transit Database Publications | 6 |
| Full Reporting Agencies for Report Year 2014 | 7 |
| Small Systems Reporting Agencies | 29 |
| Separate Service Reporting Agencies | 41 |
| Planning Reporting Agencies | 41 |
| Building Reporting Agencies | 41 |
| Rural General Public Transit Reporting Agencies | 43 |
| Rural Intercity Bus Reporting Agencies | 92 |
| Tribal Reporting Agencies | 96 |
| 2014 National Transit Profiles Summary | 102 |
| 2014 National Transit Profiles Full Reporting Agencies Summary | 105 |
| Transit Agencies Receiving FTA Approved Reporting Exemptions | 108 |
| Profile Data Flements Cross-Reference to the 2014 NTD Report | 109 |

Introduction

The *Transit Profiles: 2014 Report Year Summary* is one of five profiles provided in the National Transit Database (NTD) Annual Report. This volume consists of aggregate profiles for (i) all transit agencies and (ii) full reporting agencies filing an NTD Annual Report for 2014. Profiles contain general, financial, and modal data, as well as performance and trend indicators.

For the 2014 report year, 2,274 transit agencies submitted reports:

- 532 agencies submitted full reports,
- 286 agencies submitted Small Systems reports,
- 5 agencies submitted Separate Service reports,
- 7 agencies submitted Planning reports,
- 17 agencies submitted Building reports,
- 1,204 agencies submitted Rural General Public Transit reports,
- 85 agencies submitted Intercity Bus reports,
- 129 agencies submitted Tribal reports, and
- 9 agencies received Reporting Waivers.

2,180 agencies, comprising Full, Small System, Separate Service, Planning, Building, Rural General Public Transit, Tribal, and Tribal Subsidy Reporters, are included in the 2014 NTD Transit Profiles. NTD does not produce profiles for Intercity Bus reporters and agencies receiving Reporting Waivers.

Profile Details

Veteran users of these profiles may notice that they look different from the profiles from last year and before. This is because NTD rolled out a new online reporting system in 2014. For the most part, the data collected in the new system are the same as in the old one, and the profiles contain all the same information as in previous years. However, there have been a few reporting changes that affected the profiles:

 All NTD IDs have changed from 4 to 5 digits. This was effected by inserting a zero in the second place. For example, ID 1234 would become ID 10234. NTD ceased to collect vehicles operated during peak vs. off-peak periods. As a result, peak-to-base ratio can no longer be computed.

In addition, NTD now publishes profiles for Rural, Tribal, Planning, Building, and Separate Service reporters. These reporters never had profiles in the past.

There have also been a substantial number of reporting changes that do not affect the profiles:

- Form B-30: added field Other Reconciling Item Expenses Incurred by the Buyer
- Form A-30: added dual fuel types
- Form A-30: added option to Retire fleets
- Form S-10: removed Total actual passenger car revenue miles: data by weekday time period
- Form S-10: removed Unlinked passenger trips: data by weekday time period
- Form S-10 (non-rail): removed Vehicles in operation: data by weekday time period
- Form RR-20: added Passenger Fares: Funds Expended on Capital
- Form RR-20: added Contract Revenues
- Form A-30: added fuel types Used/Recycled Cooking Oil and Hydrogen Cell
- Form A-30: removed fuel types Methanol and Grain Additive
- Form A-30 (urban): added vehicle types Cutaway, Minivan, SUV
- Form P-20: added Mode Commitment Date
- Form P-20: added Mode Start Date
- Form P-20: added Mode End Date
- Forms P-20 and B-10: added Seasonal Service
- Form P-40: added Shoulder Lane
- Form P-40: added Statutory BRT
- Enabled Reduced Reporters and Tribes to report a B-30 Contractual Relationship form

Rural General Public Transit:

- o Form P-10: Added DUNS number
- Form B-10: added Fiscal Year Start Date
- Form A-10: added forms divided by mode/type of service
- Form A-30: added forms divided by mode/type of service
- Form A-30: added Active Vehicles
- Form A-30: added Emergency Contingency Vehicles
- Form A-30: added Used for Another Mode/TOS
- Form RR-20: added Vehicles Operated in Maximum Service
- o Form RR-20: added Other Directly Generated Funds
- Form RR-20: added Donations
- Form RR-20: added Capital Assistance Spent on Operations
- Form RR-20: added Operating Expenses by mode/type of service
- Form RR-20: added Fares by mode/type of service
- Form B-10: removed Counties
- Form B-10: removed Service Area Type
- Form B-10: removed Sub-recipient Contact Person
- Form B-10: removed Fixed vs. Deviated-Fixed Route
- Form A-30: removed Manufacture Year and Vehicle Length for PT fleets
- o Form B-10: brought Organization Type selections in line with urban reporters
- o Form A-10: brought Ownership Type selections in line with urban reporters
- Form A-30: brought Ownership Type and Funding Type selections in line with urban reporters

• Tribes:

- Form P-10: added DUNS number
- Form B-10: added Service Area Square Miles (optional)

- Form B-10: added Service Area Population (optional)
- Form B-10: added Secondary UZA/non-UZA
- Form B-10: added Modes Filing Separately
- Form B-10: added Tribal Lands
- Form A-10: added Passenger Station section
- Form A-10: added forms divided by mode/type of service
- Form A-30: added forms divided by mode/type of service
- Form A-30: added Dedicated Fleet
- o Form A-30: added Active Vehicles
- Form A-30: added Emergency Contingency Vehicles
- Form A-30: added Used for Another Mode/TOS
- Form RR-20: added Vehicles Operated in Maximum Service
- Form RR-20: added Other Directly Generated Funds
- Form RR-20: added Donations
- o Form RR-20: added Capital Assistance Spent on Operations
- o Form RR-20: added Operating Expenses by mode/type of service
- Form RR-20: added Fares by mode/type of service
- Form FFA-10: added allocation between UZAs/non-UZAs
- o Form D-10: added CEO Certification, UPT collection method
- Form B-10: removed Counties
- Form B-10: removed Service Area Type
- Form B-10: removed Fixed vs. Deviated-Fixed Route
- Form A-10: brought Ownership Type selections in line with urban reporters
- Form A-30: brought Ownership Type and Funding Type selections in line with urban reporters

General information includes urbanized area (UZA) statistics, service area statistics, service consumption (system wide), service supplied (system wide) and database information.

Financial information includes sources of operating funds expended, summary of operating expenses (OE), and sources of capital funds expended. Two pie charts graphically depict sources of operating funds expended and capital funds expended. The remainder of the profile presents information separated by mode.

Please note:

- Operating expenses (OE), fare revenues, vehicles operated in maximum service, and services supplied and consumed by mode do not include purchased transportation (PT) data reported by the other party.
- Fixed Guideway directional route miles (FG DRM) include the total DRM at the agency's fiscal year end (FYE). FG segments used by more than one agency are included for each agency reporting the segments.
- Performance measures are derived from individual mode characteristics and represent cost efficiency, cost effectiveness, and service effectiveness. Graphs highlight selected performance measures over the prior ten years for the two modes with the highest ridership.

Anomalies may exist in these graphs as the result of a report not received, a waiver granted, data deleted after validation, or data deemed questionable in a particular year.

Sections

- Full Reporting Agencies for Report Year 2014 This section lists all transit agencies completing a full NTD report in the 2014 database.
- 2014 National Transit Profiles Full Reporting Agencies This section provides individual summaries of full reporter data collected during the 2014 Report Year.
- Transit Agencies Receiving FTA Approved Reporting Exemptions This section identifies agencies receiving FTA approved reporting exemptions (waivers) in the 2014 report year.
- Profile Data Elements Cross-Reference This section provides a cross-reference identifying where each data item in the profiles can be located in an agency's National Transit Database report, as well as the formulas used in calculating these items.

Additional National Transit Database Publications

- Historical Data Files
- Annual Data Tables
- Annual Databases
- Annual National Transit Summaries and Trends (NTST)

Full Reporting Agencies for Report Year 2014

00001 King County Department of Transportation - Metro Transit Division (King County Metro)

00002 Spokane Transit Authority (STA)

00003 Pierce County Transportation Benefit Area Authority

40036 City of Tallahassee

40110 Charleston Area Regional Transportation Authority

50155 Metro Mobility

00005 Everett Transit

00006 Yakima Transit

00007 Lane Transit District (LTD)

00008 Tri-County Metropolitan Transportation District of Oregon (TriMet)

00011 Valley Regional Transit (VRT)

00012 Municipality of Anchorage - Public Transportation Department (People Mover)

00016 RiverCities Transit (RCT)

00018 Ben Franklin Transit (BFT)

00019 Intercity Transit (I.T.)

00020 Kitsap Transit

00021 Whatcom Transportation Authority (WTA)

00023 City of Seattle - Seattle Center Monorail Transit (SMS)

00024 Clark County Public Transportation Benefit Area Authority (C-Tran)

00025 Salem Area Mass Transit District (Cherriots)

00028 Pierce County Ferry Operations (Pierce County Ferry)

00029 Snohomish County Public Transportation Benefit Area Corporation (Community Transit)

00034 Rogue Valley Transportation District (RVTD)00035 Washington State Ferries (WSF)

00040 Central Puget Sound Regional Transit Authority

00041 Alaska Railroad Corporation (ARRC)

00043 Link Transit

00044 Skagit Transit

00047 City of Corvallis (CTS)

00049 vRide, Inc. - Anchorage

00054 King County Ferry District (KCFD)

00057 Central Oregon Intergovernmental Council (Cascades East Transit)

00058 City of Portland (PBOT)

10001 Rhode Island Public Transit Authority (RIPTA)

10003 Massachusetts Bay Transportation Authority (MBTA)

10004 Brockton Area Transit Authority (BAT)

10005 Lowell Regional Transit Authority (LRTA)

10006 Southeastern Regional Transit Authority (SRTA)

10007 Berkshire Regional Transit Authority (BRTA)

10008 Pioneer Valley Transit Authority (PVTA)

10013 Merrimack Valley Regional Transit Authority (MVRTA)

10014 Worcester Regional Transit Authority (WRTA)

10016 Greater Portland Transit District (METRO)

10017 Greater Hartford Transit District (GHTD)

10040 Southeast Area Transit (SEAT)

10042 Valley Transit District (VTD)

- 10045 Connecticut Department of Transportation CTTransit New Britain -Dattco. (CDOT CTTransit DATTCO)
- 10048 Connecticut Department of Transportation CTTRANSIT Hartford Division (CTTransit)
- 10049 The Greater New Haven Transit District (GNHTD)
- 10050 Greater Bridgeport Transit Authority (GBT)
- 10051 Housatonic Area Regional Transit (HARTransit)
- 10053 Cape Ann Transportation Authority (CATA)
- 10055 Connecticut Department of Transportation CTTRANSIT New Haven Division (CTTRANSIT)
- 10056 Connecticut Department of Transportation CTTRANSIT Stamford Division (CTTransit)
- 10057 Norwalk Transit District
- 10061 Montachusett Regional Transit Authority (MART)
- 10063 Middletown Transit District (MTD)
- 10064 Greater Attleboro-Taunton Regional Transit Authority (GATRA)
- 10066 Chittenden County Transportation Authority (CCTA)
- 10087 Nashua Transit System (NTS)
- 10088 Casco Bay Island Transit District (CBITD)
- 10102 Connecticut Department of Transportation (CDOT)
- 10105 Cape Cod Regional Transit Authority (CCRTA)
- 10107 Milford Transit District (MTD)
- 10108 Greater Hartford Ridesharing Corporation The Rideshare Company (GHRC)
- 10115 Northern New England Passenger Rail Authority (NNEPRA)
- 10117 Plymouth & Brockton Street Railway Company (pbsr)
- 10118 MetroWest Regional Transit Authority (MWRTA)

10119 University Of New Hampshire - University Transportation Services (UNH UTS)

10126 Worcester Regional Transit Authority COA (WRTA COA)

10128 Connecticut Department of Transportation- CTTransit Waterbury- NET

10130 Connecticut Department of Transportation -CTTRANSIT New Britain

11154 Flight Line, Inc.

20002 Capital District Transportation Authority (CDTA)

20003 Broome County Department of Public Transportation (Broome County)

20004 Niagara Frontier Transportation Authority (NFT Metro)

20006 City of Long Beach (Long Beach Bus)

20008 MTA New York City Transit (NYCT)

20010 Dutchess County Division of Mass Transportation (Loop Bus)

20018 CNY Centro, Inc. (CNY Centro)

20071 Huntington Area Rapid Transit (HART)

20072 Suffolk County Department of Public Works - Transportation Division

20075 Port Authority Transit Corporation (PATCO)

20076 Westchester County Bee-Line System (The Bee-Line System)

20078 Metro-North Commuter Railroad Company, dba: MTA Metro-North Railroad (MTA-MNCR)

20080 New Jersey Transit Corporation (NJ TRANSIT)

20082 New York City Department of Transportation (NYCDOT)

20084 Transport of Rockland (TOR)

20096 Putnam County Transit (PART)

20098 Port Authority Trans-Hudson Corporation (PATH)

20099 Staten Island Rapid Transit Operating Authority, dba: MTA Staten Island Railway (SIRTOA)

20100 MTA Long Island Rail Road (MTA LIRR)

- 20113 Regional Transit Service, Inc. and Lift Line, Inc. (R-GRTA)
- 20116 Centro of Cayuga, Inc. (Centro of Cayuga)
- 20122 Academy Lines, Inc.
- 20126 Hudson Transit Lines, Inc. (Short Line)
- 20128 Suburban Transit Corporation (Coach USA)
- 20132 New Jersey Transit Corporation-45 (NJTC-45)
- 20135 Monsey New Square Trails Corporation
- 20137 Monroe Bus Corporation
- 20145 Tompkins Consolidated Area Transit (TCAT)
- 20149 Rockland Coaches, Inc.
- 20160 Community Transit, Inc. (Community Transit)
- 20161 DeCamp Bus Lines
- 20163 Lakeland Bus Lines, Inc.
- 20165 Olympia Trails Bus Company, Inc. (Coach USA)
- 20166 Orange-Newark-Elizabeth, Inc. (Coach USA)
- 20169 Trans-Bridge Lines, Inc.
- 20172 Centro of Oswego, Inc. (Centro of Oswego)
- 20175 Private Transportation Corporation
- 20177 Adirondack Transit Lines, Inc. (Adirondack Trailways)
- 20178 Ulster County Area Transit (UCAT)
- 20185 Centro of Oneida, Inc. (Centro of Oneida)
- 20188 MTA Bus Company (MTABUS)
- 20189 BillyBey Ferry Company, LLC
- 20190 Port Imperial Ferry Corporation dba NY Waterway
- 20192 Bergen County Community Transportation (BCCT)

- 20193 Cumberland Area Transit System (CATS) 20196 Middlesex County Area Transit (MCAT) 20199 County of Atlantic (ACTU) 20203 Cape May County Fare Free Transportation (Fare Free) 20204 Senior Citizens United Community Services of Camden County, Inc. (SCUCS) 20206 Nassau Inter County Express (NICE) 20217 Hampton Jitney, Inc. 30001 Kanawha Valley Regional Transportation Authority (KVRTA) 30002 The Tri-State Transit Authority (TTA) 30006 Greater Richmond Transit Company (GRTC Transit System) 30007 Greater Roanoke Transit Company (Valley Metro) 30008 Greater Lynchburg Transit Company (GLTC) 30010 Lehigh and Northampton Transportation Authority (LANTA) 30011 Altoona Metro Transit (AMTRAN) 30012 Cambria County Transit Authority (CamTran) 30013 Erie Metropolitan Transit Authority (the e) 30014 Cumberland Dauphin-Harrisburg Transit Authority (CAT) 30015 Luzerne County Transportation Authority (LCTA)
- 30018 Red Rose Transit Authority (RRTA)
- 30019 Southeastern Pennsylvania Transportation Authority (SEPTA)
- 30022 Port Authority of Allegheny County (Port Authority)
- 30023 Beaver County Transit Authority (BCTA)
- 30024 Berks Area Regional Transportation Authority (BARTA)
- 30025 County of Lackawanna Transit System (COLTS)
- 30026 Williamsport Bureau of Transportation (RVT)

- 30027 York County Transportation Authority (rabbittransit)
- 30030 Washington Metropolitan Area Transit Authority (WMATA)
- 30034 Maryland Transit Administration (MTA)
- 30035 Ohio Valley Regional Transportation Authority
- 30044 Westmoreland County Transit Authority (WCTA)
- 30045 JAUNT, Inc.
- 30048 Howard Transit
- 30051 Ride-On Montgomery County Transit
- 30054 Centre Area Transportation Authority (CATA)
- 30055 Shenango Valley Shuttle Service (SVSS)
- 30057 Pennsylvania Department of Transportation (PENNDOT)
- 30058 City of Fairfax CUE Bus (CUE)
- 30061 Mid Mon Valley Transit Authority (MMVTA)
- 30068 Fairfax Connector Bus System (Fairfax Connector)
- 30070 Potomac and Rappahannock Transportation Commission (PRTC)
- 30071 City of Alexandria (DASH)
- 30072 Transit Services of Frederick County
- 30073 Virginia Railway Express (VRE)
- 30074 Harford Transit
- 30075 Delaware Transit Corporation (DTC)
- 30076 Williamsburg Area Transit Authority (WATA)
- 30077 Borough of Pottstown Pottstown Area Rapid Transit (PART)
- 30078 Southwestern Pennsylvania Commission (SPC)
- 30080 Arlington Transit Arlington County (ART)

```
30081 Loudoun County Commuter Bus Service - Office of Transportation Services (LC
Transit)
30083 Transportation District Commission of Hampton Roads (HRT)
30085 Prince George's County Transit (TheBus)
30087 Fayette Area Coordinated Transportation (FACT)
30088 County Commissioners of Charles County, MD (DCS VanGO)
30091 Blacksburg Transit
30094 City of Harrisonburg Department of Public Transportation (Harrisonburg Transit)
30095 County of Lebanon Transit Authority (Lebanon Transit)
30096 The Tri-County Council for the Lower Eastern Shore of Maryland (Shore Transit)
30101 City of Washington (City Transit)
30102 Martz Trailways
30103 Martz Group, National Coach Works of Virginia (NCW)
30107 West Virginia University - Morgantown Personal Rapid Transit (None)
30111 Washington Rides
30137 Monroe County Transportation Authority
40001 Chattanooga Area Regional Transportation Authority (CARTA)
40002 Knoxville Area Transit (KAT)
40003 Memphis Area Transit Authority (MATA)
40004 Metropolitan Transit Authority (MTA)
40005 ART (Asheville Redefines Transit) (ART)
40006 Cape Fear Public Transportation Authority (Wave)
40007 Capital Area Transit (CAT)
40008 Charlotte Area Transit System (CATS)
40009 Fayetteville Area System of Transit (FAST)
```

- 40012 Winston-Salem Transit Authority Trans-Aid of Forsyth County (WSTA)
- 40014 Ms Coast Transportation Authority (CTA)
- 40015 City of Jackson, Department of Planning and Development, Transit Services Division (JATRAN)
- 40017 Lexington Transit Authority (LexTran)
- 40018 Transit Authority of River City (TARC)
- 40019 Transit Authority of Northern Kentucky (TANK)
- 40021 Albany Transit System (ATS)
- 40022 Metropolitan Atlanta Rapid Transit Authority (MARTA)
- 40023 Augusta Richmond County Transit Department (APT)
- 40025 Chatham Area Transit Authority (CAT)
- 40026 Manatee County Area Transit (MCAT)
- 40027 Pinellas Suncoast Transit Authority (PSTA)
- 40028 Lee County Transit (LeeTran)
- 40029 Broward County Transit Division (BCT)
- 40030 Gainesville Regional Transit System (RTS)
- 40031 Lakeland Area Mass Transit District (Citrus Connection)
- 40032 County of Volusia, dba: VOTRAN (Votran)
- 40034 Miami-Dade Transit (MDT)
- 40035 Central Florida Regional Transportation Authority (LYNX)
- 40037 Board of County Commissioners, Palm Beach County, PalmTran, Inc. (PalmTran)
- 40038 Escambia County Area Transit (ECAT)
- 40040 Jacksonville Transportation Authority (JTA)
- 40041 Hillsborough Area Regional Transit Authority (HART)
- 40042 Birmingham-Jefferson County Transit Authority (MAX)

- 40043 The Wave Transit System (WTS)
- 40044 City of Montgomery-Montgomery Area Transit System (MATS)
- 40046 Sarasota County Area Transit (SCAT)
- 40047 Athens Transit System (ATS)
- 40051 Chapel Hill Transit (CHT)
- 40053 Greenville Transit Authority (GTA)
- 40057 Jackson Transit Authority (JTA)
- 40058 City of Rome Transit Department (RTD)
- 40063 Space Coast Area Transit (SCAT)
- 40068 Northwest Alabama Council of Local Governments (NACOLG)
- 40071 City of Huntsville, Alabama Public Transportation Division
- 40074 Pasco County Public Transportation (PCPT)
- 40077 South Florida Regional Transportation Authority (TRI-Rail)
- 40078 Cobb County Department of Transportation Authority (CCT)
- 40082 Douglas County Rideshare (Rideshare)
- 40086 Metropolitan Bus Authority (MBA)
- 40087 Durham Area Transit Authority (DATA)
- 40088 Spartanburg County Transportation Services (sctsb)
- 40092 Clarksville Transit System (CTS)
- 40093 Greensboro Transit Authority (GTA)
- 40094 Alternativa de Transporte Integrado -ATI (PRHTA)
- 40097 Council on Aging of St. Lucie, Inc.
- 40100 Santee Wateree Regional Transportation Authority (SWRTA)
- 40102 Waccamaw Regional Transportation Authority (The Coast RTA)
- 40103 Wiregrass Transit Authority (WTA)

- 40104 Indian River County (SRA)
- 40105 Puerto Rico Highway and Transportation Authority (PRHTA)
- 40108 Research Triangle Regional Public Transportation Authority (Triangle Transit)
- 40120 City of Ocala, Florida (SunTran)
- 40127 Polk County Transit Services Division Polk County Board of County Commissioners (PCTS)
- 40128 Okaloosa County Board of County Commissioners
- 40129 Charlotte County Transit Division
- 40135 Georgia Regional Transportation Authority (GRTA)
- 40138 Gwinnett County Board of Commissioners (GCT)
- 40140 Collier Area Transit (CAT)
- 40141 Central Midlands Transit (CMRTA)
- 40144 Hall Area Transit (HAT)
- 40148 Tri-County Community Council, Inc. (TCCC)
- 40152 Miami Lakes vRide, Inc.
- 40153 vRide, Inc. Atlanta
- 40158 Lake County Board of County Commissioners (LCBOCC)
- 40159 Regional Transportation Authority (RTA)
- 40169 Regional Planning Commission of Greater Birmingham (RPCGB)
- 40171 Knoxville-Knox County Community Action Committee (Knox County CAC Transit)
- 40172 Western Piedmont Regional Transit Authority (WPRTA)
- 40173 Piedmont Authority for Regional Transportation (PART)
- 40175 Puerto Rico Maritime Transport Authority (PRMTA)
- 40178 The Transportation Management Association Group (TMA)
- 40179 Broward County Community Bus Service (BCT)

40180 University of Georgia Transit System (UGA) 40185 Bay County Transportation Planning Organization (BTT) 40191 Transit Authority of Central Kentucky (TACK Transportation) 40192 Martin County 40196 Kentuckiana Regional Planning and Development Agency (KIPDA) 40200 Tampa Bay Area Regional Transportation Authority (TBARTA) 40203 Enterprise Rideshare 40224 Buncombe County (Mountain Mobility) 40232 Central Florida Commuter Rail (SunRail) 50001 City of Appleton - Valley Transit 50002 Green Bay Metro (GBM) 50003 Kenosha Transit 50004 LaCrosse Municipal Transit Utility (La Crosse MTU) 50005 Metro Transit System (Metro) 50006 Belle Urban System - Racine (The Bus) 50008 Milwaukee County Transit System (MCTS) 50009 GO Transit 50010 METRO Regional Transit Authority (METRO) 50011 Stark Area Regional Transit Authority (SARTA) 50012 Southwest Ohio Regional Transit Authority 50015 The Greater Cleveland Regional Transit Authority (GCRTA) 50016 Central Ohio Transit Authority (COTA) 50017 Greater Dayton Regional Transit Authority (GDRTA)

50022 Toledo Area Regional Transit Authority (TARTA)

50021 Portage Area Regional Transportation Authority (PARTA)

- 50024 Western Reserve Transit Authority (WRTA)
- 50025 Duluth Transit Authority (DTA)
- 50026 City of Moorhead, DBA: Metropolitan Area Transit (MATBUS)
- 50027 Metro Transit (none)
- 50028 St. Cloud Metropolitan Transit Commission (Metro Bus)
- 50029 Bay Metropolitan Transit Authority (Bay Metro)
- 50031 Suburban Mobility Authority for Regional Transportation (SMART)
- 50032 Mass Transportation Authority (MTA)
- 50033 Interurban Transit Partnership (The Rapid)
- 50034 City of Jackson Transportation Authority (JTA)
- 50035 Kalamazoo Metro Transit System (Metro Transit)
- 50036 Capital Area Transportation Authority (CATA)
- 50039 Saginaw Transit Authority Regional Service (STARS)
- 50040 Ann Arbor Area Transportation Authority (AAATA)
- 50042 East Chicago Transit (ECT)
- 50043 Metropolitan Evansville Transit System (METS)
- 50044 Fort Wayne Public Transportation Corporation (Citilink)
- 50045 Gary Public Transportation Corporation (GPTC)
- 50047 Bloomington-Normal Public Transit System (Connect Transit)
- 50050 Indianapolis and Marion County Public Transportation (IndyGo)
- 50051 Greater Lafayette Public Transportation Corporation (CityBus)
- 50052 South Bend Public Transportation Corporation (Transpo)
- 50053 Terre Haute Transit Utility (THTU)
- 50054 Muncie Indiana Transit System (MITS)
- 50056 Greater Peoria Mass Transit District (CityLink)

50057 Rock Island County Metropolitan Mass Transit District (MetroLink) 50058 Rockford Mass Transit District (RMTD) 50059 Springfield Mass Transit District (SMTD) 50060 Champaign-Urbana Mass Transit District (C-U MTD) 50061 Decatur Public Transit System (DPTS) 50066 Chicago Transit Authority (CTA) 50088 Shoreline Metro 50092 City of Rochester Public Transportation (RPT) 50096 City of Waukesha Transit Commission (Waukesha Metro Transit) 50099 Eau Claire Transit (ECT) 50103 North Township of Lake County Dial-A-Ride 50104 Northern Indiana Commuter Transportation District (NICTD) 50110 Bloomington Public Transportation Corporation 50113 Pace - Suburban Bus Division (PACE) 50117 Laketran 50118 Northeast Illinois Regional Commuter Railroad Corporation dba: Metra Rail (Metra) 50119 City of Detroit Department of Transportation (DDOT) 50131 Opportunity Enterprises, Inc. 50141 Detroit Transportation Corporation (Detroit People Mover) 50143 Brunswick Transit Alternative (BTA) 50145 City of Kokomo (COK) 50146 Madison County Transit District (MCT) 50148 Blue Water Area Transportation Commission (Blue Water Area Transit) 50149 Michiana Area Council of Governments (MACOG) 50154 Metropolitan Council

- 50157 Butler County Regional Transit Authority (BCRTA)
- 50158 University of Michigan Parking and Transportation Services (UMTS)
- 50159 River Valley Metro Mass Transit District (RVMMTD)
- 50160 Washington County Transit
- 50161 Ozaukee County Transit Services (OCTS)
- 50163 Licking County Transit Board (LCTB)
- 50165 Greene County Transit Board (Greene CATS)
- 50166 Clermont Transportation Connection (CTC)
- 50167 South Lake County Community Services, Inc. (SLCCS)
- 50169 Miami County Public Transit (MCPT)
- 50179 Porter County Aging and Community Services, Inc. (PCACS)
- 50182 Pace-Suburban Bus Division, ADA Paratransit Services (PACE)
- 50183 City of Valparaiso
- 50184 Macatawa Area Express Transportation Authority (MAX)
- 50191 Mid-Ohio Regional Planning Commission (MORPC)
- 50193 VRide, Inc. Michigan
- 50197 Trumbull County Transit Board (TCTS)
- 50198 Medina County Public Transit (MCPT)
- 50199 Delaware County Transit Board (DATA)
- 50211 Rides Mass Transit District (RMTD)
- 60001 Amarillo City Transit (ACT)
- 60006 Mass Transit Department City of El Paso (Sun Metro)
- 60007 Fort Worth Transportation Authority (The T)
- 60008 Metropolitan Transit Authority of Harris County, Texas (Metro)
- 60009 Laredo Transit Management, Inc. (El Metro)

```
60010 City Transit Management Company, Inc. (Citibus)
60011 VIA Metropolitan Transit (VIA)
60012 Waco Transit System, Inc. (WTS)
60014 City of Brownsville - Brownsville Metro (BMetro)
60016 Beaumont Municipal Transit System (BMT)
60017 Central Oklahoma Transportation and Parking Authority (COTPA)
60018 Metropolitan Tulsa Transit Authority (MTTA)
60019 City of Albuquerque Transit Department (ABQ Ride)
60020 Louisiana Department of Transportation & Development (LA DOTD)
60022 Capital Area Transit System (CATS)
60024 Shreveport Area Transit System (SporTran)
60032 New Orleans Regional Transit Authority (NORTA)
60033 Central Arkansas Transit Authority (CATA)
60038 Lafayette Transit System (LTS)
60041 Handitran Special Transit Division - City of Arlington (Handitran)
60048 Capital Metropolitan Transportation Authority (CMTA)
60051 Corpus Christi Regional Transportation Authority (The B)
60056 Dallas Area Rapid Transit (DART)
60059 Brazos Transit District (The District)
60072 Ozark Regional Transit (ORT)
60077 Santa Fe Trails - City of Santa Fe (SFT)
60082 The Gulf Coast Center (Connect Transit)
60084 Dallas - vRide, Inc.
60088 Jefferson Parish Department of Transit Administration (Jet)
60091 Hill Country Transit District (The Hop)
```

60095 Golden Crescent Regional Planning Commission (VICTORIA TRANSIT)

60101 Denton County Transportation Authority (DCTA)

60102 Concho Valley Transit District (CVTD)

60103 Fort Bend County Public Transportation (Fort Bend Transit)

60107 Texoma Area Paratransit System, Inc (TAPS)

60111 Rio Metro Regional Transit District (RMRTD)

60114 STAR Transit (STAR)

60124 vRide, Inc. - El Paso

60127 Plaquemines Parish Government (PPG)

60130 Alamo Area Council of Governments (Alamo Regional Transit - ART)

60133 McKinney Avenue Transit Authority (MATA)

70001 StarTran

70002 Transit Authority of Omaha (Metro)

70003 City Utilities of Springfield (CU Transit)

70005 Kansas City Area Transportation Authority (KCATA)

70006 Bi-State Development Agency of the Missouri-Illinois Metropolitan District, d.b.a.(St. Louis) Metro (METRO)

70008 Cedar Rapids Transit (CRT)

70010 Des Moines Area Regional Transit Authority (DART)

70012 Sioux City Transit System (SCTS)

70014 Topeka Metropolitan Transit Authority (TMTA)

70015 Wichita Transit

70016 City of Columbia (COMO)

70018 Iowa City Transit (ICT)

70019 University of Iowa (Cambus)

70030 Coralville Transit System (CTS) 70035 Johnson County Kansas, aka: Johnson County Transit (The JO) 70041 Ames Transit Agency dba CyRide 70045 Johnson County SEATS (SEATS) 70048 City of Lawrence 70049 River Bend Transit (RBT) 80001 Utah Transit Authority (UTA) 80002 Su Tran LLC dba: Sioux Area Metro (SAM) 80003 City of Fargo, DBA: Metropolitan Area Transit (MAT) 80004 Billings Metropolitan Transit (Billings MET Transit) 80005 Mountain Metropolitan Transit (MMT) 80006 Denver Regional Transportation District (RTD) 80007 Pueblo Transit System 80008 Cities Area Transit (CAT) 80009 Missoula Urban Transportation District (Mountain Line) 80011 Transfort 80012 Great Falls Transit District (GFTD) 80016 Mesa County (GVT) 80025 City of Loveland Transit (COLT) 80028 Cache Valley Transit District (CVTD) 80106 North Front Range Metropolitan Planning Organization (NFRMPO) 80107 The University of Montana - ASUM Transportation (ASUM OT)

90001 Regional Transportation Commission of Washoe County (RTC)

90002 City and County of Honolulu Department of Transportation Services (DTS)

80109 vRide, Inc. - Denver

```
90003 San Francisco Bay Area Rapid Transit District (BART)
90004 Golden Empire Transit District (GET)
90006 Santa Cruz Metropolitan Transit District (SCMTD)
90007 Modesto Area Express (MAX)
90008 Santa Monica's Big Blue Bus (Big Blue Bus )
90009 San Mateo County Transit District (SamTrans)
90010 Torrance Transit System (TTS)
90012 San Joaquin Regional Transit District (RTD)
90013 Santa Clara Valley Transportation Authority (VTA)
90014 Alameda-Contra Costa Transit District (AC Transit)
90015 San Francisco Municipal Railway (MUNI)
90016 Golden Gate Bridge, Highway and Transportation District (GGBHTD)
90017 City of Santa Rosa (Santa Rosa CityBus)
90019 Sacramento Regional Transit District (Sacramento RT)
90020 Santa Barbara Metropolitan Transit District (SBMTD)
90022 Norwalk Transit System (NTS)
90023 Long Beach Transit (LBT)
90024 City of La Mirada Transit (LMT)
90026 San Diego Metropolitan Transit System (MTS)
90027 Fresno Area Express (FAX)
90029 Omnitrans (OMNI)
90030 North County Transit District (NCTD)
90031 Riverside Transit Agency (RTA)
90032 City of Phoenix Public Transit Department dba Valley Metro (Valley Metro)
```

90033 City of Tucson (COT)

90034 City of Glendale Transit 90035 Gold Coast Transit (GCT) 90036 Orange County Transportation Authority (OCTA) 90039 Culver City Municipal Bus Lines (Culver CityBus) 90041 Montebello Bus Lines (MBL) 90042 City of Gardena Transportation Department (GMBL) 90043 City of Commerce Municipal Buslines (CBL) 90044 City of Arcadia Transit (Arcadia Transit) 90045 Regional Transportation Commission of Southern Nevada (RTC) 90061 Yuba-Sutter Transit Authority (YSTA) 90062 Monterey-Salinas Transit (MST) 90078 Central Contra Costa Transit Authority (County Connection) 90079 SunLine Transit Agency (SunLine) 90086 City of Riverside Special Transportation (City of Riverside) 90087 Santa Maria Area Transit (SMAT) 90088 Napa County Transportation and Planning Agency (NCTPA) 90089 Sonoma County Transit (SCT) 90090 Yolo County Transportation District (YCTD) 90091 City of Visalia - Visalia City Coach (Visalia Transit) 90092 City of Fairfield - Fairfield and Suisun Transit (FAST) 90093 Redding Area Bus Authority (RABA) 90095 San Diego Association of Governments (SANDAG) 90119 Laguna Beach Municipal Transit (CLB)

90121 Antelope Valley Transit Authority (AVTA)

90131 City of Scottsdale - Scottsdale Trolley (COS)

- 90134 Peninsula Corridor Joint Powers Board dba: Caltrain (PCJPB)
- 90136 Regional Public Transportation Authority, dba: Valley Metro (RPTA)
- 90140 Peoria Transit
- 90142 Unitrans City of Davis/ASUCD (Unitrans)
- 90144 Livermore / Amador Valley Transit Authority (LAVTA)
- 90146 Foothill Transit
- 90147 City of Los Angeles Department of Transportation (LADOT)
- 90148 Victor Valley Transit Authority (VVTA)
- 90149 City of Lompoc Lompoc Transit (COLT)
- 90151 Southern California Regional Rail Authority dba: Metrolink (Metrolink)
- 90154 Los Angeles County Metropolitan Transportation Authority dba: Metro (LACMTA)
- 90156 City of San Luis Obispo (SLO Transit)
- 90157 Access Services
- 90159 Western Contra Costa Transit Authority (WestCAT)
- 90162 The Eastern Contra Costa Transit Authority (Tri Delta Transit)
- 90164 Ventura Intercity Service Transit Authority (VISTA)
- 90166 LACMTA Small Operators (LACMTA)
- 90169 vRide, Inc. Valley Metro
- 90171 Santa Clarita Transit (SCT)
- 90173 Transit Joint Powers Authority for Merced County (The Bus)
- 90175 City of Lodi Transit Division (Grapeline)
- 90182 Altamont Corridor Express (ACE)
- 90193 Chula Vista Transit (CVT)
- 90196 Placer County Department of Public Works (PCDPW)
- 90200 Kings County Area Public Transit Agency (KART)

90201 City of Turlock (BLAST and DART)

90205 City of Elk Grove (etran)

90206 San Luis Obispo Regional Transit Authority (SLORTA)

90208 Butte County Association of Governments (BCAG)

90209 Valley Metro Rail, Inc. (VMR)

90211 Anaheim Transportation Network (ATN)

90213 City of Petaluma (Petaluma Transit)

90214 City of Redondo Beach - Beach Cities Transit (BCT)

90219 Northern Arizona Intergovernmental Public Transportation Authority (NAIPTA)

90223 Paratransit, Inc.

90225 San Francisco Bay Area Water Emergency Transportation Authority (WETA)

90226 Imperial County Transportation Commission (ICTC)

90228 vRide, Inc. - Tucson

90230 California Vanpool Authority (CalVans)

90232 Solano County Transit (SolTrans)

90233 Yuma County Intergovernmental Public Transportation Authority (YCAT)

90234 Marin County Transit District

90241 County of Maui - Dept. of Transportation (MDOT)

90242 Las Vegas Monorail Company (LVMC)

90244 City of Tulare (TIME)

Small Systems Reporting Agencies

00022 City of Pocatello

00042 Targhee Regional Public Transit Authority (TRPTA)

00045 Fairbanks North Star Borough Transit (MACS)

00046 South Metro Area Regional Transit (SMART)

00048 Lewiston Transit System (LTS)

00051 Asotin County PTBA (PTBA)

00055 Kootenai County

00059 Josephine County (JCT)

00061 City of Albany (ATS)

00063 City of Milton-Freewater

00064 Valley Transit

00065 Benton County (BCSTF)

10002 Manchester Transit Authority (MTA)

10015 Lewiston-Auburn Transit Committee (LATC)

10069 Regional Transportation Program, Inc. (RTP)

10086 Cooperative Alliance for Seacoast Transportation (COAST)

10096 City of Bangor - BAT Community Connector (BAT)

10098 Western Maine Transportation Services, Inc. (WMTS)

10099 York County Community Action Corporation (YCCAC)

10112 South Portland Bus Service (SPBS)

10114 Biddeford-Saco-Old Orchard Beach Transit Committee Shuttle Bus (ShuttleBus)

10122 Jalbert Leasing, Inc. dba C&J

10123 Greater Derry Salem Cooperative Alliance for Regional Transportation (CART)

10125 Berkshire Regional Transit Authority Council on Aging (BRTA)

10132 State of Connecticut - CTTransit - Nason - Torrington-Winsted (Nason Partners)

10133 Boston Express Bus, Inc.

20005 C-TRAN (C TRAN)

20009 City of Poughkeepsie

20085 Clarkstown Mini-Trans

20089 Village of Spring Valley Bus (Spring Valley Jitney)

20120 Greater Glens Falls Transit System (GGFT)

20143 Town of Newburgh

20148 Newburgh Beacon Bus Corporation (NBBC)

20158 Tioga County (Tioga County Transit)

20176 Kaser Bus Service (Kaser)

20179 Hendrick Hudson Bus Lines, Inc. (HHBL)

20182 Town of Highlands Dial-A-Bus (None)

20183 Town of Monroe Dial-A-Bus (Monroe DAB)

20187 Village of Kiryas Joel

20191 City of Kingston Citibus

20194 East Windsor Township

20195 Gloucester County Division of Transportation Services (DTS)

20197 Meadowlands Transportation Brokerage Corporation, dba Meadowlink (Meadowlink)

20198 TransOptions, Inc.

20200 South Jersey Transportation Authority (sjta)

20201 County of Cumberland (CCET)

20202 Essex County Division of Training and Employment (ECDTE)

- 20208 County of Burlington (BurLink)
- 20210 County of Morris (MAPS)
- 20211 County of Mercer (TRADE)
- 20212 County of Hunterdon (HCLink)
- 20213 City of Mechanicville
- 20214 Town of Warwick Dial A Bus (Warwick DAB)
- 20215 Watertown CitiBus
- 30003 Mid-Ohio Valley Transit Authority (Easy Rider)
- 30009 Petersburg Area Transit (PAT)
- 30036 Charlottesville Area Transit (CAT)
- 30040 Annapolis Department of Transportation (Annapolis Transit)
- 30041 Allegany County Transit (ACT)
- 30042 Washington County Transit (County Commuter)
- 30053 Bristol Virginia Transit (BVT)
- 30066 Weirton Transit Corporation (WTC)
- 30079 Fredericksburg Regional Transit (FRED)
- 30089 Monongalia County Urban Mass Transit Authority (MLTA)
- 30090 Eastern Panhandle Transit Authority (EPTA)
- 30092 Carroll County Department of Public Works (CATS)
- 30093 City of Hazleton -- Hazleton Public Transit (HPT)
- 30098 Washington County Commissioners (CABL Bus lines)
- 30099 City of Winchester (WinTran)
- 30106 National Capital Region Transportation Planning Board
- 30108 Cecil County Government SSCT
- 30109 St. Mary's Transit System -Dept. of Public Works and Transit (STS)

```
30989 Central Shenandoah Planning District Commission
40010 City of Gastonia
40011 High Point Transit (Hi tran)
40016 Ashland Bus System (ABS)
40020 Owensboro Transit System (OTS)
40024 Metra Transit System (Columbus, GA) (Metra)
40045 Tuscaloosa County Parking and Transit Authority (TMT)
40049 Gadsden Transportation Services - City of Gadsden (GTS)
40054 Johnson City Transit System (JCT)
40055 Bristol Tennessee Transit System (BTTS)
40056 Pee Dee Regional Transportation Authority (PDRTA)
40060 Hub City Transit (HCT)
40064 East Alabama Regional Planning and Development Commission (EARPDC)
40073 Lee-Russell Council of Governments (LRCOG)
40080 Kingsport Area Transit System (K.A.T.S.)
40081 Anderson Transit Authority (Electric City Transit)
40095 Greenville Area Transit (GREAT)
40096 Tar River Transit (TRT)
40101 Spartanburg Transit System (SPARTA)
40111 Morgan County Area Transportation System (MCATS)
40112 City of San Juan (MSJ)
40114 Municipality of Aguada
40115 Municipality of Caguas Mobility Office (MAC)
40117 Municipality of Vega Baja (DDEC)
40121 Municipality of Hormigueros
```

- 40122 Municipality of Cayey (Cayey)
- 40123 Federal Programs Municipality of Gurabo (Municipality of Gurabo)
- 40124 Municipality of Cidra (MACPR)
- 40125 Municipality of Carolina (GMAC)
- 40126 Municipality of Humacao (SITRAH)
- 40130 Macon-Bibb County Transit Authority (MTA)
- 40131 Davidson County Transportation (DCTS)
- 40132 Goldsboro-Wayne Transportation Authority (GATEWAY)
- 40133 Guilford County Transportation (GCTAMS)
- 40137 Municipality of Bayamon (BPTS)
- 40143 Town of Cary (CTRAN)
- 40145 Municipality of Manati (DCDH)
- 40146 Hernando County Board of County Commissioners (The Bus)
- 40147 North Carolina State University Transportation Department (NCSU)
- 40150 Municipality of Barceloneta
- 40151 Municipality of Hatillo
- 40155 St Johns County, Florida, Board of County Commissioners (St Johns County)
- 40160 Municipality of Camuy
- 40161 Cherokee County Board of Commissioners (CATS)
- 40162 Franklin Transit Authority (FTA)
- 40164 Municipality of Fajardo (Municipo de Fajardo)
- 40165 Municipality of Juncos (STJ)
- 40166 City of Jacksonville (Jacksonville Transit)
- 40167 Concord Kannapolis Area Transit (Rider Transit)

40170 Southeast Tennessee Human Resource Agency -Cleveland Urban Area Transit System Division (CUATs Div)

40174 Municipality of Yauco (STC)

40177 Buckhead Community Improvement District (BCID)

40181 Henry County Transit

40182 Municipality of Toa Baja

40183 Municipality of San Sebastian (MSS)

40184 The City of Bowling Green/Community Action of Southern Kentucky (CASK)

40186 City of Murfreesboro (Rover Public Transit)

40187 York County Council on Aging (YCCOA)

40188 Virgin Islands Department of Public Works (VIDPW)

40190 East Tennessee Human Resource Agency, Inc. (ETHRA)

40193 Liberty Transit

40194 Municipality of Mayaguez (MAYAGUEZ MUN)

40195 Municipality of San Lorenzo (MASL)

40197 Municipality of Lares

40198 Municipality of Dorado

40199 Autonomous Municipality of Vega Alta (MUNVA)

40201 Municipality of Guaynabo

40204 Mid-Cumberland Human Resource Agency (MCHRA)

40205 Iredell County Area Transportation Services (ICATS)

40206 Berkeley Charleston Dorchester RTMA (RTMA)

40208 City of Clemson/ Clemson Area Transit (CAT)

40209 Hoke County (HATS)

40210 Craven County (CARTS)

- 40213 Autauga County Commission (ACRT)
- 40214 Cabarrus County Transportation Services (CCTS)
- 40215 Union County Transportation (UCT)
- 40217 Rowan Transit System (RTS)
- 40218 Oldham's Public Bus
- 40220 Pitt Area Transit System (PATS)
- 40221 Gaston County
- 40223 Cumberland County (CTP)
- 40225 Alamance County Transportation Authority (ACTA)
- 40226 Mountain Projects, Inc. (MPI)
- 40227 Onslow United Transit System (OUTS)
- 40228 Mecklenburg County DSS (MCTS)
- 40229 Henderson County/ Apple Country Public Transit
- 40231 Orange Public Transportation (OPT)
- 40233 City of Salisbury Salisbury (Salisbury Transit)
- 40234 Autonomous Municipality of Ponce (MAP)
- 40235 Aiken Area Council on Aging, Inc.
- 40237 Lancaster County Council on Aging
- 44929 City of Fort Lauderdale
- 50019 City of Middletown Middletown Transit System (MTS)
- 50020 Springfield City Area Transit (SCAT)
- 50030 Battle Creek Transit (BCT)
- 50037 Muskegon Area Transit System (MATS)
- 50038 Niles Dial-A-Ride (DART)
- 50041 City of Anderson Transportation System (CATS)

50090 Richland County Transit (RCT) 50091 Wausau Area Transit System (WATS) 50093 Lima Allen County Regional Transit Authority (LACRTA) 50095 Lorain County Transit (LCT) 50098 Michigan City Transit (MC Transit) 50107 Henderson Area Rapid Transit (HART) 50108 Janesville Transit System (JTS) 50109 City of Beloit Transit System (BTS) 50132 Twin Cities Area Transportation Authority (TCATA) 50133 Chippewa Falls General Public Shared-Ride Taxi System (CFTN) 50142 Steel Valley Regional Transit Authority (Steel Valley RTA) 50152 Onalaska Shared Ride Taxi City of Onalaska 50162 TransPorte (Our Citys Wheels) 50171 Fond du Lac Area Transit (Fond du Lac Area Transit) 50174 City of Danville/Danville Mass Transit (DMT) 50177 ColumBUS Transit (ColumBUS) 50180 Livingston Essential Transportation Service (LETS) 50186 Lawrence County Port Authority (LCPA) 50194 Boone County Council on Aging (BCCA) 50195 City of Shelby 50196 Harbor Transit Multi-Modal Transportation System (Harbor Transit) 50200 Warren County Transit Services (WCTS) 50201 Hancock Area Rural Transit (HART)

50204 Jackson County Mass Transit District (JCMTD)

50202 City of West Bend

50205 Greater Mankato Transit System (MTS) 50207 Midland Dial-A-Ride (Midland DART) 50208 Midland County Board of Commissioners 50209 Central Indiana Regional Transportation Authority (CIRTA) 50210 City of Hartford 50215 Voluntary Action Center (VAC) 55308 City of Stoughton 60013 Port Arthur Transit (PAT) 60015 Island Transit (IT) 60023 Lake Charles Transit System (LCTS) 60025 City of Alexandria (Atrans) 60026 City of Monroe Transit System (MTS) 60034 Pine Bluff Transit (PBT) 60035 Wichita Falls Transit System 60040 CityLink Transit (CityLink) 60049 Las Cruces Area Transit (RoadRUNNER Transit) 60058 St. Bernard Urban Rapid Transit (SBURT) 60062 University of Arkansas, Fayetteville (Razorback Transit) 60068 City of Grand Prairie Transportation Services Department (Grand Connection) 60070 City of Mesquite (MTED) 60080 Terrebonne Parish Consolidated Government (Good Earth Transit) 60081 Longview Transit (LTMI) 60086 Fort Smith Transit (FST) 60089 City of Tyler (COT)

60090 Lower Rio Grande Valley Development Council (LRGVDC)

60093 Texarkana Urban Transit District (T Line) 60094 The Lawton Area Transit System (LATS) 60096 Cleveland Area Rapid Transit (CART) 60097 Midland-Odessa Urban Transit District (EZ RIDER) 60099 City of McAllen - McAllen Express Transit (Metro McAllen) 60100 City of Farmington dba: Red Apple Transit (COF) 60104 Jonesboro Economical Transportation System (JETS) 60105 Intracity Transit (Intracity Transit) 60108 Harris County Community Services Department, Office of Transit Services (Harris County Transit) 60109 St. Tammany Parish Government (goSTAT) 60112 River Parishes Transit Authority (RPTA) 60113 City of Cleburne 60115 Public Transit Services (PTS) 60116 Special Programs for Aging Needs (SPAN) 60118 City of Edmond (Citylink) 60125 City of Round Rock (CoRR) 60131 San Marcos Urban Transit District (CARTS) 60132 St. Martin, Iberia, Lafayette Community Action Age (SMILE) 70007 Bettendorf Transit System 70009 Davenport Public Transit (CITIBUS) 70011 City of Dubuque (The Jule) 70013 Metropolitan Transit Authority of Black Hawk County (MET Transit) 70032 St. Joseph Transit (The Ride)

70040 City of Joplin Metro Area Public (MAPS)

70043 City of Jefferson (JeffTran)

70046 City of Independence (IndeBus)

70047 Unified Government Transit Department (UGT)

70050 Southeast Missouri State University (noacronym)

70051 Cape Girardeau County Transit Authority (CTA)

70052 Senior Citizen Industries

70053 Flint Hills Area Transportation (aTa Bus)

70054 Sedgwick County Transportation - Dept. on Aging (SCT)

70055 City of Derby

70056 Butler County Department on Aging (BCDoA)

80010 City of Greeley - Transit Services (GET)

80013 City of Casper

80014 Rapid Transit System

80019 Bis-Man Transit Board (CAT)

80020 The City of Cheyenne Transit Program (CTP)

80026 City of St. George (SunTran)

80110 Fargo Park District/ Valley Senior Services dba Valley Senior Services

90050 Simi Valley Transit (SVT)

90052 City of Corona (CCTS)

90155 City of Vacaville (City Coach)

90161 City of Union City Transit Division (UCT)

90163 Camarillo Area Transit (CAT)

90165 Thousand Oaks Transit (TOT)

90167 Davis Community Transit (DCT)

90168 Roseville Transit

90191 Town of Oro Valley - Transit Services Division (SunShutDNR)

90194 City of Atascadero (No Acronym)

90195 Paso Robles Transit Services (PE)

90197 City of Tracy (TRACER)

90198 City of Porterville (COLT)

90199 City of Madera

90215 Carson Area Metropolitan Planning Organization (CAMPO)

90217 City of Manteca

90220 City of Folsom (FSL)

90229 El Dorado County Transit Authority (EDCTA)

90231 City of Irvine (COI)

90235 City of Lincoln (COL)

90236 Stanislaus County Public Works - Transit (StaRT)

90238 City of Delano (DART)

90239 City of Sierra Vista

90240 City of Lake Havasu (HAT)

90243 Easy Lift Transportation

Separate Service Reporting Agencies

50176 City of DeKalb (City of DeKalb)

50212 Stateline Mass Transit District (SMTD)

50214 DeKalb County (VAC)

90222 Pima Association of Governments (PAG)

90227 City of Moorpark (MCT)

Planning Reporting Agencies

10121 Androscoggin Valley Council of Governments (AVCOG)

30105 Northern Virginia Transportation Commission (NVTC)

40156 Lower Savannah COG (LSCOG)

40176 Atlanta Regional Commission (ARC)

50185 Northwestern Indiana Regional Planning Commission (NIRPC)

60122 South Central Planning and Development Commission (SCPDC)

60128 Regional Planning Commission (RPC)

Building Reporting Agencies

10127 City of Stamford

30104 Metropolitan Washington Airports Authority (MWAA)

30112 DDOT - Progressive Transportation Services Administration

40230 City of Atlanta - Department of Public Works - Transit Division (COA DPW)

40236 City of Marietta

50213 M-1 Rail

55311 City of Cincinnati

Transit Profiles: 2014 Report Year Summary

60117 North Central Texas Council of Governments (NCTCOG)

60119 Harris County Improvement District 1 a.k.a. Uptown-Houston (HCID1)

60120 Westchase District

60121 Greater Southeast Management District (GSMD)

60126 Harris County Improvement District Number 3 (UKMD)

60129 City of Conroe (Conroe)

66270 Midtown Management District

66272 City of Dallas

70057 Loop Trolley Transportation Development District

90218 Riverside County Transportation Commission (RCTC)

Rural General Public Transit Reporting Agencies

0R01-00288 City of Moscow (MOSC)

0R01-00306 Marsing Senior Center (MAR)

0R01-00311 Mountain Rides Transportation Authority (MRTA)

0R01-00333 Council on Aging & Human Services (COAST)

0R01-00341 City of Dover (DOV)

0R01-00342 Valley Vista Care Corporation (VVCC)

0R01-00347 SMART Transit (RPT)

0R01-00357 TransIV Buses - College of Southern Idaho (TRANS IV)

0R01-00373 Treasure Valley Transit (TVT)

0R01-00380 Southern Teton Area Rapid Transit (START)

0R01-00385 Franklin County Medical Center (FCMC)

0R02-00290 City of Cottage Grove (South Lane Wheels)

0R02-00296 Tillamook County Transportation District (TCTD; The Wave)

0R02-00300 City of Silverton

0R02-00301 South Clackamas Transportation District (SCTD)

0R02-00307 Coos County Area Transit Service District (CCAT)

0R02-00308 Curry County Public Transit Service District

0R02-00310 Lincoln County Transportation Service District (Lincoln County Transit)

0R02-00313 Grant County Transportation District

0R02-00319 Hood River County Transportation District (Columbia Area Transit (CAT))

0R02-00321 Yamhill County

0R02-00323 Malheur County

0R02-00330 City of Canby (CAT)

0R02-00331 Sunset Empire Transportation District (SETD) 0R02-00339 Basin Transit Service (BTS) 0R02-00343 Community Connection of Northeast Oregon (CCNO) 0R02-00348 Senior Citizens of Sweet Home, Inc. 0R02-00351 Douglas County (UTrans and Douglas Rides) 0R02-00353 City of Florence (Rhody Express) 0R02-00359 City of Pendleton 0R02-00360 City of Woodburn (WTS) 0R02-00363 Clackamas County Social Services (Mt. Hood Express) 0R02-00374 Harney County 0R02-00375 Columbia County (Columbia County Rider Transportation) 0R02-00376 Ride Connection, Inc. 0R02-00377 City of Lebanon 0R02-00389 City of Sandy (SAM) 0R02-00396 Mid-Columbia Council of Governments (The Link) 0R03-00033 Senior Services of Snohomish County (Senior Services) 0R03-00282 Garfield County Transportation Program 0R03-00285 Thurston Regional Planning Council (TRPC) 0R03-00286 Rural Resources Community Action 0R03-00287 People for People Moses Lake (PFP) 0R03-00294 Pullman Transit 0R03-00297 People for People Yakima (PFP) 0R03-00298 Island Transit 0R03-00299 Klickitat County Senior Services (MATS) 0R03-00303 Clallam Transit System (CTS)

0R03-00309 Grant County Transportation Authority (GTA)

0R03-00312 Hopesource

0R03-00314 Grays Harbor Transit (GHT)

0R03-00315 Mason County Transportation Authority (MTA)

0R03-00316 Jefferson Transit

0R03-00317 Mt Si Senior Center

0R03-00322 Pacific Transit

0R03-00332 Okanogan County Transportation & Nutrition (OCTN)

0R03-00336 Skamania County Senior Services

0R03-00364 Twin Transit

0R03-00366 White Pass Community Services Coalition (L.E.W.I.S. Mountain Highway Transit)

0R03-00368 Lower Columbia Community Action Council (LCCAC)

0R03-00371 Wahkiakum County Health & Human Services

0R03-00383 Columbia County Public Transportation (CCPT)

0R03-00386 Special Mobility Services

0R03-00398 Coastal Community Action Program

0R04-00320 Center for Community

0R04-00327 Mat-Su Community Transit (MASCOT)

0R04-00340 Senior Citizens of Kodiak, Inc. (KATS)

0R04-00345 Glacier Valley Transit

0R04-00350 Catholic Community Service, Juneau (Care-A-Van)

0R04-00352 Catholic Community Service, Ketchikan

0R04-00354 Catholic Community Service, Sitka

0R04-00355 Valley Mover

0R04-00358 Ketchikan Gateway Borough (The Bus)

0R04-00378 Central Area Rural Transit System, Inc.

0R04-00382 Inter-Island Ferry Authority (IFA)

0R04-00387 City of Bethel

0R04-00391 City and Borough of Juneau

0R04-00399 Sunshine Transit Coalition

1R01-10131 Northwestern CT Transit District (NWCTD)

1R01-10140 Estuary Transit District (ETD)

1R01-10149 Windham Region Transit District (WRTD)

1R01-10156 Northeastern Connecticut Transit District (NECTD)

1R02-10145 Martha's Vineyard Transit Authority

1R02-10162 Nantucket Regional Transit Authority

1R02-10173 Franklin Regional Transit Authority

1R03-10134 Penguis Community Action Program (Penguis C.A.P.)

1R03-10142 AROOSTOOK REGIONAL TRANSPORTATION SYSTEM, INC (ARTS)

1R03-10146 WASHINGTON HANCOCK COMMUNITY AGENCY (WHCA)

1R03-10152 CITY OF BATH

1R03-10153 Town of Cranberry Isles

1R03-10155 KENNEBEC VALLEY COMMUNITY ACTION PROGRAM (KVCAP)

1R03-10166 COASTAL TRANS, INC. (CTI)

1R03-10167 ISLE au HAUT BOAT SERVICES

1R03-10169 WALDO COMMUNITY ACTION PARTNERS (WCAP)

1R03-10175 DOWNEAST TRANSPORTATION, INC. (DTI)

1R03-10177 WEST'S TRANSPORTATION, INC

1R04-10137 Advance Transit, Inc. NH

- 1R04-10150 Community Alliance of Human Services, Inc.
- 1R04-10159 VNA Home Healthcare, Hospice & Community Service (VNA @ HCS)
- 1R04-10160 Belknap Merrimack CAP/Winnipesaukee Transit System (WTS)
- 1R04-10161 Belknap-Merrimack CAP/Concord Area Transit
- 1R04-10170 Tri-County CAP, Inc./Carroll County Transit (TCCAP Carroll County Transit)
- 1R04-10172 Tri-County CAP, Inc./North Country Transit (TCCAP North Country Transit Coos)
- 1R06-10137 Advance Transit, Inc. NH
- 1R06-10141 Connecticut River Transit, Inc. (CRT)
- 1R06-10143 Addison County Transit Resources (ACTR)
- 1R06-10144 Deerfield Valley Transit Association, Inc. (The MOOver)
- 1R06-10148 Rural Community Transportation (RCT)
- 1R06-10151 Green Mountain Community Network (GMCN)
- 1R06-10154 Marble Valley Regional Transit District (MVRTD)
- 1R06-10165 Chittenden County Transportation Authority d/b/a Green Mountain Transit Agency (GMTA)
- 1R06-10168 Stagecoach Transportation Services, Inc. (STSI)
- 1R06-10174 Vermont Association for the Blind, Inc. (VABVI)
- 2R01-20928 WARREN COUNTY (WCT)
- 2R01-20933 MONMOUTH COUNTY DIVISION OF TRANSPORTATION
- 2R01-20944 SALEM COUNTY
- 2R01-20950 SUSSEX COUNTY TRANSIT (Skylands Ride)
- 2R01-20961 TOWNSHIP OF WEST MILFORD
- 2R02-20925 Lewis County
- 2R02-20926 Schoharie County Public Transportation

2R02-20927 Village of Lake Placid

2R02-20931 First Student, Greene County

2R02-20932 Essex County Department of Community Development

2R02-20934 Orleans Transit Service

2R02-20935 First Transit - Chenango

2R02-20937 Sullivan County Transportation

2R02-20938 RTS Seneca

2R02-20939 First Transit - Clinton

2R02-20940 Madison-Birnie Bus

2R02-20941 First Transit - Corning

2R02-20942 Oswego County-Oswego County Opportunities, Inc.

2R02-20945 First Transit - Schuyler County

2R02-20946 First Transit - Steuben

2R02-20947 RTS Genesee

2R02-20951 First Transit -Allegany

2R02-20952 Brown Coach-Montgomery

2R02-20953 Hornell Area Transit

2R02-20954 Town of Goshen

2R02-20957 Niagara Falls Coach

2R02-20958 First Transit-Cortland

2R02-20959 Chautauqua Area Regional Transit System

2R02-20960 City of Oneonta

2R02-20962 RTS Livingston

2R02-20964 I. Persch Transit, Inc.

2R02-20967 RTS Ontario

2R02-20968 Rensselaer County Planning Department

2R02-20970 Amsterdam Transportation Department

2R02-20973 Town of Montgomery

2R02-20975 First Transit-Olean

2R02-20980 Wyoming Transit Service

2R02-20981 Gloversville City Hall

2R02-20983 Wayne Area Transportation Service

2R02-20984 Birnie Bus - Otsego

2R02-20985 ARC (Allegany)

2R02-20988 City of Port Jervis

2R02-20990 Birnie Bus - Oneida

2R02-20991 ARC of St Lawrence

2R02-20992 Franklin County Courthouse

2R02-20994 ARC of Steuben

2R02-20996 Arc Otsego

2R02-20997 Village of Cooperstown Trolley

3R03-30117 Garrett County Community Action Committee, Inc (Garrett Transit Service)

3R03-30130 Baltimore County Department of Aging (CountyRide)

3R03-30131 Board of County Commissioners of Calvert County, Maryland

3R03-30155 Mayor and City Council Town of Ocean City (OC Transportation)

3R03-30161 Dorchester County Council (Delmarva Community Transit)

3R03-30186 The County Commissioners of Caroline County, Maryland (Delmarva Community Transit)

3R03-30192 Queen Anne's County Department of Aging (QAC DOA)

3R04-30116 Borough of Mt. Carmel (LATS)

- 3R04-30124 Warren County Transit Authority (TAWC) 3R04-30127 Schuylkill Transportation System (STS) 3R04-30141 Butler Transit Authority (BTA) 3R04-30151 New Castle Area Transit Authority (NCATA) 3R04-30167 County of Carbon (CCCT) 3R04-30168 Venango County Transportation Office (VCTO) 3R04-30170 Endless Mountains Transportation Authority (BeST) 3R04-30177 Indiana County Transit Authority (IndiGO) 3R04-30185 Crawford Area Transportation Authority (CATA) 3R04-30194 Mid-County Transit Authority dba Town & Country Tr (TACT) 3R04-30196 Area Transportation Authority of North Central PA (ATA) 3R04-30197 DuBois, Falls Creek, Sandy TWP Joint Transit Auth (DuFAST) 3R05-30119 Central West Virginia Transit Authority (CENTRA) 3R05-30121 Bluefield Area Transit (BAT) 3R05-30122 Randolph County Senior Center dba Country Roads Transit (CRT) 3R05-30135 Potomac Valley Transit Authority (PVTA) 3R05-30138 Barbour Co. Senior Center dba Here & There Transit (HAT) 3R05-30140 Mountain Transit Authority (MTA)
- 3R05-30149 Fairmont Marion County Transit Authority (FMCTA)
- 3R05-30162 Little Kanawha Transit Authority (LKB)
- 3R05-30179 Wayne Co. Comm. Servs. Org., dba Wayne X-Press
- 3R05-30183 Tri River Transit (TRT)
- 3R05-30190 Preston County Sr. Cit, Inc. dba Buckwheat Express
- 3R06-30114 Accomack-Northhampton Transportation District Comm (STAR Transit)
- 3R06-30115 Pulaski Area Transit (PAT)

- 3R06-30118 VRT-Culpeper Region
- 3R06-30120 VRT-NoVA Loudoun Region
- 3R06-30123 District Three Public Transit
- 3R06-30125 VRT-Staunton Region
- 3R06-30132 Mountain Empire Older Citizens Transit (MEOC Transit)
- 3R06-30142 Lake Area Bus (LAB)
- 3R06-30144 Halifax Area Rural Transit (HART)
- 3R06-30147 Town of Chincoteague
- 3R06-30154 Greene Co. Transit Inc.
- 3R06-30157 Town of Altavista
- 3R06-30164 Town of Bluefield/Graham Transit
- 3R06-30165 Farmville Area Bus (FAB)
- 3R06-30166 Bay Aging (Bay Transit)
- 3R06-30172 Bay Transit/New Kent/Charles City (Bay Transit)
- 3R06-30174 Four County Transit (Four County Transit)
- 3R06-30176 Unified Human Services Transportation System, Inc RADAR Covington (RADAR Covington)
- 3R06-30178 Unified Human Services Transportation Systems, Inc (RADAR Roanoke)
- 3R06-30180 Unified Human Services Transportation Systems, Inc Maury (Maury Express)
- 3R06-30184 Blackstone Area Bus Service
- 3R06-30988 Unified Human Service Transportation Systems Inc. PART
- 4R01-40907 Blount County Commission
- 4R01-40911 Macon-Russell Community Action Agency
- 4R01-40926 Escambia County Commission (ECATS)
- 4R01-40928 Baldwin County Commission (BRATS)

```
4R01-40960 Etowah County Commission
4R01-40963 Madison County Commission (TRAM)
4R01-40965 Cullman County Commission (CARTS)
4R01-40982 H.EL.P., Inc.
4R01-40986 Dekalb County Commission
4R01-41000 Educational Center for Independence (ECI)
4R01-41009 City of Guntersville
4R01-41076 St. Clair County Commission (SCATS)
4R01-41084 Alabama Tombigbee Regional Planning Commission (ATRC)
4R01-41089 City of Eufaula (EBTA)
4R01-41107 Chilton County Commission
4R01-41118 Birmingham Regional Paratransit Consortium (CLASTRAN)
4R01-41123 Lawrence County Aging-Rural Transit System
4R01-41125 Covington Area Transit System (CATS)
4R01-41129 Pike Area Transit System (PATS)
4R01-41173 Walker County Commission
4R01-41180 Jackson County Council on Aging
4R01-41188 Area Referral & Informth Services for the Elderly (ARISE)
4R01-44926 West Alabama Rural Public Transportation (WAPT)
4R02-40207 Good Wheels, Inc. (Good Wheels)
4R02-40920 Ride Solution
4R02-40923 Liberty County Board of County Commissioners (Liberty Transit)
4R02-40949 Crooms, Inc.
```

4R02-40999 Sumter County Board of County Commissioners

4R02-40968 Gulf County ARC

- 4R02-41037 Suwannee River Economic Council, Inc.
- 4R02-41050 Suwannee Valley Transit Authority (SVTA)
- 4R02-41060 City of Key West Department of Transportation
- 4R02-41068 Flagler Co. Public Transportation
- 4R02-41072 Veolia Central Florida RPC
- 4R02-41091 Calhoun County Senior Citizens Association, Inc.
- 4R02-41095 VPSI
- 4R02-41114 Nassau Council on Aging
- 4R02-41148 Wakulla County Transportation
- 4R02-41153 Big Bend Transit
- 4R02-41157 Citrus County Transit
- 4R02-41161 Clay County Council on Aging (CCCOA)
- 4R02-41170 Baker Council on Aging (BCCOA)
- 4R02-41175 A & A Transport
- 4R02-41184 Levy County Board of County Commissioners
- 4R02-41198 Jackson County Transportation, Inc. (JTrans.)
- 4R02-44927 Pensacola Bay Transportation
- 4R03-40903 Macon County Transit (MCT)
- 4R03-40904 Rabun County
- 4R03-40905 Three Rivers Regional Commission (COATS)
- 4R03-40906 Ware County
- 4R03-40908 Heard County Transit (HCT)
- 4R03-40910 Peach County Transit (PCT)
- 4R03-40912 Crisp County Transit
- 4R03-40924 Warren County Commission Transit (WCT)

```
4R03-40925 Pulaski County Transit (PCT)
4R03-40931 Baldwin County Transit (BCT)
4R03-40936 Wilkinson County Commission Transit (WCT)
4R03-40940 Tift Transit System
4R03-40945 Putnam County CommissionTransit (PCT)
4R03-40946 Jones County Transit
4R03-40951 Burke County Transit (BCT)
4R03-40956 Dodge County Transit (DCT)
4R03-40961 Lincoln County Transit (LCT)
4R03-40964 Cook County Transit
4R03-40967 Lowndes County
4R03-40977 Jefferson County Transit (JCT)
4R03-40985 Banks County Transit
4R03-40994 Habersham County Transit
4R03-41007 Dade County Transit
4R03-41008 Jenkins County Transit (JCT)
4R03-41012 Chattooga County Transit
4R03-41016 Brooks County Transit
4R03-41017 Dooly County Transit (HCT)
4R03-41018 Gilmer County Transit System (M.A.T.S.)
4R03-41019 Troup County Transit (TCT)
4R03-41021 Elbert County
4R03-41026 Fannin County (M.A.T.S.)
4R03-41027 Bartow Transit (BCT)
```

4R03-41033 Towns County

```
4R03-41035 City of Cedartown
```

4R03-41036 Turner County

4R03-41040 Murray County Transportation System

4R03-41041 Greene County Commission Transit (GCT)

4R03-41046 Taliaferro County Board of Commissioners (TCT)

4R03-41047 Montgomery County Transit

4R03-41055 McDuffie County Commission Transit

4R03-41057 Dawson County Transit

4R03-41062 Hancock County Transit (HCT)

4R03-41065 Twiggs County Transit (TCT)

4R03-41074 Glascock County Transit (GCT)

4R03-41077 Taylor County Transit (TCT)

4R03-41078 Morgan County Transit

4R03-41085 Haralson County Transit

4R03-41086 Catoosa County (Catoosa Trans-Aid)

4R03-41088 Forsyth County Public Transportation (Forsyth County Dial- A-Ride)

4R03-41099 Telfair County Transit

4R03-41103 Wheeler County Transit

4R03-41104 Talbot County Transit (TCT)

4R03-41108 River Valley Regional Commission (LCRTA)

4R03-41110 Pickens County (M.A.T.S.)

4R03-41112 Coastal Regional Commission (Coastal Regional Coaches)

4R03-41126 Pierce County Transit

4R03-41128 Berrien County

4R03-41133 Coweta County

4R03-41138 Whitfield County W.T.S. 4R03-41139 Columbia County CommissionTransit (CCT) 4R03-41140 Clay County 4R03-41141 Treutlen County Commission (TCT) 4R03-41142 Wayne County Transit 4R03-41144 Hart County Public Transit 4R03-41145 Union County Transit 4R03-41147 Bacon County 4R03-41149 City of Americus 4R03-41154 Jackson County 4R03-41155 Social Circle Area Transit 4R03-41156 Wilcox County Transit 4R03-41158 Lumpkin County 4R03-41163 Gordon County Transit (M.A.T.S.) 4R03-41168 Wilkes County Commission Transit (WCT) 4R03-41171 Walker County 4R03-41176 Crawford County Transit (CCT) 4R03-41177 Southwest Georgia RC 4R03-41185 Thomas County Transit (TCATS) 4R03-41190 Paulding County 4R03-41196 Bleckley County Transit (BCT) 4R04-40909 Middle Kentucky River Area Development Council, Inc. (MKRADC) 4R04-40941 Rural Transit Enterprises Coordinated, Inc. (RTEC)

4R04-40948 Bluegrass Community Action Agency (BGCAA)

4R04-40953 Pennyrile Allied Community Services, Inc. (PACS)

```
4R04-40971 Licking Valley CAP (LVCAP)
```

4R04-40972 Gateway Community Services Organization (GCSO)

4R04-40979 KY River Foothills Development Council, Inc. (KRFDC)

4R04-40997 Owen County Fiscal Court (OCFC)

4R04-41006 Sandy Valley Transportation Services (SVTS)

4R04-41013 Paducah Transit Authority (PTA)

4R04-41023 Daniel Boone Development Council (DBDC)

4R04-41032 Maysville Transit System (MTS)

4R04-41053 Murray-Calloway County Transit Authority (MCTA)

4R04-41083 Glasgow Transit System (GLAS)

4R04-41087 Federated Transportation Services of the Bluegrass, Inc. (FTSB)

4R04-41090 Louisville WHEELS Transportation, Inc (LOUWHEELS)

4R04-41094 Northeast KY Area Development Council (NEAST)

4R04-41098 Harlan County Community Action Agency, Inc. (HCCAA)

4R04-41105 Audubon Area Community Services, Inc. (AACS)

4R04-41120 Frankfort Transit System (FKFT)

4R04-41165 Central Kentucky Community Action Council (CKCAC)

4R04-41178 Leslie, Knott, Letcher & Perry Community Action (LKLP)

4R04-41179 Fulton County Transit Authority (FCTA)

4R04-41195 Gallatin County Fiscal Court (GCFC)

4R05-40916 United Community Action Committee, Inc. (UCAC)

4R05-40922 South Central Community Action Agency, Inc. (SCCAA)

4R05-40955 Hinds County Human Resource Agency (HCHRA)

4R05-40957 NROUTE (NROUTE)

4R05-40969 Madison County Citizens Services Agency (MCCSA)

- 4R05-40987 Copiah County Human Resource Agency (CCHRA)
- 4R05-40995 Hollandale Elizabeth Glen Allan (HEGA)
- 4R05-41024 Mississippi Valley State University Mass Transit (MVSU)
- 4R05-41030 SMART Starkville-MSU Area Rapid Transit (SMART)
- 4R05-41039 Northeast Mississippi Community Services (NEMS)
- 4R05-41044 Community Development Inc. (CDI)
- 4R05-41051 Five County Child Development Program, Inc. (FCCD)
- 4R05-41052 City of Oxford (COX)
- 4R05-41096 Claiborne County Human Resource Agency (CCHRA)
- 4R05-41121 Natchez Transit System (NTS)
- 4R05-41183 Aaron E. Henry Community Health Services Center, In (AHCHSC)
- 4R05-41192 Bolivar County Council On Aging, Inc. (BCCA)
- 4R05-44928 DJ Transit, Inc.
- 4R06-40222 Wake County DSS (TRACS)
- 4R06-40913 Graham County (Graham County Transit)
- 4R06-40915 Duplin County (Duplin County Transportation)
- 4R06-40918 Wilkes Transportation Authority (Wilkes Transportation Authority (WTA))
- 4R06-40921 Randolph County Senior Adult Association Inc. (Regional Coordinated Area Transp System (RCATS))
- 4R06-40929 Rockingham County Council on Aging (Rockingham Public Access Transportation)
- 4R06-40933 Sampson County (Sampson Area Transit)
- 4R06-40934 Polk County Transportation Authority
- 4R06-40938 Pender Adult Services, Inc.
- 4R06-40942 Lincoln County (TLC)

- 4R06-40943 Johnston Co. Council on Aging Inc. (Johnston Co. Area Transit Services (JCATS))
- 4R06-40944 Carteret County (Carteret County Area Transp. System)
- 4R06-40947 Gates County (Gates County Inter-Regional Transportation System)
- 4R06-40959 Washington County (Riverlight Transit)
- 4R06-40976 Madison County Transportation Authority (Madison County Transportation)
- 4R06-40983 Rutherford County (Rutherford County Transit)
- 4R06-40990 Martin County (Martin County Transit)
- 4R06-40993 Wilson County (Wilson County Transportation Services)
- 4R06-40996 Caswell County (Caswell Division of Transportation (CDOT))
- 4R06-41004 Chatham Transit Network (Chatham County Network (CTN))
- 4R06-41010 Person County (Person Area Transportation Services)
- 4R06-41028 Scotland County (Scotland County Area Transit)
- 4R06-41029 Ashe County Transportation Authority Inc (ACTA)
- 4R06-41031 Greene County (Greene County Transportation)
- 4R06-41034 Beaufort County Developmental Center, Inc. (Beaufort Area Transit System (BATS))
- 4R06-41038 Hyde County Private Non-Profit Transp. Corp. Inc. (Hyde County Transit)
- 4R06-41043 Mitchell County Transportation Authority
- 4R06-41045 Dare County (Dare County Transportation System)
- 4R06-41048 Kerr Area Transportation Authority (Kerr Area Rural Transp. System (KARTS))
- 4R06-41058 Brunswick Transit System Inc. (BTS)
- 4R06-41064 Moore County (MCTS)
- 4R06-41066 Swain County Focal Point on Aging Inc
- 4R06-41069 Cherokee County (Cherokee County Transit)

```
4R06-41082 Transp. Administration of Cleveland County. Inc (TACC)
4R06-41111 Albemarle Regional Health Services (Inter-County Public Transp. Authority
(ICPTA))
4R06-41113 Anson County (Anson County Transportation System)
4R06-41115 Transylvania County (TRANSPORT)
4R06-41119 Harnett County (Harnett Area Rural Transit System (HARTS))
4R06-41124 Richmond Interagency Transportation Inc. (Area of Richmond Transit)
4R06-41127 AppalCart
4R06-41130 Avery County Transportation Authority
4R06-41131 Choanoke Public Transportation Authority (CPTA)
4R06-41134 Yadkin Valley Economic Development District, Inc. (YVEDDI)
4R06-41137 Alleghany County (Alleghany in Motion)
4R06-41143 Yancey County Transportation Authority
4R06-41150 Lee County (County of Lee Transit System (COLTS))
4R06-41160 Clay County (Clay County Transportation)
4R06-41162 Lenoir County (Lenoir County Transportation)
4R06-41166 Bladen County (Bladen Area Rural Transp. System (BARTS))
4R06-41167 Jackson County (Jackson County Transit)
4R06-41172 Columbus County (Columbus County Transportation)
4R06-41181 Stanly County (Stanly County Transportation)
4R06-41187 Robeson County (South East Area Transit System (SEATS))
4R06-41191 Macon County (Macon Area Transit Services)
4R06-44931 City of Wilson, NC
4R07-40952 Williamsburg County Transit System
4R07-40974 Bamberg County Office On Aging
```

- 4R07-40988 Edgefield County Senior Citizens Council
- 4R07-41002 Generations Unlimited
- 4R07-41003 Fairfield County Transit System
- 4R07-41022 Newberry County Council on Aging
- 4R07-41042 McCormick County Senior Center
- 4R07-41092 Lowcountry Regional Transportation Authority
- 4R07-41146 Senior Services Incorporated of Chester County
- 4R07-41174 City of Seneca
- 4R07-44933 York County Access
- 4R08-40950 First Tennessee Human Resource Agency
- 4R08-40954 South Central Tennessee Development District
- 4R08-40978 Upper-Cumberland Human Resource Agency
- 4R08-40989 Southeast Tennessee Human Resource Agency-Rural Division (SETHRA)
- 4R08-41020 Delta Human Resource Agency
- 4R08-41102 City of Gatlinburg
- 4R08-41106 Northwest Tennessee Human Resource Agency
- 4R08-41136 Pigeon Forge Fun Time Trolleys (PFFFT)
- 4R08-41151 Southwest Human Resource Agency
- 4R09-40958 Orocovis
- 4R09-40981 Adjuntas
- 4R09-40991 Utuado
- 4R09-41005 Barranquitas
- 4R09-41182 Comerio
- 5R01-50219 City of Ottawa
- 5R01-50221 Bond County

5R01-50223 CRIS Rural Mass Transit District

5R01-50232 City of Macomb

5R01-50234 Carroll County

5R01-50237 Rock Island County

5R01-50250 Lee County

5R01-50252 Macoupin County

5R01-50253 Grundy County

5R01-50258 City of Quincy

5R01-50263 Bureau County

5R01-50269 Champaign County

5R01-50283 Warren County

5R01-50296 Cass County

5R01-50301 Henry County

5R01-50304 Fulton County

5R01-50312 Peoria County

5R01-50315 Shawnee Mass Transit District (SMART)

5R01-50327 South Central Illinois Mass Transit District

5R01-50328 Kankakee County

5R01-50329 Woodford County

5R01-50338 McLean County

5R01-50339 Monroe Randolph Transit District

5R01-50345 Effingham County

5R01-50352 Kendall County

5R01-50364 Jo Daviess County

5R01-50385 Hancock County (HCPT (Hancock County Public Transportation))

5R01-50411 Logan County

5R01-50412 City of Freeport

5R01-50414 West Central Mass Transit District

5R01-50420 Tazewell County

5R01-50425 Piatt County

5R01-50447 Coles County

5R01-50458 Whiteside County (WCSC (Whiteside County Senior Center))

5R01-50496 Shelby County

5R01-50502 City of Galesburg

5R01-50508 Stark County

5R01-55307 Sangamon County (SMART)

5R02-50230 Boone County Senior services, Inc.

5R02-50246 Marshall County Board of Commissioners

5R02-50248 Steuben County Council on Aging

5R02-50249 City of Richmond

5R02-50254 MITCHELL TRANSIT

5R02-50256 Johnson Co. Board of Commissioners

5R02-50272 Madison County

5R02-50276 SIDC RIDE SOLUTION

5R02-50280 Rush County Senior Citiens Services

5R02-50281 Cass Area Transit

5R02-50289 KOSCIUSKO AREA BUS SERVICE (KABS)

5R02-50302 City of Washington (Washington Transit)

5R02-50305 LaGrange County Council on Aging (LCAT)

5R02-50307 Lifestream Services, Inc.

| Transit Folioc. 2011 Report Four Garminary |
|--|
| 5R02-50308 MONROE COUNTY RURAL TRANSIT |
| 5R02-50324 Lifetime Resources, Inc. (CATCH-A-RIDE) |
| 5R02-50330 DeKalb County Council on Aging |
| 5R02-50342 LINK Hendricks County / Morgan County Connect |
| 5R02-50347 SOUTHERN INDIANA TRANSIT SYSTEM |
| 5R02-50351 Hamilton County Express Public Transit (HCE) |
| 5R02-50354 Huntingburg Transit System |
| 5R02-50358 NEW CASTLE COMMUNITY TRANSIT SYSTEM |
| 5R02-50361 Huntington cOUNTY cOUNCIL ON aGING |
| 5R02-50365 Town of Waveland |
| 5R02-50387 Union County Transit |
| 5R02-50389 Orange County Transit |
| 5R02-50392 VAN-GO |
| 5R02-50399 Fayette Community on Aging & Aged, Inc. |
| 5R02-50403 Wells County Council on Aging (WCCOA) |
| 5R02-50407 Transit Authority of Stone City (TASC) |
| 5R02-50422 NOBLE Co. Council on Aging |
| 5R02-50441 WABASH COUNTY TRANSIT |
| 5R02-50444 WHITE COUNTY PUBLIC TRANSIT |
| 5R02-50454 Y MIAMI GO |
| 5R02-50468 Whitley County Transit |
| 5R02-50483 Franklin County Public Transportation |
| 5R02-50484 Fulton County Council on Aging |

5R02-50485 City of Marion (Marion Transit)

5R02-50493 Area 7 Agency on Aging - Vigo Co.

5R02-50499 Clinton County Commissioners

5R02-50501 City of Seymour

5R02-55310 Kankakee-Iroquois Regional Planning Commission

5R03-50217 losco Transit Corporation (ITC)

5R03-50224 Caro Transit Authority (CTA)

5R03-50225 Arenac County/Bay Service

5R03-50227 Shiawassee Area Transportation Agency (SATA)

5R03-50233 Thunderbay Transportation Authority

5R03-50240 Schoolcraft County Public Transportation

5R03-50241 Eastern Upper Peninsula Transportation Authority (EUPTA)

5R03-50242 Roscommon County Transportation Authority

5R03-50243 Buchanan Dial-A-Ride

5R03-50244 Isabella County Transportation Commission (ICTC)

5R03-50260 Eaton County Transportation Authority (EATRAN)

5R03-50265 Marshall, City of

5R03-50268 Hillsdale Dial-A-Ride

5R03-50282 Kalkaska Public Transit Authority (KPTA)

5R03-50285 Straits Regional Ride

5R03-50310 Cass County Transportation Authority

5R03-50313 Charlevoix County Public Transportation (CCPT)

5R03-50314 Clinton Area Transit System

5R03-50323 Adrian Dial-A-Ride

5R03-50335 Greater Lapeer Transportation Authority (GLTA)

5R03-50337 Branch Area Transit Authority

5R03-50340 Otsego County Board of Commissioners

5R03-50344 Ogemaw County Public Transportation

5R03-50346 Sanilac County Board of Commissioners

5R03-50355 Barry County Transit

5R03-50356 Delta Area Transit Authority (DATA)

5R03-50369 Manistee County Transportation, Inc.

5R03-50370 Huron Transit Corporation (TAT)

5R03-50371 Ontonagon County Public Transit (ONTRAN)

5R03-50374 Cadillac/Wexford Transit Authority (CWTA)

5R03-50383 Van Buren Public Transit

5R03-50386 Houghton Motor Transit Line

5R03-50395 Gladwin City/County Transit (GCCT)

5R03-50398 Belding-Dial-A-Ride

5R03-50404 Greenville Transit

5R03-50408 Hancock, City of

5R03-50413 Bay Area Transportation Authority (BATA)

5R03-50416 Mecosta Osceola Transit Authority (MOTA)

5R03-50427 Marquette County Transit Authority (MARQ-TRAN)

5R03-50436 St. Joseph County Transportation Authority

5R03-50437 Big Rapids Dial-A-Ride

5R03-50452 Antrim County Transportation (ACT)

5R03-50453 Clare County Transit Corporation (CCTC)

5R03-50455 Gogebic County Transit (GCT)

5R03-50456 Allegan County Transportation Services

5R03-50457 Benzie Transportation Authority

5R03-50459 Ludington Mass Transportation Authority (LMTA)

5R03-50463 Berrien County Public Transportation

5R03-50473 Lenawee Transportation Corporation

5R03-50476 Yates Township Transportation System

5R03-50487 Sault Sainte Marie, City of

5R03-50492 Alma-Dial-A-Ride

5R03-50494 Dowagiac Dial-A--Ride (DART)

5R03-50495 Interurban Transit Authority

5R03-50503 Crawford County Transportation Authority

5R03-50511 ALTRAN Transit Authority (ALTRAN)

5R03-50514 Ionia Dial-A-Ride

5R04-50228 Steele County Area Transit (SCAT)

5R04-50231 Rainbow Rider Transit Board

5R04-50236 AMCAT Joint Powers Board (AMCAT)

5R04-50245 Granite Falls, City of

5R04-50259 Stewartville, City of

5R04-50261 Roseau County Committee on Aging

5R04-50262 Morris, City of

5R04-50264 Isanti County

5R04-50267 Lincoln County

5R04-50273 Ecumen dba/Meeker County Public Transit

5R04-50297 Kanabec County

5R04-50306 Martin County

5R04-50311 Kandiyohi Area Transit Joint Powers Board (KAT)

5R04-50320 RiverRider Public Transit System

5R04-50321 Vine Faith in Action, Inc.

5R04-50322 Brainerd, City of

5R04-50325 Saint Peter, City of

5R04-50331 Mahnomen County Human Services

5R04-50332 Hibbing, City of

5R04-50334 Prairie Five CAC, Inc.

5R04-50349 Winona, City of

5R04-50353 Tri-Valley Opportunity Council, Inc.

5R04-50373 Murray County

5R04-50378 Faribault County

5R04-50379 Becker County Transit

5R04-50384 Brown County Family Services

5R04-50394 Trailblazer Joint Powers Board

5R04-50397 Hubbard County

5R04-50417 Renville County

5R04-50428 SEMCAC (SEMCAC)

5R04-50430 Fosston, City of

5R04-50446 Wadena County Social Services

5R04-50448 Watonwan County (TMT)

5R04-50450 Cedar Valley Services, Inc.

5R04-50451 Benson, City of

5R04-50460 Le Sueur, City of

5R04-50467 Pine River, City of

5R04-50471 Southwestern MN Opportunity Council, Inc. (SMOC)

5R04-50474 Tri-County Action Program, Inc. (Tri-CAP)

5R04-50477 Western Community Action, Inc.

5R04-50479 Pipestone County

5R04-50489 Paul Bunyan Transit

5R04-50504 Productive Alternatives

5R04-50510 Three Rivers Community Action, Inc.

5R04-50512 Rock County

5R04-50520 Arrowhead Economic Opportunity Agency, Inc.

5R05-50164 Sandusky Transit System

5R05-50255 Carroll County Transit

5R05-50275 Knox Area Transit (MOTA)

5R05-50278 Athens Transit

5R05-50284 Champaign Transit System

5R05-50292 Bowling Green Transit

5R05-50293 Monroe County Public Transportation

5R05-50298 Ottawa County Transportation Agency (OCTA)

5R05-50316 Wilmington City Cab Service

5R05-50326 Geauga County Transit

5R05-50341 South East Area Transit (SEAT)

5R05-50343 Perry County Transit (PCT)

5R05-50362 Huron County Transit

5R05-50363 Scioto County/Access Scioto County

5R05-50377 Hancock Area Transportation Services

5R05-50382 Ashland Public Transit

5R05-50388 Marion Area Transit (MAT)

5R05-50390 Ashtabula County Transportation System

5R05-50406 Lancaster Public Transit System (LPTS)

5R05-50410 Fayette County Transportation Program

5R05-50415 Greenville Transit System

5R05-50421 Morgan County Transit

5R05-50424 Transportation for Logan County (TLC)

5R05-50429 Chillicothe Transit System

5R05-50433 Transportation Resources For Independent People of (TRIPS)

5R05-50434 Pickaway Area Rural Transit (PICCA)

5R05-50438 Logan Transit System

5R05-50440 Seneca County Agency Transportation (SCAT)

5R05-50462 Harrison County Rural Transit (HCRT)

5R05-50464 Pike County/Community Action Transit System (CATS)

5R05-50481 Columbiana County/Community Action Rural Transit S (CARTS)

5R05-50497 Shelby Public Transit

5R05-50509 Crawford County Transportation Program (CCTP)

5R06-50218 City of Rice Lake

5R06-50220 City of Shawano

5R06-50226 Dunn County Transit

5R06-50229 City of Richland Center

5R06-50235 City of Monroe

5R06-50239 City of Black River Falls

5R06-50257 City of Marshfield

5R06-50266 City of Viroqua

5R06-50277 Village of Plover

5R06-50286 Grant County

5R06-50290 City of Ripon

5R06-50291 Village of Prairie du Sac

5R06-50295 Rusk County

5R06-50303 City of River Falls

5R06-50309 City of Neillsville

5R06-50318 City of Baraboo

5R06-50319 City of Watertown

5R06-50336 City of Waupaca

5R06-50350 City of Waupun

5R06-50359 City of Stevens Point

5R06-50360 City of New Richmond

5R06-50366 Door County Transit

5R06-50375 City of Whitewater

5R06-50391 City of Edgerton

5R06-50396 City of Jefferson

5R06-50400 City of Fort Atkinson

5R06-50401 Bay Area Rural Transit

5R06-50405 City of Wisconsin Rapids

5R06-50409 Clintonville Transit Commission

5R06-50418 City of Tomah

5R06-50431 City of Platteville

5R06-50432 County of Kenosha

5R06-50435 City of Lake Mills

5R06-50442 County of La Crosse

5R06-50449 County of Sauk

5R06-50461 City of Manitowoc

5R06-50466 City of Beaver Dam

5R06-50470 City of Portage

5R06-50478 City of Marinette

5R06-50482 City of Prairie du Chien

5R06-50490 City of Reedsburg

5R06-50491 City of Medford

5R06-50500 City of Rhinelander

5R06-50505 City of Merrill

5R06-50506 City of Berlin

5R06-50507 Sawyer County Health & Human Services

5R06-50513 City of Mauston

6R01-60136 Mid-Delta Transit

6R01-60140 Southeast Arkansas Transit

6R01-60161 Eureka Springs Transit

6R01-60189 North Arkansas Transportation Service

6R01-60204 North East Arkansas Transit

6R01-60246 Central Arkansas Development Council

6R01-60250 Black River Area Development (BRAD)

6R01-60257 Western Transit System

6R02-60135 Pointe Coupee Council on Aging

6R02-60154 Red River Council on Aging

6R02-60163 Jefferson Davis Council on Aging

6R02-60164 City of DeRidder/Beauregard Transit

6R02-60168 Washington Parish Council on Aging

6R02-60169 Evangeline Council on Aging

- 6R02-60180 East Feliciana Council on Aging
- 6R02-60194 Webster Parish Police Jury- OCS
- 6R02-60195 St Martin Council on Aging
- 6R02-60196 Tangipahoa Voluntary Council on Aging
- 6R02-60198 Calcasieu Office of Community Services
- 6R02-60199 St Mary Community Action Committee Assoc
- 6R02-60200 Livingston Council on Aging
- 6R02-60207 Assumption Parish Council on Aging (ACOA)
- 6R02-60209 Caldwell Parish Council on Aging
- 6R02-60211 Vermilion Council on Aging
- 6R02-60217 West Ouachita Senior Center
- 6R02-60222 St. James Dept of Human Resource
- 6R02-60229 Humanitarian Enterprises of Lincoln Parish
- 6R02-60231 St. Landry Parish Community Action Agency
- 6R02-60232 Terrebonne Council on Aging
- 6R02-60234 Claiborne Parish Police Jury OCS
- 6R02-60235 Cameron Council on Aging, Inc.
- 6R02-60247 Avoyelles Council on Aging
- 6R02-60249 Allen Council on Aging
- 6R02-60251 Bienville Council on Aging
- 6R02-60261 Desoto Council on Aging
- 6R02-60263 Vernon Council on Aging
- 6R02-66267 Iberville Sheriff's Office
- 6R02-66268 Madison Voluntary Council on Aging
- 6R03-60138 North Central Regional Transit District (NCRTD)

6R03-60148 Village of Milan

6R03-60151 Grant County

6R03-60157 City of Socorro

6R03-60167 City of Roswell

6R03-60184 City of Carlsbad (CMTS)

6R03-60190 City of Hobbs

6R03-60206 Zia Therapy Center, Inc. (ZTranz)

6R03-60215 Incorporated County of Los Alamos (ACT)

6R03-60223 Hatch Area Medical Center Foundation

6R03-60224 The Community Pantry

6R03-60225 City of Clovis (CATS)

6R03-60236 City of Las Vegas (MCE)

6R03-60237 Town of Red River

6R03-60240 Town of Taos

6R03-60244 Golden Spread Rural Frontier Coalition (RFE)

6R03-60252 City of Ruidoso Downs (LCT)

6R03-60253 City of Portales (PATS)

6R04-60146 United Community Action Program, Inc. (Cimmaron Public Transit System CPTS)

6R04-60150 Pontotoc County Public Transit Authority (Call-A-Ride Public Transit System CAR)

6R04-60160 OSU-Stillwater Community Transit (OSU THE BUS)

6R04-60165 Community Action Development Corporation (Red River Transit (RED))

6R04-60172 KI BOIS Community Action Foundation, Inc. (KI BOIS Area Transit KATS)

- 6R04-60181 City of Guymon (The Ride GT)
- 6R04-60183 Delta Community Action Foundation, Inc. (Delta Public Transit Delta)
- 6R04-60191 Little Dixie Community Action Agency, Inc. (Little Dixie Transit LITTLE)
- 6R04-60193 Town of Beaver (Beaver City Transit BCT)
- 6R04-60203 Muskogee County Public Transit Authority (Muskogee County Transit MCT)
- 6R04-60205 Inca Community Services, Inc. (JAMM Transit JAMM)
- 6R04-60214 Logan County Historical Society, Inc, dba First Capital Trolley (FIRST)
- 6R04-60220 Washita Valley Community Action Council (Washita Valley Transit WVT)
- 6R04-60226 Northern Oklahoma Development Authority (Cherokee Strip Transit CST)
- 6R04-60227 Enid Public Transportation Authority (The Transit Enid)
- 6R04-60233 Southwest Oklahoma Community Action Group, Inc. (Southwest Transit SW)
- 6R04-60258 Big Five Community Services, Inc. (Southern Oklahoma Rural Tansportation System SORTS)
- 6R04-60259 Central Oklahoma Community Action Agency (Central Oklahoma Transit System COTS)
- 6R04-60266 Grand Gateway EDA/ Pelivan
- 6R05-60142 Heart of Texas Council of Governments (HOTCOG)
- 6R05-60143 Rolling Plains Management Corporation / SHARP Lines
- 6R05-60145 Ark-Tex Council of Governments (ATCOG TRAX)
- 6R05-60147 Kleberg County Human Services (Paisano Express)
- 6R05-60152 City of Del Rio Transportation
- 6R05-60155 South East Texas Regional Planning Commission (SETRPC)
- 6R05-60158 Community Action Council of South Texas (CACST)
- 6R05-60159 South Plains Community Action Association, Inc. (SPARTAN)

6R05-60173 City of South Padre Island (The Wave)

6R05-60175 Rural Economic Assistance League, Inc. (REAL)

6R05-60176 Senior Center Resources and Public Transit, Inc. (SCRPT)

6R05-60179 El Paso County

6R05-60185 Webb County Community Action Agency

6R05-60186 East Texas Council of Governments

6R05-60192 Panhandle Community Services

6R05-60202 Aspermont Small Business Development Center, Inc.

6R05-60238 Colorado Valley Transit District

6R05-60243 West Texas Opportunities, Inc. (TRAX, WTO)

6R05-60256 Southwest Area Regional Transit District (SARTD)

6R05-60260 Community Services, Inc. (CSI)

6R05-60262 Central Texas Rural Transit District (CARR)

6R05-60264 The Transit System, Inc.

6R05-66271 Capital Area Rural Transportation System (CARTS - RURAL)

7R01-70064 Iowa Northland Regional Council of Governments (RTC)

7R01-70066 Heart of Iowa Regional Transit Agency (HIRTA)

7R01-70092 Marshalltown Municipal Transit (MMT)

7R01-70101 City of Muscatine (MuscaBus)

7R01-70108 Doger Area Rapids Transit, City of Fort Dodge (DART)

7R01-70111 Burlington Urban Service (BUS)

7R01-70118 Ottumwa Transit (OTA)

7R01-70129 Siouxland Regional Transit System (SRTS)

7R01-70136 Delaware, Dubuque & Jackson County Regional Transi (RTA)

7R01-70138 East Central Iowa Council of Governments (ECIT)

7R01-70173 Clinton Municipal Transit Administration (Clinton MTA)

7R01-70185 North Iowa Area Council of Governments (NIARTS)

7R01-70195 Northeast Iowa Community Action Corporation (NEICAT)

7R01-70217 Southern Iowa Regional Planning Comm/SEIBUS (SEIBUS)

7R01-70219 Region Six Planning Commission/PeopleRides (PeopleRides)

7R01-70221 Southern Iowa Trolley (SIT)

7R01-70224 Region XII Council of Governments/WITS (WITS)

7R01-70240 Regional Transit Authority/RIDES (RIDES)

7R01-70242 10-15 Regional Transit Agency

7R01-70256 MIDAS Council of Governments (MIDAS)

7R01-70258 Southwest Iowa Planning Council /SW Iowa Transit (SWITA)

7R01-70260 City of Mason City (MTC)

7R02-70060 Developmental Services of Northwest Kansas, Inc.

7R02-70062 Thomas County

7R02-70068 Concordia Senior Citizen Center

7R02-70070 Finney County Committee on Aging, Inc. (Finney County Transit)

7R02-70072 Morris County Transportation (formerly Morris Co Senior Citizens

7R02-70077 Stevens County Health Department

7R02-70078 Southeast Kansas Community Action Program (SEK-CAP)

7R02-70080 City of Abilene

7R02-70084 Norton County Senior Citizens

7R02-70086 Rush County Public Transportation

7R02-70087 Lincoln County Public Transportation

7R02-70088 Rooks County Transportation Service

7R02-70089 City of Bonner Springs (Tiblow Transit)

7R02-70093 City of Anthony

7R02-70094 City of Wakeeney Transportation Bus

7R02-70096 Linn County

7R02-70097 Bourbon County Senior Citizens, Inc.

7R02-70102 Decatur County Transportation Bus

7R02-70103 Jefferson County Service Organization

7R02-70105 City of Smith Center

7R02-70109 Osage County Council on Aging

7R02-70115 Hoisington Commission on Aging/City of Hoisington

7R02-70120 Herington Hilltop Community Center

7R02-70122 Pottawatomie County

7R02-70123 City of Great Bend/Commission on Aging

7R02-70132 Doniphan County

7R02-70135 Tri-Valley Developmental Services

7R02-70137 Sunflower Diversified Services

7R02-70139 City of Dodge City

7R02-70141 Pratt County RSVP

7R02-70142 Doniphan County Services and Workskills (DCSW)

7R02-70144 Chase County

7R02-70145 OCCK, Inc.

7R02-70146 Ottawa County Transportation

7R02-70157 Hamilton County VIP's, Inc.

7R02-70158 Elk County

7R02-70163 Paola Senior Citizen Center, Inc. (PSC)

7R02-70167 Ellsworth County Council on Aging

7R02-70171 City of Wilson

7R02-70174 Elm Acres Youth and Family Services

7R02-70178 City of Paola/Lakemary Center

7R02-70179 McPherson County Council on Aging (MCCCA)

7R02-70180 Reno County Public Transportation (RCAT)

7R02-70184 Louisburg Area Senior Citizens, Inc.

7R02-70186 Greenwood County Council on Aging

7R02-70187 Twin Rivers Developmental Supports, Inc.

7R02-70191 City of Phillipsburg

7R02-70196 Republic County Transportation

7R02-70197 Lane County Transportation

7R02-70199 Logan County Hospital

7R02-70201 Independence, Inc.

7R02-70204 Anderson County Council on Aging

7R02-70206 Kingman County Council on Aging

7R02-70207 Twin Valley Developmental Services

7R02-70208 Marshall County Agency on Aging

7R02-70209 Four County Mental Health, Inc.

7R02-70210 Rice County Council on Aging

7R02-70213 Nemaha County Transit

7R02-70215 City of Goodland

7R02-70218 Wabaunsee County General Public Transportation

7R02-70222 Coffey County Transportation

7R02-70225 Franklin County Aging Services

7R02-70226 Class LTD

7R02-70227 City of Liberal

7R02-70228 Harper County Department on Aging

7R02-70231 Leavenworth County Council on Aging (COA)

7R02-70235 Cowley County Council on Aging, Inc. (CCCOA)

7R02-70238 Harvey County Department on Aging

7R02-70239 Senior Services of Southeast Kansas, Inc.

7R02-70241 City of Russell

7R02-70245 Community Senior Service Center

7R02-70248 Lyon County Area Transportation (LCAT)

7R02-70250 Clay County Task Force

7R02-70255 Solomon Valley Transportation, Inc.

7R02-70259 Futures Unlimited

7R02-70266 City of Kingman

7R02-70267 Project Concern

7R02-70268 Gove County Medical Center (GCMC)

7R02-77076 Rawlins County

7R03-70063 Dunklin County Transit Service, Inc.

7R03-70067 City of Bloomfield

7R03-70085 City of Mount Vernon

7R03-70090 Stoddard County Transit Services, Inc.

7R03-70091 Southeast Missouri Transportation, Inc. (SMTS, Inc.)

7R03-70099 Licking Bridge Builders Senior Center

7R03-70106 Ray County Transportation, Inc.

7R03-70114 Ripley County Transit, Inc.

7R03-70133 OATS, Inc.

7R03-70134 City of Nevada

7R03-70140 Mississippi County Transit System, Inc.

7R03-70147 City of New Madrid

7R03-70152 City of Carthage

7R03-70155 City of West Plains

7R03-70162 City of Excelsior Springs

7R03-70165 City of Houston (Houston Shuttle)

7R03-70168 Scott County Transit System, Inc.

7R03-70177 City of El Dorado Springs

7R03-70189 City of Clinton

7R03-70211 City of Lamar (T.A.T.S.)

7R03-70249 Franklin County Transportation Council, Inc.

7R03-70257 Macon Area Chamber of Commerce

7R03-70263 SERVE, Inc. (SERVE CALTRAN, Inc.)

7R04-70058 Sheridan County Public Transit

7R04-70061 Rock County Senior Center

7R04-70069 Schuyler

7R04-70073 Midland Area Agency

7R04-70074 City Of Sidney

7R04-70076 Blue River AAA

7R04-70079 Grant County

7R04-70081 Mid-Nebraska Community Action (RYDE)

7R04-70095 Fullerton Area Senior Center

7R04-70098 Guide Rock

7R04-70100 Hitch & Hay Public Transit

7R04-70104 Southeast Nebraska Community Action Partnership

7R04-70107 Box Butte Co

7R04-70110 Chappell Senior Center

7R04-70112 Southeast Nebraska Community Action Partnership

7R04-70113 Commmunity Memorial Health Center Burwell

7R04-70119 City of Broken Bow

7R04-70121 Butler County Senior Service Program

7R04-70124 Oakland Heights

7R04-70125 City of Neligh

7R04-70126 Perkins County Public Transit

7R04-70127 Ogallala Transit System

7R04-70128 Chase County

7R04-70130 Valley County Hospital

7R04-70143 Hooker Co

7R04-70148 Saline County Area Transit (SCAT)

7R04-70153 City of North Platte

7R04-70156 Community Concern

7R04-70159 Webster County Public Transit

7R04-70160 Eastern Nebraska

7R04-70164 Lancaster Co Rural Transit

7R04-70181 City Of Tecumseh

7R04-70182 Phelps County Senior Citizen

7R04-70183 Scotts Bluff Public Transit

7R04-70188 City of Fremont

7R04-70190 Atkinson Senior Center

7R04-70192 Loup City

7R04-70193 City of Plainview Handivan

7R04-70194 Cambridge Memorial Hospital

7R04-70198 Harlan Co. Public Transit

7R04-70200 Kimball/Banner Extension Service

7R04-70202 Wolf Memorial Good Samaritan Center

7R04-70203 Morrill County Handi Bus

7R04-70205 Fillmore County

7R04-70212 Cedar County Transit

7R04-70214 City of Columbus Transit

7R04-70216 Avera Creighton Hospital

7R04-70220 Avera St. Anthony's Hospital

7R04-70223 Senior Information Center York

7R04-70230 Wakefield Senior Center

7R04-70232 City Of McCook Public Transit

7R04-70233 Wayne Public Transit

7R04-70234 Central City

7R04-70237 Community Senior Center

7R04-70244 City of Benkelman

7R04-70246 Seward County Handibus

7R04-70247 City of Crawford

7R04-70253 Saunders County Transportation

7R04-70265 City of Chadron

8R01-80115 Prowers County

8R01-80118 Wet Mountain Valley Community Service Inc.

- 8R01-80150 Gunnison Valley Transportation Authority
 8R01-80155 Eagle County Regional Transportation Authority
- 8R01-80159 Mountain Express
- 8R01-80161 Summit County Board of Community Commissioners
- 8R01-80162 East Central Council of Local Governments
- 8R01-80168 Dolores County Senior Services
- 8R01-80170 Town of Breckenridge
- 8R01-80186 City of Steamboat Springs
- 8R01-80189 Southern Ute Community Action Program
- 8R01-80201 Montezuma Senior Services
- 8R01-80206 City of Durango
- 8R01-80221 Northeast Colorado Association of Local Government
- 8R01-80225 City of La Junta
- 8R01-80227 Huerfano/Las Animas Council of Governments
- 8R01-80237 Neighbor to Neighbor Volunteers
- 8R01-80256 Town of Mountain Village
- 8R01-80258 City of Glenwood Springs
- 8R01-80263 Town of Snowmass Village
- 8R01-80267 Senior Resource Development Agency, Pueblo, Inc.
- 8R01-80274 The Canyon City Golden Age Council, Inc
- 8R01-80275 City of Cripple Creek
- 8R01-80285 Special Transit/changed name to Via Mobility in May 2012
- 8R01-80289 Roaring Fork Transportation Authority (RFTA)
- 8R01-80292 Seniors' Resource Center, Inc
- 8R01-88214 San Miguel County

- 8R01-88215 Montrose County Seniors
- 8R02-80117 Garfield County Council on Aging
- 8R02-80134 Liberty County Council on Aging (Liberty County Transit)
- 8R02-80135 Carter County
- 8R02-80137 Helena Area Transit Service (HATS)
- 8R02-80139 Rosebud Community Hospital
- 8R02-80142 Ravalli County Council on Aging
- 8R02-80144 Liberty Place, Inc. (Whitehall PublicTransportation)
- 8R02-80164 Sanders County Council on Aging
- 8R02-80166 Urban Transportation District of Dawson County
- 8R02-80167 Powder River County
- 8R02-80169 Toole County
- 8R02-80172 Lincoln County Transportation Service, Inc.
- 8R02-80173 Mineral County Pioneer Council, Inc.
- 8R02-80174 Butte Silver Bow Transit
- 8R02-80176 Toole County dba Northern Transit Interlocal (NTI)
- 8R02-80183 Valley County Transit
- 8R02-80184 Lake County Council on Aging
- 8R02-80200 Missoula Ravalli Transportation Management Association
- 8R02-80204 Opportunity Link
- 8R02-80205 Daniels Memorial Healthcare Foundation
- 8R02-80220 Flathead Area IX Agency on Aging
- 8R02-80224 Phillips Transit Authority
- 8R02-80235 Human Resource Development Council District IX, Inc.
- 8R02-80236 Fergus County Council on Aging

8R02-80254 Glen-wood, Inc.

8R02-80255 Big Sky Transportation District (Skyline)

8R02-80259 Richland County

8R02-80262 City of Laurel

8R02-80269 West Yellowstone Foundation, Inc.

8R03-80114 Stark County Council on Aging / Elder Care

8R03-80122 Devils Lake Transit (Senior Meals & Services)

8R03-80124 James River Senior Citizens Center, Inc.

8R03-80125 South Central Adult Services

8R03-80129 Pembina County Meals and Transportation

8R03-80130 Dickey County Senior Citizens (Dickey County Transportation)

8R03-80152 Nutrition United

8R03-80160 Williston Council for the Aging

8R03-80196 Kenmare Wheels & Meals

8R03-80228 Kidder-Emmons County Senior Services

8R03-80233 Cavalier County Senior Meals & Services

8R03-80238 West River Transit

8R03-80249 Benson County Transportation

8R03-80250 Nelson County Council On Aging

8R03-80261 Can-Do Transportation

8R03-80268 Southwest Transportation Services (Southwest Transit)

8R03-80270 Golden Valley/Billings County Council On Aging

8R03-80290 Hazen Busing Project

8R03-80296 Walsh County Transportation Program

8R03-80302 Souris Basin Transit

8R03-80303 City of Minot

8R04-70129 Siouxland Regional Transit System (SRTS)

8R04-80112 SESDAC, Inc dba Vermillion Public Transit

8R04-80116 City of Mitchell - Palace Transit

8R04-80126 City of Aberdeen - Aberdeen Ride Line

8R04-80153 People's Transit

8R04-80154 City of Brandon - Brandon City Transit

8R04-80156 Sanborn County - Sanborn County Transit

8R04-80158 City of Dell Rapids - Dell Rapids Transit

8R04-80171 CCTS d/b/a River Cities Transit

8R04-80182 Rural Office of Community Services (ROCS)

8R04-80187 Brookings Area Transit Authority (BATA)

8R04-80190 East Dakota Transit, Inc.

8R04-80191 Arrow Transit

8R04-80232 Groton Community Transit, Inc.

8R04-80244 Watertown Area Transit

8R04-80253 West River Transit Authority, Inc.

8R04-80271 Yankton Transit, Inc.

8R04-80282 Inter-Lakes Community Action

8R04-80297 Spink County Public Transit

8R04-80300 Community Transit, Inc.

8R05-80120 South Big Horn Senior Citizens, Inc.

8R05-80121 Fremont County Association of Governments (WRTA)

8R05-80140 University of Wyoming

8R05-80151 Buffalo Senior Center, Inc.

8R05-80163 Senior Activity Center of Campbell County

8R05-80185 Riverton Senior Center

8R05-80188 South Teton Area Rapid Transit (START)

8R05-80193 Senior Citizens Council (Sheridan Mini-Bus)

8R05-80199 North Big Horn Senior Center, Inc.

8R05-80216 Douglas Senior Citizens, Inc.

8R05-80218 Sweetwater Transit Authority Resources (STAR)

8R05-80223 Lander Senior Citizens Center, Inc.

8R05-80287 Goshen County Senior Friendship Center

8R05-80288 Weston County Senior Services

8R06-80248 Cedar Area Transportation Service

8R06-80260 Uintah Basin Association of Governments

8R06-80284 Park City Municipal Corporation

9R01-91001 City of Show Low (FSC)

9R01-91010 City of Cottonwood (Cottonwood Area Transit)

9R01-91016 Helping Hands Agency, Inc. (EXPRESS)

9R01-91037 City of Bullhead (BATS)

9R01-91052 City of Douglas

9R01-91069 Town of Miami (CVC)

9R01-91075 City of Kingman (KART)

9R01-91096 City of Coolidge

9R01-91106 City of Maricopa (COMET)

9R01-91114 City of Benson

9R01-91121 City of Bisbee

9R01-91122 Regional Transportation Authority of Pima County

```
9R01-99419 Yavapai Regional Transit
```

9R02-90216 County of Sacramento Municipal Services Agency Department of Transportation (SacDOT)

9R02-91000 Amador Regional Transit System (ARTS)

9R02-91002 City of Corcoran (CAT (Corcoran Area Transit))

9R02-91005 Madera County (MCC,SR BUS, ESCORT)

9R02-91006 City of Ridgecrest (RTS)

9R02-91007 Fresno County Rural Transit Agency (FCRTA)

9R02-91008 Modoc Transportation Agency (MTA)

"9R02-91009 San Benito County LTA (SBCLTA

)"

9R02-91012 Mountain Area Regional Transit Authority (MARTA)

9R02-91014 City of Rio Vista (Rio Vista Delta Breeze)

9R02-91018 City of Arcata (AMRTS)

9R02-91020 City of Needles (NAT)

9R02-91027 City of Arvin

9R02-91028 City of Solvang (SYVT)

9R02-91032 City of Auburn

9R02-91035 Trinity County (TCDOT)

9R02-91036 Humboldt Transit Authority (HTA)

9R02-91038 Sierra County Transportation Commission (SCTC)

9R02-91040 Clty of Dinuba

9R02-91041 City of Dixon (Readi-Ride)

9R02-91043 City of Guadalupe

9R02-91048 County of Siskiyou (STAGE)

9R02-91053 Lake Transit Authority (LTA)

9R02-91055 Tulare County Area Transit (TCAT)

9R02-91057 Tuolumne County Transit (TCT, TCTA)

9R02-91058 City of Ojai

9R02-91059 Kern Regional Transit

9R02-91062 Eastern Sierra Transit Authority (ESTA)

9R02-91063 Calaveras County Department of Public Works

9R02-91066 City of Taft (TAT (Taft Area Transit))

9R02-91071 City of Chowchilla (CATX, CATLINX)

9R02-91074 City of Tehachapi

9R02-91078 City of Escalon (eTrans)

9R02-91079 City of Woodlake

9R02-91082 Mariposa County Transit

9R02-91088 Glenn Transit Service (GTS)

9R02-91089 Tehama County

9R02-91090 Morongo Basin Transit Authority (MBTA BUS)

9R02-91092 Tahoe Transportation District (TTD)

9R02-91093 City of Eureka dba Eureka Transit Service

9R02-91095 Nevada County Transit Services

9R02-91097 Redwood Coast Transit Authority (RCTA)

9R02-91098 Lassen Transit Service Agency

9R02-91101 Town of Truckee (TOT)

9R02-91110 City of McFarland

9R02-91111 City of California City

9R02-91112 Colusa County Transit Agency

9R02-91116 Alpine County Local Transportation Commission

9R02-91119 Plumas County Transportation Commission (PCTC)

9R02-91120 City of Shafter (Shafter Dial-A-Ride)

9R02-99426 Wasco, City of

9R03-90237 County of Kaua'i - Transportation Agency

9R03-91080 County of Hawaii Mass Transit Agency

9R04-91021 Eureka County Senior Centers

9R04-91022 Lincoln County Transportation

9R04-91023 Humboldt County Senior Center

9R04-91029 Nye County Senior Nutrition

9R04-91031 Mineral County Care and Share

9R04-91061 Elko County

9R04-91064 Douglas Area Rural Transit - DART (DART)

9R04-91072 SNTC-Laughlin

9R04-91077 Northern Nevada HOPES (NNHOPES)

9R04-91092 Tahoe Transportation District (TTD)

9R04-91099 White Pine - Ely Bus

9R04-91100 Southern Nevada Transit Coalition - Boulder Cit (SNTC - Boulder City)

9R04-91103 Churchill Area Regional Transit - CART (CART)

9R04-91107 SNTC-Mesquite

9R04-91113 Lyon County Human Services

9R04-99421 Pershing County Senior Center

9R05-90999 Government of Guam-Guam Regional Transit Authority (GRTA)

9R08-91045 COTA

Intercity Bus Reporting Agencies

0R01-00291 Northwestern Stage Lines

0R01-00304 Salt Lake Express (SLE)

0R02-00283 Valley Retriever Buslines

0R02-00305 Porter Stage Lines

0R02-00325 MTR Western, LLC (North West POINT)

0R02-00326 CAC Transportation

0R02-00356 Oregon Coachways, Inc.

0R02-00362 TAC Transportation (High Desert POINT)

0R02-00395 The Shuttle, Inc. (South West POINT)

0R03-00280 Central Washington Airporter (CWA)

0R03-00289 Heckman Motors, Inc.

0R03-00291 Northwestern Stage Lines

0R03-00397 Central Washington Airporter (Walla Walla, Franklin)

0R04-00379 Interior Alaska Bus Line

1R02-10157 Peter Pan Bus Lines

1R02-10176 Plymouth & Brockton Street Railway Co.

1R03-10147 John T. CYR & Sons, Inc.

1R03-11153 West's Transportation - Intercity Bus

1R04-10135 Concord Coach Lines, Inc.

1R06-60208 Greyhound Lines, Inc.

2R01-20924 Academy Lines, LLC

2R02-20969 Intercity - Adirondack Trailways

2R02-20971 Intercity - Chenango Valley Bus Lines

- 2R02-20974 Intercity First Transit (NCE)
- 2R02-20977 Intercity Passenger Bus NY Trailways
- 2R02-20978 Intercity Pine Hill-Kingston Trailways
- 2R02-20982 Intercity Shortline Hudson Transit
- 2R02-20986 Intercity-Birnie Bus
- 2R02-30979 Intercity Blue Bird Coach Lines
- 2R02-30987 Intercity Fullington Trailways
- 3R03-30173 Bayrunners, Inc.
- 3R03-60208 Greyhound Lines, Inc.
- 3R04-30159 Susquehanna Transit Company
- 3R04-30171 Myers Coach Lines
- 3R04-30191 Carl R. Bieber, Inc.
- 3R04-30987 Intercity Fullington Trailways
- 3R04-60208 Greyhound Lines, Inc.
- 3R05-50188 Baron's Bus Inc.
- 4R01-40973 West Alabama Public Transportation (WAPT)
- 4R01-41135 Capital Motor Lines/ Colonial Trailways
- 4R01-60208 Greyhound Lines, Inc.
- 4R02-40937 RideSolution
- 4R02-60208 Greyhound Lines, Inc.
- 4R03-41001 Southeastern Stages, Inc.
- 4R03-60208 Greyhound Lines, Inc.
- 4R05-40935 Delta Bus Lines (DBL)
- 4R06-41025 Trolley's Inc.
- 4R06-60208 Greyhound Lines, Inc.

4R07-41197 SCDOT Office of Public Transit

5R02-40469 Miller Transportation Bus Services, Inc.

5R02-55309 Barons Bus Inc.

5R03-50419 City of St. Ignace

5R03-50445 Indian Trails Bus Lines

5R04-50238 Blue Earth Blue Sky dba/Land to Air Express

5R04-50274 Jefferson Bus Lines

5R05-50294 Hocking Athens Perry CAC - InterCity

5R06-50274 Jefferson Bus Lines

5R06-50376 Lamers Bus Lines

5R06-50445 Indian Trails Bus Lines

6R01-50274 Jefferson Bus Lines

6R01-60208 Greyhound Lines, Inc.

6R03-60241 Industrial Bus Lines, Inc. DBA All Aboard America

6R05-60208 Greyhound Lines, Inc.

6R05-60230 Autobuses Ejecutivos, LLC

6R05-60241 Industrial Bus Lines, Inc. DBA All Aboard America

6R05-66269 Concho Coaches, Inc.

7R01-50274 Jefferson Bus Lines

7R01-70116 Burlington Stage Lines (Burlington Trailways)

7R02-70243 Village Tours, LLC

7R03-50274 Jefferson Bus Lines

7R03-60208 Greyhound Lines, Inc.

7R03-70116 Burlington Stage Lines (Burlington Trailways)

8R01-60208 Greyhound Lines, Inc.

8R01-70243 Village Tours, LLC

8R01-70269 Black Hills Stage Lines, Inc.

8R03-50274 Jefferson Bus Lines

8R04-50274 Jefferson Bus Lines

8R05-50274 Jefferson Bus Lines

8R05-70269 Black Hills Stage Lines, Inc.

8R05-80277 AllTrans Inc.

8R05-80291 Big Horn Basin Transit Authority

8R06-60208 Greyhound Lines, Inc.

9R02-60208 Greyhound Lines, Inc.

9R04-60208 Greyhound Lines, Inc.

9R04-99420 Silver State Trailways

Tribal Reporting Agencies

00004 Confederated Tribes of the Colville Indian Reservation

00009 Kalispel Tribe of Indians (KTI)

00010 Klamath Tribes

00013 Orutsararmiut Native Council (ONC)

00014 Sitka Tribe of Alaska (STA)

00015 Snoqualmie Indian Tribe

00017 Stillaguamish Tribe of Indians

00026 Bristol Bay Native Association (BBNA)

00027 Confederated Tribes of Siletz Indians (CTSI)

00030 Chickaloon Native Village (CATs)

00031 Shoshone-Bannock Tribes (SBTDOT)

00032 Skokomish Indian Tribe

00036 Makah Tribal Council

00053 Coeur d'Alene Tribe dba Citylink Transit (Citylink)

00060 The Tulalip Tribes of Washington (TTT)

00075 Confederated Tribes of the Grand Ronde Community of Oregon (CTGR)

00085 Gulkana Village Council (SET)

00095 Lummi Nation (LIBC)

00103 Squaxin Island Tribe

00111 Confederated Tribes and Bands of The Yakama Nation (CTABOTYN)

00119 Confederated Tribes of the Umatilla Indian Reservation (CTUIR)

00127 Cowlitz Indian Tribe (CITDOT)

00135 Nez Perce Tribe

- 00159 Tetlin Village Council
- 00167 Native Village of Crooked Creek
- 00175 Manley Village Council (MVC)
- 00183 Quinault Tribe of the Quinault Reservation (QIN)
- 00199 Seldovia Village Tribe (SVT)
- 00207 Spokane Tribe of Indians (TME)
- 00223 Jamestown S'Klallam Tribe (JST)
- 00231 Confederated Tribes of Warm Springs (CTWS)
- 00239 Ketchikan Indian Community
- 00247 Native Village of Noatak (NNV)
- 00263 Nooksack Indian Tribe (NIT)
- 00279 Hydaburg Cooperative Association
- 00400 Gwichyaa Zhee Tribal Transit Service
- 00401 Lower Elwha Klallam Tribe (LEKT)
- 11140 Houlton Band of Maliseet Indians
- 22929 Seneca Nation of Indians (SNI)
- 44907 Catawba Indian Nation (CIN)
- 44913 Eastern Band of Cherokee Indians (EBCI)
- 44919 Poarch Band of Creek Indians (PCI)
- 44925 Mississippi Band of Choctaw Indians
- 50007 Bay Mills Indian Community (BMIC)
- 50013 Red Cliff Band of Lake Superior Chippewa
- 55222 Grand Portage Reservation Tribal Council
- 55228 Menominee Indian Tribe of Wisconsin
- 55234 Red Lake Band of the Chippewa (RLT)

55240 Lac Courte Oreilles Band of Ojibwe (LCO) 55246 Fond du Lac Reservation (FDL) 55252 Bois Forte Reservation Tribal Council (BFRTC) 55258 Leech Lake Band of Ojibwe 55270 White Earth Band of Chippewa (WEPT) 55276 Oneida Tribe of Indians of Wisconsin 55282 Bad River Band of Lake Superior Tribe of Chippewa (BRT) 55300 Lac du Flambeau Band of Lake Superior Chippewa Indians 60002 Chickasaw Nation 60003 Choctaw Nation of Oklahoma 60004 Citizen Potawatomi Nation (CPN) 60005 Comanche Nation 60620 Pueblo of Laguna (POL) 66140 Cherokee Nation 66146 Ponca Tribe of Oklahoma 66152 Pueblo of Santa Ana 66158 Seminole Nation Public Transit (SNPT) 66164 Kiowa Tribe 66170 Muscogee (Creek) Nation (MCN) 66176 United Keetoowah Band of Cherokee Indians in Oklahoma 66182 Northeast Oklahoma Tribal Transit Consortium (Pelivan) 66188 Ohkay Owingeh Pueblo 66194 Cheyenne & Arapaho Tribes (CATT) 66206 Tesuque Pueblo (NCRTD)

66212 Delaware Nation

66218 Pueblo of San Ildefonso

66224 Pueblo of Santa Clara

66242 Zuni Pueblo

66248 Pueblo of Nambe'

66254 The Pueblo of Jemez (POJ)

70004 Winnebago Tribe of Nebraska

77063 Ponca Tribe of Nebraska (PTN)

77069 Santee Sioux Nation

77075 Prairie Band Potawatomi Nation

77077 Omaha Tribe Public Transit

80015 Shoshone and Arapaho Tribes DOT

80017 Southern Ute Indian Tribe

80018 Fort Peck Tribes (FPT)

80212 Turtle Mtn. Nutrition & Support Services

80266 Trenton Indian Service Area Aging Program

88116 Northern Cheyenne Tribe (NCT)

88122 Oglala Sioux Tribe (OSTDOT)

88128 Spirit Lake Tribe

88134 Confederated Salish and Kootenai Tribes (CSKT)

88140 Standing Rock Public Transportation

88146 Turtle Mountain Band of Chippewa Indian

88152 Blackfeet Nation Department of Transportation

88158 Cheyenne River Sioux Tribe

88164 Chippewa Cree Tribe

88170 Fort Belknap Indian Community (FBIC)

88176 Lower Brule Sioux Tribe

88182 Rosebud Sioux Tribe (RST)

88188 Crow Tribe of Indians

88194 Yankton Sioux Tribe

88200 Ute Tribe

88212 Ute Mountain Ute Tribe

90005 Navajo Nation (NTS)

90011 Reno-Sparks Indian Colony (RSIC)

90025 Karuk Tribe

99250 Cocopah Indian Tribe

99256 Susanville Indian Rancheria (SIR)

99262 Yurok Tribe

99268 Bishop Paiute Tribe

99280 Reservation Transportation Authority (RTA)

99286 San Carlos Apache Tribe (SCAT)

99292 Blue Lake Rancheria (BLRTS)

99298 Havasupai Tribe

99310 Quechan Indian Tribe

99316 Chemehuevi Indian Tribe (CTA)

99322 Fallon Paiute-Shoshone Tribe (FPST)

99328 Yavapai-Apache Nation (YAN)

99340 Kaibab Band of Paiute Indians (KPT)

99352 Pascua Yaqui Tribe

99358 Morongo Band of Mission Indians

99364 North Fork Rancheria of Mono Indians of California (NFR)

99370 Tule River Tribe

99376 Salt River Pima-Maricopa Indian Community

99382 Hopi Tribe

99388 Walker River Paiute Tribe

99394 Elko Band Council

99406 Pyramid Lake Paiute Tribe

2014 National Transit Profile Summary - All Agencies

General Information

Service Supplied

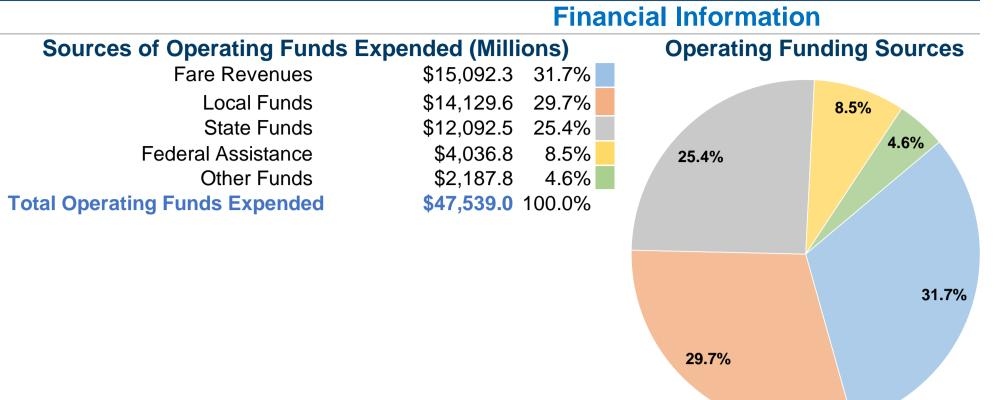
Service Consumed

10,633,511,403 Annual Unlinked Trips (UPT)

4,592,364,639 Annual Vehicle Revenue Miles (VRM) 299,079,069 Annual Vehicle Revenue Hours (VRH) 132,699 Vehicles Operated in Maximum Service

Modal Characteristics

| | | | Iodai Cilai act | CHISTICS | | | | |
|-------------------------|----------|-----------------------|----------------------------------|-------------|----------------|---------|------------|--|
| Modal Overview | Vehicles | s Operated | | | | | | |
| | in Maxim | um Service | Uses of Capital Funds (Millions) | | | | | |
| | Directly | Purchased | Revenue | Systems and | Facilities and | • | | |
| Mode | Operated | Transportation | Vehicles | Guideways | Stations | Other | Total | |
| Aerial Tramway | 59 | 2 | \$0.0 | \$0.0 | \$0.0 | \$0.0 | \$0.4 | |
| Alaska Railroad | 32 | - | \$2.3 | \$52.6 | \$0.8 | \$2.4 | \$58.1 | |
| Bus | 42,359 | 8,677 | \$2,149.8 | \$517.8 | \$942.2 | \$217.2 | \$3,981.2 | |
| Bus Rapid Transit | 217 | 18 | \$15.9 | \$46.8 | \$10.4 | \$4.2 | \$79.0 | |
| Cable Car | 27 | - | \$2.3 | \$0.4 | \$0.0 | \$0.0 | \$2.7 | |
| Commuter Bus | 2,898 | 1,314 | \$119.4 | \$20.6 | \$27.3 | \$2.8 | \$186.3 | |
| Commuter Rail | 4,974 | 1,265 | \$663.3 | \$1,619.2 | \$450.6 | \$74.3 | \$2,807.3 | |
| Demand Response | 21,964 | 18,131 | \$175.6 | \$23.5 | \$18.3 | \$11.5 | \$341.2 | |
| Demand Response - Taxi | - | 3,662 | \$0.3 | \$0.1 | \$0.0 | \$0.0 | \$1.0 | |
| Ferryboat | 84 | 43 | \$139.0 | \$1.0 | \$109.0 | \$6.3 | \$255.3 | |
| Heavy Rail | 9,241 | 32 | \$681.5 | \$2,622.7 | \$1,941.5 | \$462.1 | \$5,707.8 | |
| Hybrid Rail | - | 39 | \$1.3 | \$1.4 | \$10.2 | \$1.6 | \$14.5 | |
| Inclined Plane | 6 | - | \$0.0 | \$0.5 | \$0.0 | \$0.0 | \$0.5 | |
| Light Rail | 1,425 | 70 | \$306.6 | \$3,272.3 | \$338.6 | \$18.3 | \$3,935.9 | |
| Monorail/Automated | 91 | 36 | \$5.7 | \$0.5 | \$3.5 | \$4.7 | \$14.3 | |
| Other Vehicles Operated | 7 | - | \$0.0 | \$0.0 | \$0.0 | \$0.0 | \$0.0 | |
| Publico | - | 2,096 | \$0.0 | \$0.0 | \$0.0 | \$0.0 | \$0.0 | |
| Street Car Rail | 175 | 38 | \$41.6 | \$113.2 | \$25.9 | \$52.6 | \$233.2 | |
| Trolleybus | 404 | - | \$10.2 | \$11.5 | \$2.2 | \$0.6 | \$24.5 | |
| Vanpool | 8,179 | 5,134 | \$34.3 | \$0.1 | \$0.2 | \$0.2 | \$35.4 | |
| Total | 92,142 | 40,557 | \$4,349.0 | \$8,304.3 | \$3,880.8 | \$858.9 | \$17,678.8 | |



Sources of Capital Funds Expended (Millions)

Fare Revenues \$1,376.8 7.8%

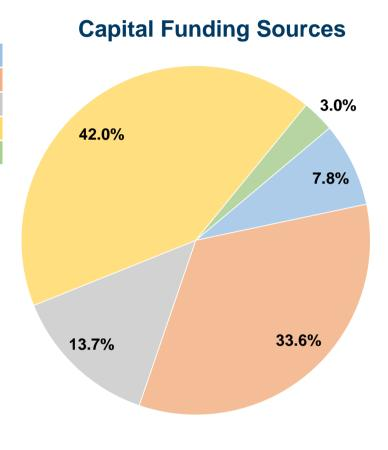
Local Funds \$5,936.0 33.6%

State Funds \$2,415.9 13.7%

Federal Assistance \$7,422.2 42.0%

Other Funds \$528.2 3.0%

Total Capital Funds Expended \$17,679.1 100.0%



Operation Characteristics

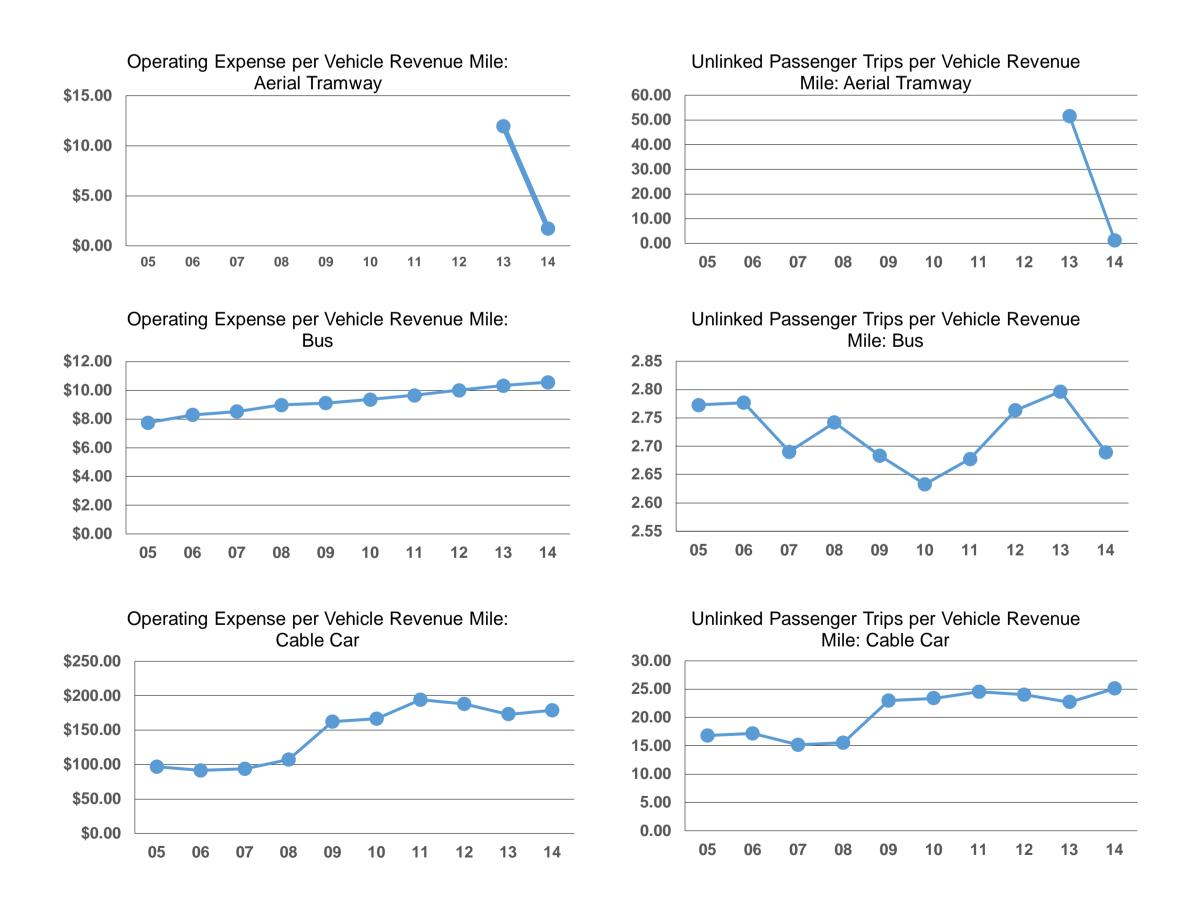
| Operation Characteristics | Operation | | Hees of | A | | Annual Valsiala | | | |
|---------------------------|------------|---------------|---------------|-----------------|---------------------------|-----------------|------------------------|--------------------|-----------------|
| | Operating | Fara Davision | Uses of | Annual | A | Annual Vehicle | Annual Valiata Davanua | Valsialas Osamatad | A.compana Floor |
| BA I - | Expenses | Fare Revenues | Capital Funds | Passenger Miles | Annual | Revenue Miles | Annual Vehicle Revenue | Vehicles Operated | Average Fleet |
| Mode | (Millions) | (Millions) | (Millions) | (Millions) | Unlinked Trips (Millions) | (Millions) | Hours (Millions) | in Maximum Service | Age in Years¹ |
| Aerial Tramway | \$5.7 | \$0.5 | \$0.4 | 1.1 | 4.1 | 3.3 | 0.3 | 61 | 8.0 |
| Alaska Railroad | \$39.0 | \$16.5 | \$58.1 | 20.5 | 0.2 | 1.0 | 0.0 | 32 | 26.5 |
| Bus | \$20,040.5 | \$5,189.1 | \$3,981.2 | 18,810.0 | 5,097.8 | 1,895.5 | 156.1 | 51,036 | 7.7 |
| Bus Rapid Transit | \$128.5 | \$39.6 | \$79.0 | 154.7 | 54.1 | 9.5 | 0.9 | 235 | 5.5 |
| Cable Car | \$52.1 | \$28.1 | \$2.7 | 9.2 | 7.3 | 0.3 | 0.1 | 27 | 104.7 |
| Commuter Bus | \$1,072.8 | \$579.1 | \$186.3 | 2,464.3 | 102.8 | 146.3 | 5.6 | 4,212 | 8.0 |
| Commuter Rail | \$5,659.7 | \$2,837.3 | \$2,807.3 | 11,599.8 | 485.8 | 338.5 | 10.5 | 6,239 | 18.1 |
| Demand Response | \$4,431.5 | \$316.9 | \$341.2 | 863.8 | 155.7 | 1,104.9 | 71.1 | 40,095 | 4.6 |
| Demand Response - Taxi | \$178.6 | \$27.8 | \$1.0 | 53.2 | 8.5 | 54.8 | 3.9 | 3,662 | |
| Ferryboat | \$578.0 | \$147.5 | \$255.3 | 414.2 | 65.8 | 3.4 | 0.4 | 127 | 23.8 |
| Heavy Rail | \$8,648.3 | \$5,126.3 | \$5,707.8 | 18,339.0 | 3,928.1 | 657.2 | 32.8 | 9,273 | 20.4 |
| Hybrid Rail | \$84.0 | \$9.7 | \$14.5 | 91.2 | 7.3 | 3.0 | 0.1 | 39 | 10.5 |
| Inclined Plane | \$3.2 | \$3.6 | \$0.5 | 0.5 | 1.2 | 0.0 | 0.0 | 6 | 67.0 |
| Light Rail | \$1,746.2 | \$496.4 | \$3,935.9 | 2,490.1 | 483.0 | 102.6 | 6.4 | 1,495 | 14.6 |
| Monorail/Automated | \$74.7 | \$31.3 | \$14.3 | 28.7 | 22.4 | 5.1 | 0.5 | 127 | 17.6 |
| Other Vehicles Operated | \$0.0 | \$0.0 | \$0.0 | 0.0 | 0.0 | 0.1 | 0.0 | 7 | |
| Publico | \$40.4 | \$39.4 | \$0.0 | 110.5 | 27.9 | 21.6 | 2.1 | 2,096 | |
| Street Car Rail | \$140.2 | \$49.7 | \$233.2 | 93.3 | 48.2 | 5.9 | 0.8 | 213 | 53.5 |
| Trolleybus | \$249.0 | \$88.3 | \$24.5 | 157.7 | 95.5 | 11.0 | 1.6 | 404 | 14.3 |
| Vanpool | \$180.6 | \$138.1 | \$35.4 | 1,310.3 | 37.6 | 228.4 | 5.7 | 13,313 | 2.9 |
| Total | \$43,353.2 | \$15,165.1 | \$17,678.8 | 57,012.1 | 10,633.5 | 4,592.4 | 299.1 | 132,699 | |

Notes:

¹Demand Response - Taxi, Publico, Other Vehicles Operated, and non-dedicated fleets do not report age data.

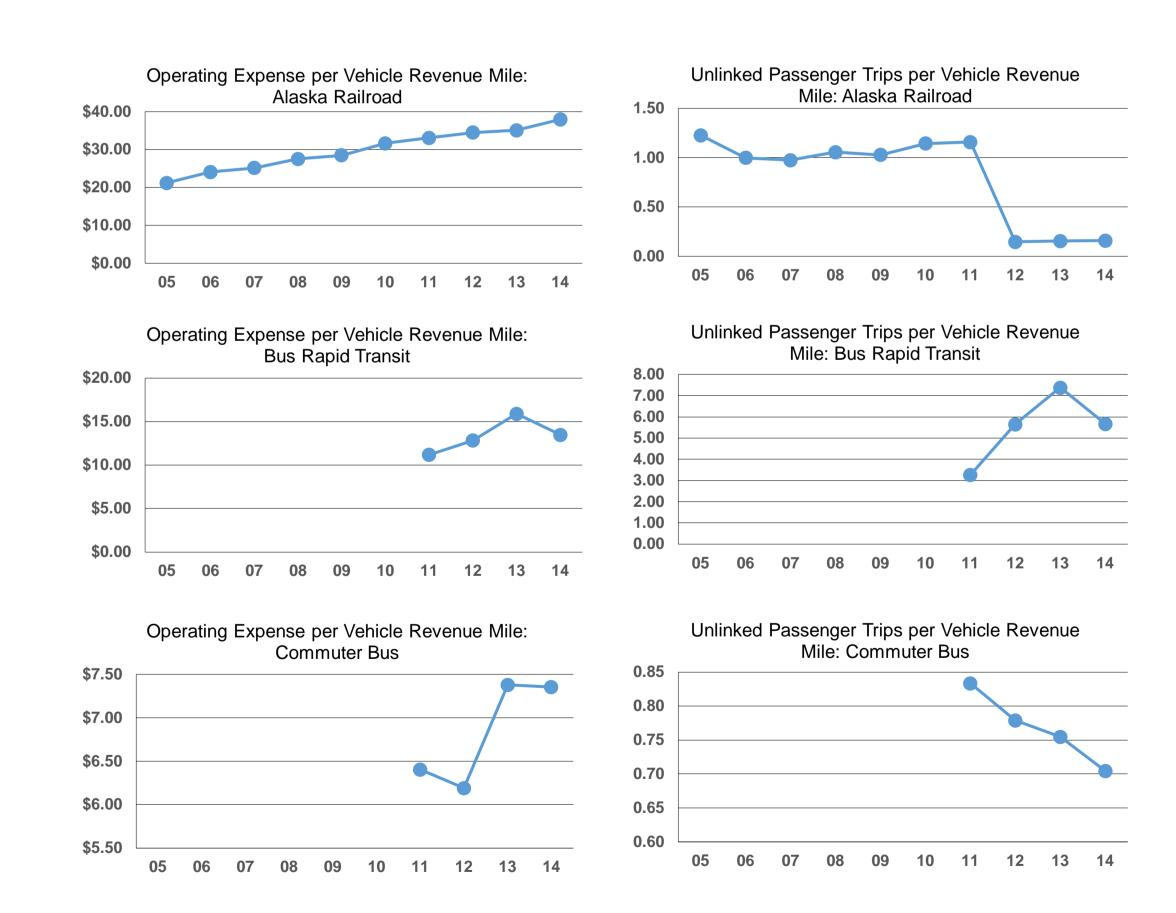
Performance Measures

| | Service Efficiency | | | | |
|-------------------------|--------------------|---------------------|--|--|--|
| | Operating | | | | |
| | Expenses per | Operating Expenses | | | |
| | Vehicle Revenue | per Vehicle Revenue | | | |
| Mode | Mile | Hour | | | |
| Aerial Tramway | \$1.74 | \$19.38 | | | |
| Alaska Railroad | \$37.95 | \$1,033.50 | | | |
| Bus | \$10.57 | \$128.39 | | | |
| Bus Rapid Transit | \$13.48 | \$145.38 | | | |
| Cable Car | \$178.66 | \$363.66 | | | |
| Commuter Bus | \$7.33 | \$192.39 | | | |
| Commuter Rail | \$16.72 | \$537.04 | | | |
| Demand Response | \$4.01 | \$62.29 | | | |
| Demand Response - Taxi | \$3.26 | \$46.15 | | | |
| Ferryboat | \$171.26 | \$1,441.17 | | | |
| Heavy Rail | \$13.16 | \$263.90 | | | |
| Hybrid Rail | \$27.87 | \$668.20 | | | |
| Inclined Plane | \$82.17 | \$201.30 | | | |
| Light Rail | \$17.02 | \$271.12 | | | |
| Monorail/Automated | \$14.78 | \$146.01 | | | |
| Other Vehicles Operated | \$0.66 | \$25.75 | | | |
| Publico | \$1.87 | \$19.20 | | | |
| Street Car Rail | \$23.68 | \$172.75 | | | |
| Trolleybus | \$22.62 | \$156.34 | | | |
| Vanpool | \$0.79 | \$31.56 | | | |
| Total | \$9.44 | \$144.96 | | | |

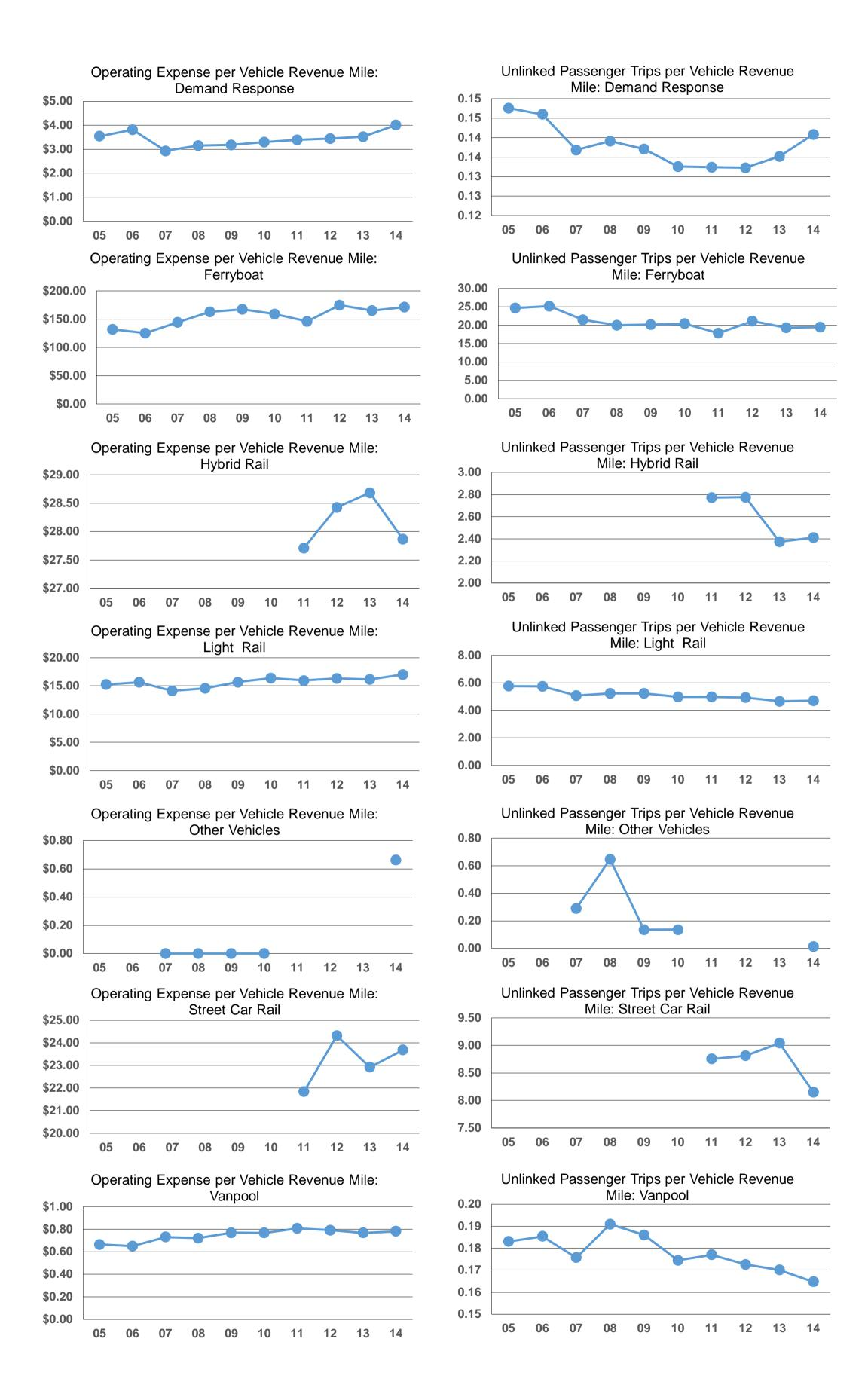


| | | Unlinked Trips per | |
|-------------------------|-----------------------------|--------------------|----------------------|
| | Operating Expenses | Vehicle Revenue | Unlinked Trips per |
| Mode | per Unlinked Passenger Trip | Mile | Vehicle Revenue Hour |
| Aerial Tramway | \$1.38 | 1.3 | 14.1 |
| Alaska Railroad | \$236.93 | 0.2 | 4.4 |
| Bus | \$3.93 | 2.7 | 32.7 |
| Bus Rapid Transit | \$2.37 | 5.7 | 61.2 |
| Cable Car | \$7.11 | 25.1 | 51.1 |
| Commuter Bus | \$10.43 | 0.7 | 18.4 |
| Commuter Rail | \$11.65 | 1.4 | 46.1 |
| Demand Response | \$28.46 | 0.1 | 2.2 |
| Demand Response - Taxi | \$20.91 | 0.2 | 2.2 |
| Ferryboat | \$8.79 | 19.5 | 164.0 |
| Heavy Rail | \$2.20 | 6.0 | 119.9 |
| Hybrid Rail | \$11.56 | 2.4 | 57.8 |
| Inclined Plane | \$2.74 | 30.0 | 73.5 |
| Light Rail | \$3.62 | 4.7 | 75.0 |
| Monorail/Automated | \$3.34 | 4.4 | 43.8 |
| Other Vehicles Operated | \$51.50 | 0.0 | 0.5 |
| Publico | \$1.45 | 1.3 | 13.2 |
| Street Car Rail | \$2.91 | 8.2 | 59.5 |
| Trolleybus | \$2.61 | 8.7 | 60.0 |
| Vanpool | \$4.80 | 0.2 | 6.6 |
| Total | \$4.08 | 2.3 | 35.6 |

Service Effectiveness







2014 National Transit Profile Summary - Full Reporters

General Information

Service Supplied

3,985,906,806 Annual Vehicle Revenue Miles (VRM) 263,450,089 Annual Vehicle Revenue Hours (VRH)

109,727 Vehicles Operated in Maximum Service (VOMS)

132,511 Vehicles Available for Maximum Service (VAMS)

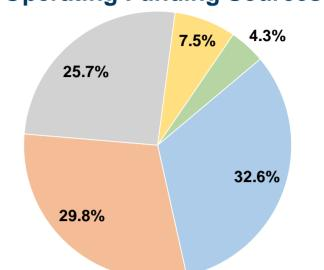
Service Consumed

57,012,092,909 Annual Passenger Miles (PMT) 10,429,128,499 Annual Unlinked Trips (UPT) 63,024,151 Average Weekday Unlinked Trips¹ 22,164,637 Average Saturday Unlinked Trips¹ 14,604,780 Average Sunday Unlinked Trips1

Other Funds **Total Operating Funds Expended \$45,685.7** 100.0%

Financial Information Operating Funding Sources Sources of Operating Funds Expended (Millions)

Fare Revenues \$14,899.8 32.6% Local Funds \$13,631.8 29.8% \$11,763.5 25.7% State Funds \$3,405.5 7.5% Federal Assistance \$1,985.1 4.3%



Modal Characteristics

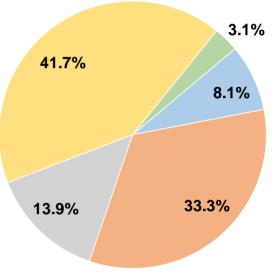
| Modal Overview | Vehicles | Operated | | | | | | |
|------------------------|--------------------|-----------------------|----------------------------------|-------------|----------------|---------|------------|--|
| | in Maximum Service | | Uses of Capital Funds (Millions) | | | | | |
| | Directly | Purchased | Revenue | Systems and | Facilities and | • | | |
| Mode | Operated | Transportation | Vehicles | Guideways | Stations | Other | Total | |
| Aerial Tramway | _ | 2 | \$0.0 | \$0.0 | \$0.0 | \$0.0 | \$0.0 | |
| Alaska Railroad | 32 | - | \$2.3 | \$52.6 | \$0.8 | \$2.4 | \$58.1 | |
| Bus | 37,925 | 8,218 | \$2,149.2 | \$514.0 | \$940.7 | \$211.3 | \$3,815.2 | |
| Bus Rapid Transit | 196 | 18 | \$15.9 | \$46.8 | \$10.4 | \$4.2 | \$77.3 | |
| Cable Car | 27 | - | \$2.3 | \$0.4 | \$0.0 | \$0.0 | \$2.7 | |
| Commuter Bus | 2,392 | 1,261 | \$119.4 | \$20.6 | \$27.3 | \$2.8 | \$170.1 | |
| Commuter Rail | 4,974 | 1,265 | \$663.3 | \$1,582.3 | \$450.6 | \$74.3 | \$2,770.4 | |
| Demand Response | 5,880 | 17,470 | \$175.6 | \$23.4 | \$18.3 | \$11.5 | \$228.9 | |
| Demand Response - Taxi | - | 3,332 | \$0.3 | \$0.1 | \$0.0 | \$0.0 | \$0.4 | |
| Ferryboat | 71 | 43 | \$139.0 | \$1.0 | \$109.0 | \$6.3 | \$255.3 | |
| Heavy Rail | 9,241 | 32 | \$667.6 | \$2,598.6 | \$1,915.8 | \$311.8 | \$5,493.8 | |
| Hybrid Rail | - | 39 | \$1.3 | \$1.4 | \$10.2 | \$1.6 | \$14.5 | |
| Inclined Plane | 6 | - | \$0.0 | \$0.5 | \$0.0 | \$0.0 | \$0.5 | |
| Light Rail | 1,425 | 70 | \$306.6 | \$3,272.3 | \$338.6 | \$18.3 | \$3,935.9 | |
| Monorail/Automated | 91 | 36 | \$5.7 | \$0.5 | \$3.5 | \$4.7 | \$14.3 | |
| Publico | - | 2,096 | \$0.0 | \$0.0 | \$0.0 | \$0.0 | \$0.0 | |
| Street Car Rail | 175 | 38 | \$31.2 | \$40.6 | \$1.4 | \$22.7 | \$95.9 | |
| Trolleybus | 404 | - | \$10.2 | \$11.5 | \$2.2 | \$0.6 | \$24.5 | |
| Vanpool | 7,877 | 5,091 | \$34.3 | \$0.1 | \$0.2 | \$0.2 | \$34.8 | |
| Total | 70,716 | 39,011 | \$4,324.1 | \$8,166.8 | \$3,828.9 | \$672.9 | \$16,992.7 | |

Sources of Capital Funds Expended (Millions)

\$1,373.8 8.1% Fare Revenues \$5,652.4 33.3% Local Funds \$2,368.5 13.9% State Funds \$7,078.3 41.7% Federal Assistance \$519.4 3.1% Other Funds

Total Capital Funds Expended \$16,992.4 100.0%

Capital Funding Sources



Summary of Operating Expenses (OE) (Millions)


Salary, Wages, Benefits \$25,605.2 61.7% Materials and Supplies \$4,491.9 10.8% Purchased Transportation \$5,393.0 13.0% Other Operating Expenses \$6,023.3 14.5% Total Operating Expenses \$41,513.5 100.0% Reconciling OE Cash Expenditures \$3,934.6

| Operation Characteris | | | Haaa af | Ammunal | A | Annual Valida A | mmusi Vakisla | Fived Cuideway | Vahialaa Availahla | Vehicles | | |
|------------------------------|-----------------------|---------------|------------|------------|------------|-----------------|---------------|-------------------------------|--------------------------------|---------------------|----------------|---------------------------|
| | Operating Expenses | Fare Revenues | Uses of | Annual | | Revenue Miles R | | Fixed Guideway Directional | Vehicles Available for Maximum | Operated in Maximum | Percent | Average Fleet |
| Mode | (Millions) | (Millions) | (Millions) | (Millions) | (Millions) | | (Millions) | Route Miles | Service | | Spare Vehicles | Age in Years ² |
| Aerial Tramway | \$2.3 | \$0.5 | \$0.0 | 1.1 | 1.7 | 0.0 | 0.0 | 1.3 | 2 | 2 | 0.0% | 8.0 |
| Alaska Railroad | \$39.0 | \$16.5 | \$58.1 | 20.5 | 0.2 | 1.0 | 0.0 | 959.9 | 95 | 32 | 66.3% | 26.5 |
| Bus | \$19,358.0 | \$5,109.5 | \$3,815.2 | 18,810.0 | 4,971.8 | 1,737.8 | 146.1 | 287.3 | 57,598 | 46,143 | 19.9% | 7.8 |
| Bus Rapid Transit | \$120.4 | \$38.0 | \$77.3 | 154.7 | 53.3 | 7.8 | 0.8 | 202.8 | 401 | 214 | 46.6% | 5.6 |
| Cable Car | \$52.1 | \$28.1 | \$2.7 | 9.2 | 7.3 | 0.3 | 0.1 | 8.8 | 40 | 27 | 32.5% | 104.7 |
| Commuter Bus | \$980.3 | \$548.8 | \$170.1 | 2,464.3 | 93.9 | 120.9 | 4.7 | 10.4 | 4,450 | 3,653 | 17.9% | 7.5 |
| Commuter Rail | \$5,659.7 | \$2,837.3 | \$2,770.4 | 11,599.8 | 485.8 | 338.5 | 10.5 | 7,794.9 | 7,177 | 6,239 | 13.1% | 18.1 |
| Demand Response | \$3,414.5 | \$246.3 | \$228.9 | 863.8 | 93.8 | 700.7 | 47.6 | 0.0 | 28,027 | 23,350 | 16.7% | 4.6 |
| Demand Response - Taxi | \$160.9 | \$22.3 | \$0.4 | 53.2 | 6.7 | 47.5 | 3.2 | 0.0 | 3,332 | 3,332 | 0.0% | |
| Ferryboat | \$568.5 | \$142.5 | \$255.3 | 414.2 | 64.4 | 3.2 | 0.4 | 726.4 | 144 | 114 | 20.8% | 23.8 |
| Heavy Rail | \$8,648.3 | \$5,126.3 | \$5,493.8 | 18,339.0 | 3,928.1 | 657.2 | 32.8 | 1,622.0 | 10,551 | 9,273 | 12.1% | 20.4 |
| Hybrid Rail | \$84.0 | \$9.7 | \$14.5 | 91.2 | 7.3 | 3.0 | 0.1 | 249.8 | 50 | 39 | 22.0% | 10.5 |
| Inclined Plane | \$3.2 | \$3.6 | \$0.5 | 0.5 | 1.2 | 0.0 | 0.0 | 2.5 | 6 | 6 | 0.0% | 67.0 |
| Light Rail | \$1,746.2 | \$496.4 | \$3,935.9 | 2,490.1 | 483.0 | 102.6 | 6.4 | 1,452.7 | 2,057 | 1,495 | 27.3% | 14.6 |
| Monorail/Automated | \$74.7 | \$31.3 | \$14.3 | 28.7 | 22.4 | 5.1 | 0.5 | 32.7 | 167 | 127 | 24.0% | 24.1 |
| Publico | \$40.4 | \$39.4 | \$0.0 | 110.5 | 27.9 | 21.6 | 2.1 | 0.0 | 2,873 | 2,096 | 27.0% | |
| Street Car Rail | \$140.2 | \$49.7 | \$95.9 | 93.3 | 48.2 | 5.9 | 0.8 | 174.9 | 337 | 213 | 36.8% | 44.6 |
| Trolleybus | \$249.0 | \$88.3 | \$24.5 | 157.7 | 95.5 | 11.0 | 1.6 | 458.0 | 537 | 404 | 24.8% | 14.3 |
| Vanpool | \$171.6 | \$135.3 | \$34.8 | 1,310.3 | 36.5 | 221.6 | 5.5 | 0.0 | 14,667 | 12,968 | 11.6% | 2.9 |
| Total | \$41,513.5 | \$14,969.6 | \$16,992.7 | 57,012.1 | 10,429.1 | 3,985.9 | 263.5 | 13,984.4 | 132,511 | 109,727 | 17.2% | |

¹Average Unlinked Trips not available for Demand Response - Taxi.

²Demand Response - Taxi, Publico, and non-dedicated fleets do not report fleet age data.

| Performance Measures | Serv | rice Efficiency | | | Service Effec | tiveness | |
|--|--|--|---|--|--|---|---|
| | | | | | | Unlinked Trips per | |
| | Operating Expenses per | Operating Expenses per | | | rating Expenses per | Vehicle Revenue | Unlinked Trips per |
| Mode | Vehicle Revenue Mile | Vehicle Revenue Hour | Mode | | nked Passenger Trip | Mile | Vehicle Revenue Hour |
| Aerial Tramway | \$71.61 | \$669.98 | Aerial Tramway | \$2.03 | \$1.30 | 55.2 | 516.2 |
| Alaska Railroad | \$37.95 | \$1,033.50 | Alaska Railroad | \$1.91 | \$236.93 | 0.2 | 4.4 |
| Bus | \$11.14 | \$132.46 | Bus | \$1.03 | \$3.89 | 2.9 | 34.0 |
| Bus Rapid Transit | \$15.50 | \$146.96 | Bus Rapid Transit | \$0.78 | \$2.26 | 6.9 | 65.0 |
| Cable Car | \$178.66 | \$363.66 | Cable Car | \$5.64 | \$7.11 | 25.1 | 51.1 |
| Commuter Bus | \$8.11 | \$209.98 | Commuter Bus | \$0.40 | \$10.44 | 0.8 | 20.1 |
| Commuter Rail | \$16.72 | \$537.04 | Commuter Rail | \$0.49 | \$11.65 | 1.4 | 46.1 |
| Demand Response | \$4.87 | \$71.67 | Demand Response | \$3.95 | \$36.40 | 0.1 | 2.0 |
| Demand Response - Taxi | \$3.39 | \$50.66 | Demand Response - | - Taxi \$3.03 | \$24.06 | 0.1 | 2.1 |
| Ferryboat . | \$175.39 | \$1,588.95 | Ferryboat | \$1.37 | \$8.83 | 19.9 | 179.9 |
| Heavy Rail | \$13.16 | \$263.90 | Heavy Rail | \$0.47 | \$2.20 | 6.0 | 119.9 |
| Hybrid Rail | \$27.87 | \$668.20 | Hybrid Rail | \$0.92 | \$11.56 | 2.4 | 57.8 |
| nclined Plane | \$82.17 | \$201.30 | Inclined Plane | \$6.59 | \$2.74 | 30.0 | 73.5 |
| Light Rail | \$17.02 | \$271.12 | Light Rail | \$0.70 | \$3.62 | 4.7 | 75.0 |
| Monorail/Automated | \$14.78 | \$146.01 | Monorail/Automated | · | \$3.34 | 4.4 | 43.8 |
| Publico | \$1.87 | \$19.20 | Publico | \$0.37 | \$1.45 | 1.3 | 13.2 |
| Street Car Rail | \$23.68 | \$172.75 | Street Car Rail | \$1.50 | \$2.91 | 8.2 | 59.5 |
| | • | | | | · | | |
| Trolleybus | \$22.62 | \$156.34 | Trolleybus | \$1.58 | \$2.61 | 8.7 | 60.0 |
| Vanpool Total | \$0.77 \$10.42 | \$30.98 \$157.58 | Vanpool Total | \$0.13 \$0.73 | \$4.70 \$3.98 | 0.2 2.6 | 6.6 39.6 |
| Operating Expense per Vehic Revenue Mile: Aerial Tramwa | | ramway | 10 Miles Aeriel Tremovers | Operating Expense per Vehicle Revenue Mile: Alaska Railroad | Operating Expense p Mile: Alaska R | ailroad | Unlinked Passenger Trips per Veh Revenue Mile: Alaska Railroad |
| 0.00 | \$3.00 | 56.00 | \$40.00 | | \$3.00 | 1.50 | |
| 0.00 | \$2.00 | 54.00 | \$30.00 | | \$2.00 | 1.00 | |
| 0.00 | | 52.00 | \$20.00 | | C1 00 | 0.50 | |
| 0.00 | \$1.00 | 50.00 | \$10.00 | ; | \$1.00 | 0.30 | |
| 0.00 05 06 07 08 09 10 11 12 | \$0.00 05 06 07 08 09 | 48.00 05 06 07 | 08 09 10 11 12 13 14 \$0.00 0 | | \$0.00 | 10 11 12 13 14 | 05 06 07 08 09 10 11 12 13 |
| | | | | | Operating Funence | nor Doogongor | Unlinked December Tring per Vek |
| Operating Expense per Vehicle Revenue Mile: Bus | Operating Expense Mile: I | | | Operating Expense per Vehicle evenue Mile: Bus Rapid Transit | Operating Expense Mile: Bus Rap | | Unlinked Passenger Trips per Veh Revenue Mile: Bus Rapid Trans |
| | | | | | · | | |
| 5.00 | \$1.50 | 3.00 | \$20.00 | | \$1.00 | 8.00 | |
| .00 | \$1.50 \$1.00 | 3.00 2.90 2.80 | \$15.00 | | | 6.00 | |
| | \$1.00 | 2.80 2.70 | \$15.00 \$10.00 | | \$1.00 \$0.50 | 6.00 4.00 | |
| 5.00 | \$1.00 \$0.50 | 2.80 2.70 2.60 | \$15.00 \$10.00 \$5.00 | | \$0.50 | 6.00 4.00 2.00 | |
| 0.00 | \$1.00 \$0.50 \$0.00 | 2.80 2.70 | \$15.00 \$10.00 \$5.00 \$0.00 | | | 6.00 4.00 | 05 06 07 08 09 10 11 12 13 |
| 5.00 | \$1.00 \$0.50 \$0.00 13 14 05 06 07 08 09 | 2.80 2.70 2.60 2.50 10 11 12 13 14 05 06 07 0 e per Passenger Unlinked Pa | \$15.00 \$10.00 \$5.00 \$0.00 \$0.00 | | \$0.50 | 6.00 4.00 2.00 0.00 10 11 12 13 14 per Passenger | 05 06 07 08 09 10 11 12 13 Unlinked Passenger Trips per Vehic Revenue Mile: Commuter Bus |
| 0.00 0.00 0.00 05 06 07 08 09 10 11 12 Operating Expense per Vehicl | \$1.00 \$0.50 \$0.00 13 14 05 06 07 08 09 e Operating Expense | 2.80 2.70 2.60 2.50 10 11 12 13 14 05 06 07 0 e per Passenger Unlinked Pa | \$15.00 \$10.00 \$5.00 \$0.00 \$0.00 \$0.00 \$0.00 \$0.00 | Operating Expense per Vehicle Revenue Mile: Commuter Bus | \$0.50 \$0.00 05 06 07 08 09 Operating Expense | 6.00 4.00 2.00 0.00 10 11 12 13 14 per Passenger | Unlinked Passenger Trips per Vehic |
| 0.00 0.00 0.00 05 06 07 08 09 10 11 12 Operating Expense per Vehicl Revenue Mile: Cable Car | \$1.00 \$0.50 \$0.00 13 14 Operating Expense Mile: Cab | 2.80 2.70 2.60 2.50 05 06 07 0 e per Passenger ole Car Unlinked Pa Rever | \$15.00 \$10.00 \$5.00 \$0.00 \$0.00 \$ssenger Trips per Vehicle | Operating Expense per Vehicle Revenue Mile: Commuter Bus | \$0.50 05 06 07 08 09 Operating Expense Mile: Commu | 6.00 4.00 2.00 0.00 10 11 12 13 14 per Passenger uter Bus | Unlinked Passenger Trips per Vehic |
| 0.00 0.00 0.00 0.00 0.00 0.00 0.00 0.0 | \$1.00 \$0.50 \$0.00 13 14 05 06 07 08 09 e Operating Expense Mile: Cab | 2.80 2.70 2.60 2.50 10 11 12 13 14 05 06 07 0 e per Passenger ole Car Unlinked Pa | \$15.00 \$10.00 \$5.00 \$0.00 \$0.00 \$0.00 \$0.00 \$0.00 | Operating Expense per Vehicle Revenue Mile: Commuter Bus | \$0.50 \$0.00 05 06 07 08 09 Operating Expense Mile: Commu | 6.00 4.00 2.00 0.00 10 11 12 13 14 per Passenger uter Bus 0.90 | Unlinked Passenger Trips per Vehic |



Transit Agencies Receiving FTA Approved Reporting Exemptions

| State | NTD ID | Organization Type | Agency Name |
|-------|--------|--|---|
| MA | 10129 | State government unit or department | Massachusetts Department of Transportation |
| NJ | 20209 | City, County or Local government unit of department | Somerset County Transportation |
| NY | 20216 | City, County or Local government unit of department | Orange County |
| NY | 22930 | Private-non-profit corporation | New York City Economic Development Corporation |
| WI | 50014 | Tribe | Forest County Potawatomi Community |
| IL | 50190 | City, County or Local government unit of department | City of Chicago Department of Transportation |
| WI | 55312 | City, County or Local government unit of department | City of Milwaukee |
| ТХ | 60134 | City, County or Local government unit of department | The Woodlands Township |

Profile Data Elements Cross Reference to the 2014 NTD Report

The information contained in the preceding exhibits is derived from the data reported by agencies to the National Transit Database. The profile summary data, including all agencies and individual agency summaries, were determined from the following locations on the Annual NTD Report:

| Profile Data Point | Profile Summary Section | Reporter Types | Module and Form | Line Item (Calculation) |
|--------------------------------------|----------------------------|---|--------------------|--|
| Website | Header | All | Profile: P-10 | Website |
| Address | Header | All | Profile: P-10 | Address Line 1, Address Line 2, City, State, ZIP |
| Agency Name | Header | All | Profile: P-10 | Reporter Name |
| CEO Name and Phone Number | Header | All | Profile: P-30 | Professional Title, Honorific, First Name, Last Name, Phone Number |
| NTDID | General Information | All | Profile: P-10 | NTD ID |
| Primary UZA Square Miles | General Information | Full, Reduced, Planning, Separate Service, Building | Basic: B-10 | Primary UZA information |
| Primary UZA Population | General Information | Full, Reduced, Planning, Separate Service, Building | Basic: B-10 | Primary UZA information |
| Population Ranking out of UZAs | General Information | Full, Reduced, Planning, Separate Service, Building | Basic: B-10 | Primary UZA information |

| Profile Data Point | Profile Summary Section | Reporter Types | Module and Form | Line Item (Calculation) |
|---|----------------------------|---|---|--|
| Federally Recognized Tribal Statistical Areas | General Information | Tribe, Tribal Subsidy | Basic: B-10 | Tribal Area(s) |
| Other UZAs Served | General Information | Full, Reduced, Planning, Separate Service, Building | Basic: B-10 | Secondary UZA/Non-UZA(s) |
| Service Area Square Miles | Service Area Statistics | Full, Reduced, Separate Service | Basic: B-10 | Service Area Square Miles |
| Service Area Population | Service Area Statistics | Full, Reduced, Separate Service | Basic: B-10 | Service Area Population |
| Annual Unlinked Trips | Service Consumption | Full, Reduced, Tribe, Rural General, Intercity Bus | Service: S-10 or Reduced Reporting: RR- 20 | The sum of all modal annual unlinked passenger trips Unlinked Passenger Trips: Annual Total |
| Annual Passenger Miles | Service Consumption | Full | Service: S-10 | The sum of all modal annual passenger miles Passenger Miles Traveled (PMT): Annual Total |
| Average Weekday Unlinked Trips | Service Consumption | Full | Service: S-10 | The sum of all modal weekday unlinked passenger trips Unlinked Passenger Trips: Average Weekday Schedule |
| Average Saturday Unlinked Trips | Service Consumption | Full | Service: S-10 | The sum of all modal Saturday unlinked passenger trips Unlinked Passenger Trips: Average Saturday Schedule |

| Profile Data Point | Profile Summary Section | Reporter Types | Module and Form | Line Item (Calculation) |
|---|----------------------------|---|---|---|
| Average Sunday Unlinked Trips | Service Consumption | Full | Service: S-10 | The sum of all modal Sunday unlinked passenger trips Unlinked Passenger Trips: Average Sunday Schedule |
| Annual Vehicle Revenue Miles | Service Supplied | Full, Reduced, Tribe, Rural General, Intercity Bus | Service: S-10 or Reduced Reporting: RR- 20 | The sum of all modal annual vehicle revenue miles Rail Modes Total Actual Passenger Car Revenue Miles: Annual Total Non-Rail Modes Total Actual Vehicle Revenue Miles (VRM): Annual Total |
| Annual Vehicle Revenue Hours | Service Supplied | Full, Reduced, Tribe, Rural General | Service: S-10 or Reduced Reporting: RR- 20 | The sum of all modal annual vehicle revenue hours Rail Modes Total Actual Passenger Car Revenue Hours: Annual Total Non-Rail Modes Total Actual Vehicle Revenue Miles (VRH): Annual Total |
| Vehicles Operated in Maximum Service | Service Supplied | Full | Service: S-10 | The sum of all modal VOMS Vehicles Operated in Annual Maximum Service (VOMS) |
| Vehicles Available for Maximum Service | Service Supplied | Full | Service: S-10 | The sum of all modal VAMS Vehicles Available for Annual Maximum Service |

| Profile Data Point | Profile Summary Section | Reporter Types | Module and Form | Line Item (Calculation) |
|-----------------------|---|---|---|---|
| Fare Revenues | Sources of Operating Funds Expended | Full, Reduced, Planning, Separate Service, Building, Tribe, Rural General, Tribal Subsidy | Financial: F-10 or Reduced Reporting: RR- 20 | The sum of all modal passenger fares spent on operations Passenger Fares for Directly Operated Service: Funds Expended on Operations plus Passenger Fares for Purchased Transportation Service: Funds Expended on Operations |
| Local Funds | Sources of Operating Funds Expended | Full, Reduced, Planning, Separate Service, Building, Tribe, Rural General, Tribal Subsidy | Financial: F-10 or Reduced Reporting: RR- 20 | Local Government Sources of Funds: Funds Expended on Operations plus Funds Dedicated to Transit at their Source: Funds Expended on Operations |
| State Funds | Sources of Operating Funds Expended | Full, Reduced, Planning, Separate Service, Building, Tribe, Rural General, Tribal Subsidy | Financial: F-10 or Reduced Reporting: RR- 20 | State Government Sources of Funds: Funds Expended on Operations |
| Federal Assistance | Sources of Operating Funds Expended | Full, Reduced, Planning, Separate Service, Building, Tribe, Rural General, Tribal Subsidy | Financial: F-10 or Reduced Reporting: RR- 20 | Federal Government Sources of Funds: Funds Expended on Operations |
| Other Funds | Sources of Operating Funds Expended | Full, Reduced, Planning, Separate Service, Building, Tribe, Rural General, Tribal Subsidy | Financial: F-10 or Reduced Reporting: RR- 20 | Park and Ride, Auxiliary Funds, Non-Transportation, Other: Funds Expended on Operations plus Revenues Accrued through PT Agreement / Contributed Services: Funds Expended on Operations plus Other Directly Generated Funds: Funds Expended on Operations |

| Profile Data Point | Profile Summary Section | Reporter Types | Module and Form | Line Item (Calculation) |
|---|---|---|---|--|
| Total Operating Funds Expended | Sources of Operating Funds Expended | All | Financial: F-10 or Reduced Reporting: RR- 20 | Total Funds: Funds Expended on Operations |
| 5311 Funds Expended on Operations | Financial Information | Intercity Bus | Reduced Reporting: RR- 20 | Total: Funds Expended on Operations |
| Fare Revenues | Sources of Capital Funds Expended | Full, Reduced, Planning, Separate Service, Building, Tribe, Rural General, Tribal Subsidy | Financial: F-10 or Reduced Reporting: RR- 20 | The sum of all modal passenger fares spent on Capital Passenger Fares for Directly Operated Service: Funds Expended on Capital plus Passenger Fares for Purchased Transportation Service: Funds Expended on Capital |
| Local Funds | Sources of Capital Funds Expended | Full, Reduced, Planning, Separate Service, Building, Tribe, Rural General, Tribal Subsidy | Financial: F-10 or Reduced Reporting: RR- 20 | Local Government Sources of Funds: Funds Expended on Capital plus Funds Dedicated to Transit at their Source: Funds Expended on Capital |
| State Funds | Sources of Capital Funds Expended | Full, Reduced, Planning, Separate Service, Building, Tribe, Rural General, Tribal Subsidy | Financial: F-10 or Reduced Reporting: RR- 20 | State Government Sources of Funds: Funds Expended on Capital |
| Federal Assistance | Sources of Capital Funds Expended | Full, Reduced, Planning, Separate Service, Building, Tribe, Rural General, Tribal Subsidy | Financial: F-10 or Reduced Reporting: RR- 20 | Federal Government Sources of Funds: Funds Expended on Capital |

| Profile Data Point | Profile Summary Section | Reporter Types | Module and Form | Line Item (Calculation) |
|--------------------------------------|--------------------------------------|---|---|--|
| Other Funds | Sources of Capital Funds Expended | Full, Reduced, Planning, Separate Service, Building, Tribe, Rural General, Tribal Subsidy | Financial: F-10 or Reduced Reporting: RR- 20 | Park and Ride, Auxiliary Funds, Non-Transportation, Other: Funds Expended on Capital plus Revenues Accrued through PT Agreement / Contributed Services: Funds Expended on Capital plus Other Directly Generated Funds: Funds Expended on Capital |
| Total Capital Funds Expended | Sources of Capital Funds Expended | All | Financial: F-10 or Reduced Reporting: RR- 20 | Total Funds: Funds Expended on Capital |
| 5311 Funds Expended on Capital | Financial Information | Intercity Bus | Reduced Reporting: RR- 20 | Total: Funds Expended on Capital |
| Salary, Wages, Benefits | Summary Operating Expenses | Full, Separate Service | Financial: F-40 | The sum of: Operators' Salaries and Wages (501.01): Total Other Salaries and Wages (501.02): Total Fringe Benefits (502): Total |
| Materials and Supplies | Summary Operating Expenses | Full, Separate Service | Financial: F-40 | The sum of: Fuels and Lubricants (504.01): Total Tires and Tubes (504.02): Total Other Materials and Supplies (504.99): Total |
| Purchased Transportation | Summary Operating Expenses | Full, Separate Service | Financial: F-40 | The sum of: In Report (508.01): Total |

| Profile Data Point | Profile Summary Section | Reporter Types | Module and Form | Line Item (Calculation) |
|---|---|---|---|---|
| | | | | The sum of: |
| | | | | Services (503): Total |
| | 0 | | | Utilities (505): Total |
| Other Operating Expenses | Summary Operating Expenses | Full, Separate Service | Financial: F-40 | Casualty and Liability Costs (506): Total |
| | | | | Taxes (507): Total |
| | | | | Miscellaneous Expenses (509): Total |
| Total Operating Expenses | Summary Operating Expenses | Full, Separate Service | Financial: F-40 | Total: Total minus Filing Separate Report (508.02): Total |
| Reconciling OE Cash Expenditures | Summary Operating Expenses | Full, Separate Service | Financial: F-40 | Total Reconciling Items: Funds Applied |
| Purchased Transportation (Reported Separately) | Summary Operating Expenses | Full, Separate Service | Financial: F-40 | Filing Separate Report (508.02): Total |
| Directly Operated | Modal Characteristics: Vehicles Operated in Maximum Service | Full, Reduced, Tribe, Rural General | Service: S-10 or Reduced Reporting: RR- 20 | Vehicles Operated in Maximum Service (VOMS) |
| Purchased Transportation | Modal Characteristics: Vehicles Operated in Maximum Service | Full, Reduced, Tribe, Rural General | Service: S-10 or Reduced Reporting: RR- 20 | Vehicles Operated in Maximum Service (VOMS) |
| Revenue Vehicles | Modal Characteristics: Uses of Capital Funds | Full, Separate Service, Building | Financial: F-20 | Revenue Vehicles |

Transit Profiles: 2014 Report Year Summary

| Profile Data Point | Profile Summary Section | Reporter Types | Module and Form | Line Item (Calculation) |
|--------------------------|---|--|--------------------|--|
| Systems and Guideways | Modal Characteristics: Uses of Capital Funds | Full, Separate Service, Building | Financial: F-20 | The sum of: Guideway Fare Revenue Collection Equipment Comm. Info. Systems |
| Facilities and Stations | Modal Characteristics: Uses of Capital Funds | Full, Separate Service, Building | Financial: F-20 | The sum of: Passenger Stations Admin. Buildings Maint. Buildings |
| Other | Modal Characteristics: Uses of Capital Funds | Full, Separate Service, Building | Financial: F-20 | The sum of: Service Vehicles Other |
| Total | Modal Characteristics: Uses of Capital Funds | Full, Separate Service, Building | Financial: F-20 | Total |

| Profile Data Point | Profile Summary Section | Reporter Types | Module and Form | Line Item (Calculation) |
|---|--|---|---|---|
| Operating Expense per Vehicle Revenue Mile | | | Total Operating Expenses divided by Vehicle/Passenger Car Revenue Miles | |
| | | | Revenue Miles Total Operating Expens Full Reporters = Total: minus Filing Separate F (508.02): Total Total Operating Expens other reporters = Mode, Funds Expended on Operations Vehicle/Passenger Car Revenue Miles = Rail modes Total actual passenger | Total Operating Expenses, Full Reporters = Total: Total minus Filing Separate Report (508.02): Total |
| | Modal Characteristics: Performance | Full, Reduced, Tribe, Rural General | | divided by Vehicle/Passenger Car Revenue Miles Total Operating Expenses, Full Reporters = Total: Total minus Filing Separate Report (508.02): Total Total Operating Expenses, other reporters = Mode, Funds Expended on Operations Vehicle/Passenger Car Revenue Miles = Rail modes Total actual passenger car revenue miles: Annual Total Non-rail modes Total actual vehicle revenue |
| | Measures | General | | O |
| | | | | Rail modes |
| | | | | |
| | | | | Non-rail modes |
| | | | | Total actual vehicle revenue miles (VRM): Annual Total |

| Profile Data Point | Profile Summary Section | Reporter Types | Module and Form | Line Item (Calculation) |
|--|--|---|---|---|
| Operating Expense per Vehicle Revenue | | | | Total Operating Expenses divided by Vehicle/Passenger Car Revenue Hours |
| | | | Total Operating Expenses, Full Reporters = Total: Total minus Filing Separate Report (508.02): Total | |
| | Modal Characteristics: Performance | Full, Reduced, Tribe, Rural General | Financial: F-30 other re Full, Reduced, & Service: S- Funds E Tribe, Rural 10 or Reduced Operation | Total Operating Expenses, other reporters = Mode, Funds Expended on Operations |
| Hour | Measures | General Reporting: RR- 20 | Vehicle/Passenger Car Revenue Hours = | |
| | | | | Rail modes |
| | | | | Total actual passenger car revenue hours: Annual Total |
| | | | | Non-rail modes |
| | | | | Total actual vehicle revenue hours (VRH): Annual Total |
| Operating Expense per Passenger Mile | | | Financial: F-30 & Service: S- 10 | Total Operating Expenses divided by Passenger Miles Traveled |
| | Modal Characteristics: Performance Measures | Full | | Total Operating Expenses = Total: Total minus Filing Separate Report (508.02): Total |
| | | | | Passenger Miles Traveled (PMT): Annual Total |

| Profile Data Point | Profile Summary Section | Reporter Types | Module and Form | Line Item (Calculation) |
|--|------------------------------------|--|---|---|
| Operating Expense per Unlinked Passenger Trip | | Full, Reduced, & Service: S- Tribe, Rural 10 or Reduced | | Total Operating Expenses divided by Unlinked Passenger Trips |
| | Modal Characteristics: Performance | | Financial: F-30 & Service: S- 10 or Reduced | Total Operating Expenses, Full Reporters = Total: Total minus Filing Separate Report (508.02): Total |
| | Measures | | Reporting: RR- 20 | Total Operating Expenses, other reporters = Mode, Funds Expended on Operations |
| | | | | Unlinked Passenger Trips (UPT): Annual Total |
| | | | Service: S-10 or Reduced Reporting: RR- 20 | Unlinked Passenger Trips divided by Vehicle/Passenger Car Revenue Miles |
| Unlinked Trine | Modal | Full Dadwood | | Unlinked Passenger Trips: Annual Total |
| Unlinked Trips per Vehicle Revenue Mile | Characteristics: Performance | Full, Reduced, | | Rail modes |
| Revenue iville | Measures | General | | Total actual passenger car revenue miles: Annual Total |
| | | | | Non-rail modes |
| | | | | Total actual vehicle revenue miles (VRM): Annual Total |

| Profile Data Point | Profile Summary Section | Reporter Types | Module and Form | Line Item (Calculation) |
|------------------------------|---|---|---|---|
| | | | | Unlinked Passenger Trips divided by Vehicle/Passenger Car Revenue Hours |
| Unlinked Trips | Modal | Full, Reduced, | Financial: F-30 & Service: S- | Unlinked Passenger Trips: Annual Total |
| per Vehicle Revenue Hour | Characteristics: Performance | Tribe, Rural General | 10 or Reduced Reporting: RR- | Rail modes |
| Kevenue Hour | Measures | General | 20 | Total actual passenger car revenue hours: Annual Total |
| | | | | Non-rail modes |
| | | | | Total actual vehicle revenue hours (VRH): Annual Total |
| Operating Expenses | Modal Characteristics: | Full, Reduced, Tribe, Rural | Financial: F-30 or Reduced | Total Operating Expenses, Full Reporters = Total: Total minus Filing Separate Report (508.02): Total |
| | Operation Characteristics | General | Reporting: RR- 20 | Total Operating Expenses, other reporters = Mode, Funds Expended on Operations |
| Fare Revenues | Modal Characteristics: Operation Characteristics | Full, Reduced, Tribe, Rural General | Financial: F-10 or Reduced Reporting: RR- 20 | Passenger Fares: Mode: Funds Earned by Directly Operated or Purchased Transportation Mode |
| Uses of Capital Funds | Modal Characteristics: Operation Characteristics | Full, Reduced, Tribe, Rural General | Financial: F-20 or Reduced Reporting: RR- 20 | Total All Uses of Capital: Total: Total |
| Annual Passenger Miles | Modal Characteristics: Operation Characteristics | Full | Service: S-10 | Passenger Miles Traveled (PMT): Annual Total |

| Profile Data Point | Profile Summary Section | Reporter Types | Module and Form | Line Item (Calculation) |
|---|---|---|---|---|
| Annual Vehicle Revenue Miles | Modal Characteristics: Operation Characteristics | Full, Reduced, Tribe, Rural General | Service: S-10 or Reduced Reporting: RR- 20 | Rail modes Total actual passenger car revenue miles: Annual Total Non-rail modes Total actual vehicle revenue |
| Annual Unlinked Trips | Modal Characteristics: Operation Characteristics | Full, Reduced, Tribe, Rural General | Service: S-10 or Reduced Reporting: RR- 20 | miles (VRM): Annual Total Unlinked Passenger Trips: Annual Total |
| Annual Vehicle Revenue Hours | Modal Characteristics: Operation Characteristics | Full, Reduced, Tribe, Rural General | Service: S-10 or Reduced Reporting: RR- 20 | Rail modes Total passenger car revenue hours: Annual Total Non-rail modes Total actual vehicle revenue hours (VRH): Annual Total |
| Fixed Guideway Directional Route Miles | Modal Characteristics: Operation Characteristics | Full | Directional Route Miles Report | Total Fixed Guideway @FYE |
| Vehicles Available for Maximum Service | Modal Characteristics: Operation Characteristics | Full | Service: S-10 | Vehicles available for maximum service |
| Average Fleet Age in Years | Modal Characteristics: Operation Characteristics | Full, Reduced, Tribe, Rural General | Asset: A-30 | The average age of all vehicles in a mode The current report year (ex. 2014) minus Year of Manufacture weighted by Active Vehicles |
| Vehicles Operated in Maximum Service | Modal Characteristics: Operation Characteristics | Full | Service: S-10 | Vehicles Operated in Maximum Service |

| Profile Data Point | Profile Summary Section | Reporter Types | Module and Form | Line Item (Calculation) |
|--|--|---|--|--|
| Percent Spares | Modal Characteristics: Operation Characteristics | Full | Service: S-10 | Vehicles available for annual maximum service divided by vehicles operated in annual maximum service, minus 100% |
| Operating Expense per Vehicle Revenue | | Financial: F-30 Full, Reduced, & Service: S- Tribe, Rural 10 or Reduced General Reporting: RR- 20 | | Total Operating Expenses divided by Vehicle/Passenger Car Revenue Miles |
| | | | | Total Operating Expenses, Full Reporters = Total: Total minus Filing Separate Report (508.02): Total |
| | Time Series Graphs | | & Service: S- 10 or Reduced | Total Operating Expenses, other reporters = Mode, Funds Expended on Operations |
| Mile | | | Vehicle/Passenger Car Revenue Miles = | |
| | | | | Rail modes |
| | | | | Total actual passenger car revenue miles: Annual Total |
| | | | | Non-rail modes |
| | | | | Total actual vehicle revenue miles (VRM): Annual Total |
| Operating Expense per Passenger Mile | | | | Total Operating Expenses divided by Passenger Miles Traveled |
| | Time Series Full Graphs | Full | Financial: F-30 & Service: S- 10 | Total Operating Expenses = Total: Total minus Filing Separate Report (508.02): Total |
| | | | | Passenger Miles Traveled (PMT): Annual Total |

Transit Profiles: 2014 Report Year Summary

| Profile Data Point | Profile Summary Section | Reporter Types | Module and Form | Line Item (Calculation) |
|--|----------------------------|--------------------------------|------------------------------|--|
| Unlinked Passenger Trips per Vehicle Revenue Mile | | | | Unlinked Passenger Trips divided by Vehicle/Passenger Car Revenue Miles |
| | | Full Dadwood | Service: S-10 | Unlinked Passenger Trips: Annual Total |
| | Time Series Graphs | Full, Reduced, Tribe, Rural | or Reduced Reporting: RR- | Rail modes |
| | · | General | 20 | Total actual passenger car revenue miles: Annual Total |
| | | | | Non-rail modes |
| | | | | Total actual vehicle revenue miles (VRM): Annual Total |