The Gulf Coast Center (Connect Transit)

4352 E. F. Lowry Expressway 2014 Annual Agency Profile CFO: Mr. Rick Elizondo Texas City, TX 77591 409-944-4451

Database Information

NTDID: 60082

Reporter Type: Full Reporter

General Information

Service Consumption 2,750,751 Annual Passenger Miles (PMT)

334,195 Annual Unlinked Trips (UPT) 1,178 Average Weekday Unlinked Trips^a

483 Average Saturday Unlinked Trips^a 0 Average Sunday Unlinked Trips^a

Other UZAs Served

Texas City, TX

373 Lake Jackson-Angleton, TX; 7 Houston, TX; 0 Texas Non-UZA

293 Pop. Rank out of 498 UZAs

Service Area Statistics

1,784 Square Miles 437,155 **Population**

Urbanized Area Statistics - 2010 Census

76 **Square Miles**

106,383 Population

Service Supplied

1,159,026 Annual Vehicle Revenue Miles (VRM) 55,798 Annual Vehicle Revenue Hours (VRH)

31 Vehicles Operated in Maximum Service (VOMS)

41 Vehicles Available for Maximum Service (VAMS)

Modal Characteristics

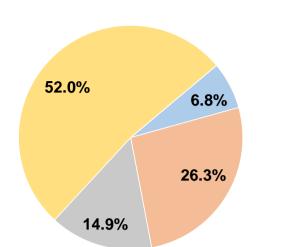
	Vehicles C)perated						
Modal Overview	in Maximun	n Service	Uses of Capital Funds					
	Directly	Purchased	Revenue	Systems and	Facilities and			
Mode	Operated	Transportation	Vehicles	Guideways	Stations	Other	Total	
Demand Response	11	-	\$0	\$0	\$0	\$0	\$0	
Demand Response - Taxi	-	6	\$0	\$0	\$0	\$0	\$0	
Bus	14	-	\$225,653	\$0	\$0	\$400,000	\$625,653	
Total	25	6	\$225,653	\$0	\$0	\$400,000	\$625,653	

Financial Information

Sources of Operating Fund	s Expended	
Fare Revenues	\$363,129	6.8%
Local Funds	\$1,406,439	26.3%
State Funds	\$794,968	14.9%
Federal Assistance	\$2,780,920	52.0%
Other Funds	\$0	0.0%
Total Operating Funds Expended	\$5,345,456	100.0%

Sources of Capital Funds Expended

Гана Вальна	<u>.</u>	0.00/
Fare Revenues	\$0	0.0%
Local Funds	\$83,653	13.4%
State Funds	\$0	0.0%
Federal Assistance	\$542,000	86.6%
Other Funds	\$0	0.0%
Total Capital Funds Expended	\$625,653	100.0%

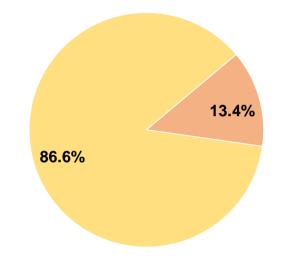


Operating Funding Sources

Capital Funding Sources

Summary of Operating Expenses (OE)

Salary, Wages, Benefits	\$3,005,758	68.8%
Materials and Supplies	\$558,222	12.8%
Purchased Transportation	\$360,310	8.2%
Other Operating Expenses	\$446,198	10.2%
Total Operating Expenses	\$4,370,488	100.0%
Reconciling OE Cash Expenditures	\$63,850	
Purchased Transportation		
(Reported Separately)	\$911,118 *	



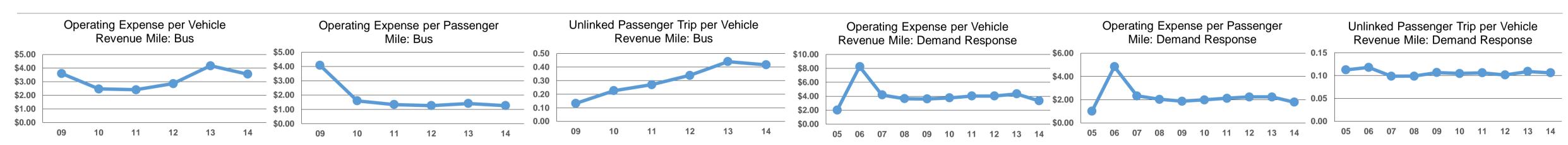
Operation Characteristics

Operation Characteristics								Fixed Guideway V	ehicles Available	Vehicles Operated		Average
	Operating		Uses of	Annual	Annual	Annual Vehicle	Annual Vehicle	Directional	for Maximum	in Maximum	Percent I	Fleet Age in
Mode	Expenses	Fare Revenues	Capital Funds	Passenger Miles	Unlinked Trips	Revenue Miles	Revenue Hours	Route Miles	Service	Service	Spare Vehicles	Years ¹
Demand Response	\$1,209,119	\$19,560	\$0	676,614	38,442	362,203	19,358	0.0	18	11	38.9%	6.0
Demand Response - Taxi	\$623,697	\$17,895	\$0	186,135	16,049	126,623	3,833	0.0	6	6	0.0%	
Bus	\$2,387,412	\$141,148	\$625,653	1,888,002	279,704	670,200	32,607	0.0	17	14	17.7%	3.9
Total	\$4,220,228	\$178,603	\$625,653	2,750,751	334,195	1,159,026	55,798	0.0	41	31	24.4%	

Performance Measures	Service Efficiency			
	Operating Expenses per	Operating Expenses per		
Mode	Vehicle Revenue Mile	Vehicle Revenue Hour		
Demand Response	\$3.34	\$62.46		
Demand Response - Taxi	\$4.93	\$162.72		
Bus	\$3.56	\$73.22		
Total	\$3.64	\$75.63		

	Service Effect	iveness
Operating Expenses per	Operating Expenses per	
Passenger Mile	Unlinked Passenger Trip	Ve

Oper	ating Expenses per	Operating Expenses per	Unlinked Trips per	Unlinked Trips per
Mode	Passenger Mile	Unlinked Passenger Trip	Vehicle Revenue Mile	Vehicle Revenue Hour
Demand Response	\$1.79	\$31.45	0.1	2.0
Demand Response - Taxi	\$3.35	\$38.86	0.1	4.2
Bus	\$1.26	\$8.54	0.4	8.6
Total	\$1.53	\$12.63	0.3	6.0



Notes: ^aAverage Unlinked Trips not available for Demand Response Taxi.

¹Demand Response - Taxi (DT) and non-dedicated fleets do not report fleet age data.

*This agency has a purchased transportation relationship in which they buy service from Island Transit (NTDID: 60015), and in which the data are captured in another report for mode CB/PT.