2014 Annual Agency Profile

\$239,895

Deputy Treasurer: Ms. Julie Roberts 608-873-6677

### **General Information**

# **Urbanized Area (UZA) Statistics - 2010 Census**

Madison, WI


151 **Square Miles** 

401,661 **Population** 

92 Pop. Rank out of 498 UZAs

### **Financial Information**

100.0%



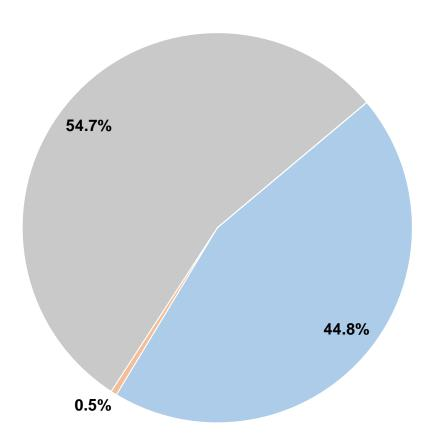
Fare Revenues \$107,382 44.8% Local Funds \$1,212 0.5% State Funds \$131,301 54.7% Federal Assistance \$0 0.0% Other Funds \$0 0.0%

**Total Operating Funds Expended** 

Fare Revenues \$0
Local Funds \$0
State Funds \$0
Federal Assistance \$0
Other Funds \$0

Total Capital Funds Expended \$0

# Operating Funding Sources



#### **Service Area Statistics**

5 **Square Miles** 12,611 **Population** 

### **Service Consumption**

30,100 Annual Unlinked Trips (UPT)

### **Service Supplied**

92,856 Annual Vehicle Revenue Miles (VRM) 10,939 Annual Vehicle Revenue Hours (VRH)

#### **Database Information**

**NTDID:** 55308

Reporter Type: Small Systems Reporter

# **Modal Characteristics**

# **Operation Characteristics**

# Vehicles Operated at Maximum Service

	Uses of Control of the Control of th								
	Directly	Purchased	Operating	Fare	Capital	Annual	<b>Annual Vehicle</b>	<b>Annual Vehicle</b>	Average Fleet Age
Mode	Operated	Transportation	<b>Expenses</b>	Revenues	<b>Funds</b>	<b>Unlinked Trips</b>	<b>Revenue Miles</b>	<b>Revenue Hours</b>	in Years <sup>1</sup>
Demand Response - Taxi	-	4	\$239,897	\$107,382	\$0	30,100	92,856	10,939	
Total	-	4	\$239,897	\$107,382	<b>\$0</b>	30,100	92,856	10,939	


#### **Performance Measures**

### **Service Efficiency**

Mode	Operating Expenses per Vehicle Revenue Mile	Operating Expenses per Vehicle Revenue Hour	
Demand Response - Taxi	\$2.58	\$21.93	
Total	\$2.58	\$21.93	

#### **Service Effectiveness**

O <sub>l</sub>	perating Expenses per Unlinked		Unlinked Trips per Vehicle Revenue	
Mode	Passenger Trip	Vehicle Revenue Mile	Hour	
Demand Response - Ta	axi \$7.97	0.3	2.8	
Total	\$7.97	0.3	2.8	



#### Notes:

<sup>1</sup>Demand Response - Taxi (DT) and non-dedicated fleets do not report fleet age data.