Grade Crossing Safety, Trespassing & Suicide Prevention Workshop

Joe DeLorenzo

Associate Administrator and Chief Safety Officer
Office of Transit Safety and Oversight (TSO)

APTA Rail Conference

6/28/2025



Transit Rail Grade Crossing Incidents

From 2018-2024

4,230

109

783

Total Reported
Transit RGX
Collisions

Collisions
Resulting in
Fatalities

Collisions
Resulting in
Injuries

2024 NTD data are preliminary.

Source: National Transit Database (NTD). Data reflect submissions received through April 1, 2025.



Transit RGX Collision Trends



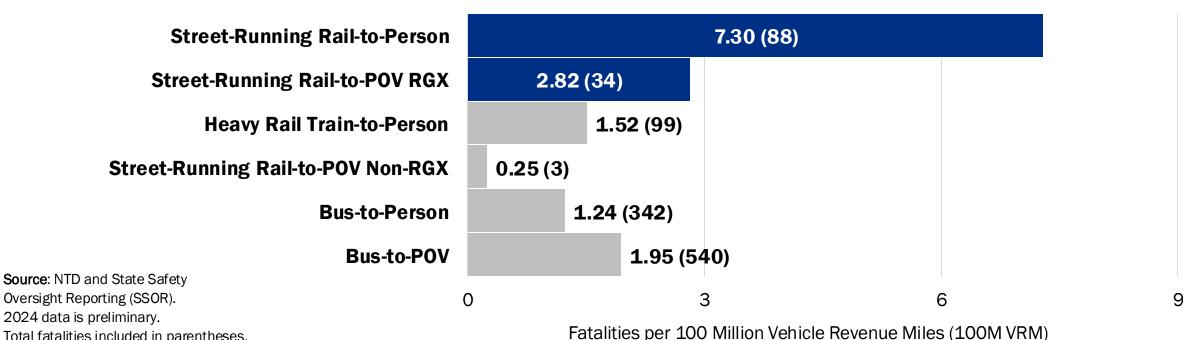
• **Source:** National Transit Database (NTD) CY 2024 data are preliminary.



Safety Advisory 24-2: Street-Running Rail Vehicle **Collisions**

Street-running rail vehicle collisions result in fatalities at a higher rate than other frequently reported collision types, across all modes, in National Transit Database (NTD) data.

Fatality Rate for Frequently-Reported Collision Types, Calendar Year (CY) 2015 - 2024



I.S. Department of Transportation Federal Transit Administration

Data as of 6/2/25.

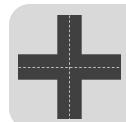
Total fatalities included in parentheses.

Safety Advisory 24-2: Recommended Actions

FTA recommends that SSOAs direct RTAs to consider the factors below when developing safety risk assessments:



Higher risk locations



Roadway and intersection design





Queueing space for both POVs and persons



Roadways and intersection traffic control devices



View the Safety Advisory 24-2 Webpage



Factors that may cause signals and other warning methods to be ineffective in encouraging safe behavior at shared ROWs and RGX

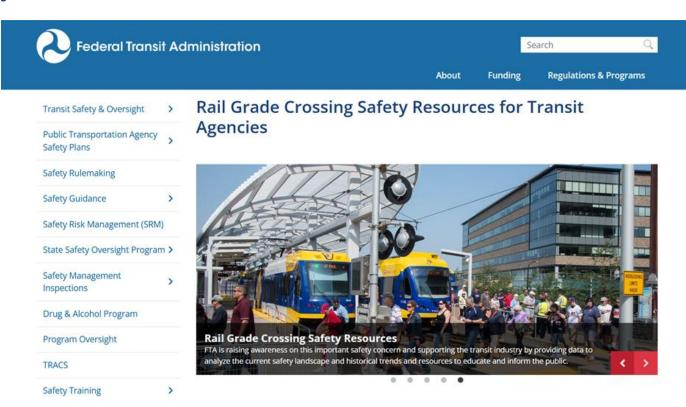


Rail Grade Crossing Safety Resources for Transit Agencies

NEW RESOURCES: Joint FTA-FMCSA *Don't Get Sidetracked campaign,* Spotlight on Rail Safety Webinar Presentation and RGX Safety Data Factsheet



View FTA's RGX Safety Page



Thank you!

Joe DeLorenzo

joseph.delorenzo@dot.gov



