

FEDERAL TRANSIT ADMINISTRATION

June 11, 2023



Joe DeLorenzo

Associate Administrator for Transit Safety and Oversight & Chief Safety Officer Federal Transit Administration




U.S. Department of Transportation
Federal Transit Administration

Presentation Overview

The purpose of this presentation is to provide an update on the current safety landscape, FTA grade crossing initiatives and partnerships.

Agenda

- Current Safety Landscape
- Data Trends
- Available Resources
- Partnerships
- Stay Connected



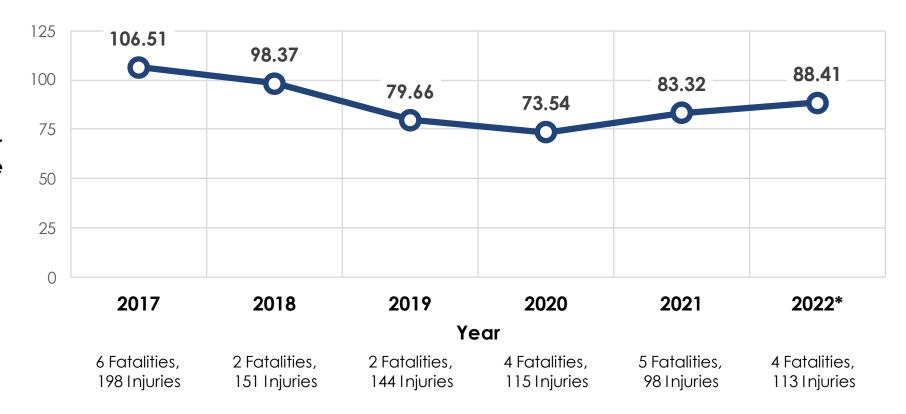
Current Safety Landscape

- FTA National Transit Database
 Data 2022
 - 592 grade crossing collisions
 - 19 fatalities and 133 injuries
- Rail Safety Data Report
 - Increasing trend since at least 2007
 - http://bit.ly/3E9gora



Train-to-POV RGX Collision Trends

Train-to-POV RGX Collisions per 10M Train Revenue Miles



Source: National Transit Database (NTD)

Data as of: May 2, 2023

*2022 data are preliminary



Train-to-POV Collisions at RGX Safety Risk Management Analysis



FTA onboarded Train-to-POV Collisions at RGX as a Safety Risk Management topic in February 2023



From 2015 to 2021, ninety-nine percent (99%) of the rail collisions with POV reported to the National Transit Database involved light rail, hybrid, streetcars and cable car vehicles

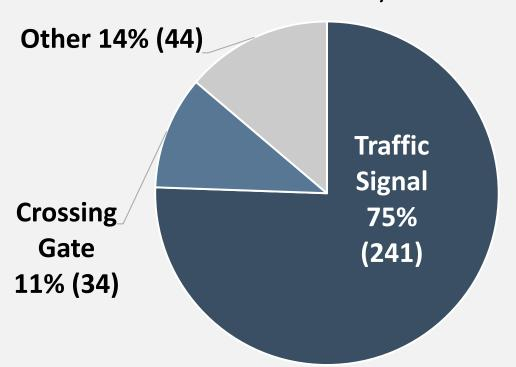


Rail transit agencies reported **211** rail-to-POV collisions resulting in a fatality, injury, or significant property damage per year from 2015 to 2021; of these, **184** per year, or **87%, occurred at RGX**

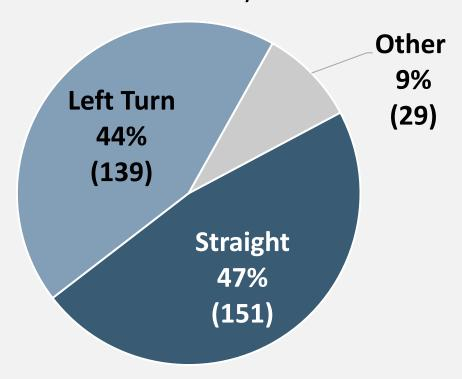
Train-to-POV at RGX Analysis Findings (1 of 2)

Analysis Sample 2020 – 2021 (319 events with investigation reports or narratives)

Train-to-POV Collisions by Control Device

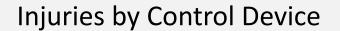


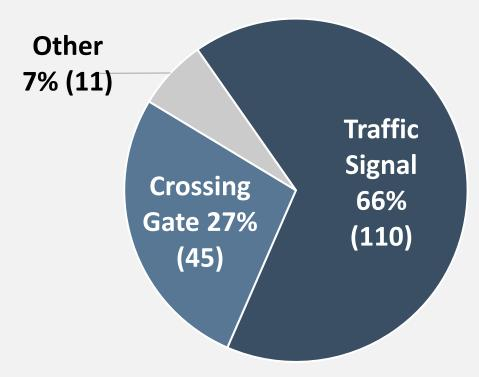
Train-to-POV Collisions by POV Direction



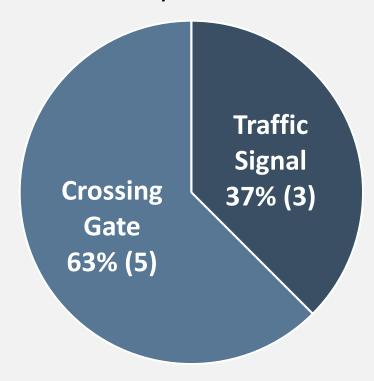
Train-to-POV at RGX Analysis Findings (2 of 2)

Of the 319 events in the analysis sample, 101 events (32%) resulted in injuries and fatalities





Fatalities by Control Device



Train-to-POV at RGX Causal Analysis

Of the analysis sample from 2020-2021, 214 events had supporting State Safety Oversight Reporting (SSOR) investigation reports allowing for further causal investigation.



193 events (90%) were due to **POV failure to obey signs/signals**, including:



165 (77%) POVs disregarded street-running traffic signals



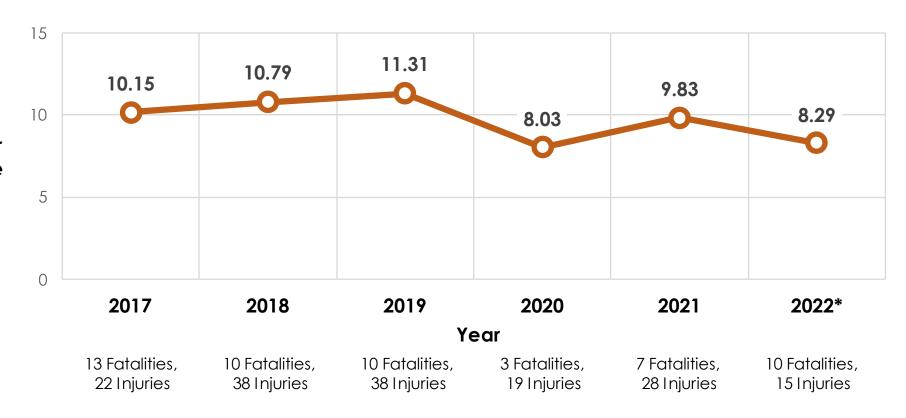
20 (9%) POVs disregarded crossing gates



8 (4%) POVs disregarded stop signs, yield signs, or flashing lights only

Train-to-Person RGX Collision Trends

Train-to-Person RGX Collisions per 10M Train Revenue Miles



Source: National Transit Database (NTD)

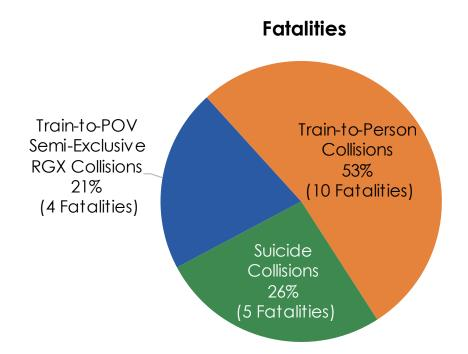
Data as of: May 2, 2023

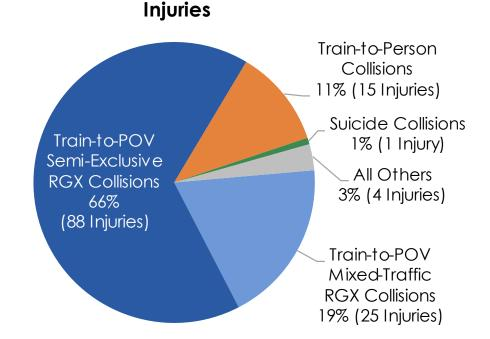
*2022 data are preliminary



Rail Grade Crossing (RGX) Collision Fatalities and Injuries

RGX Collision Fatalities and Injuries by Collision Type, 2022*





Source: National Transit Database (NTD)

Data as of: May 2, 2023

*Data are preliminary



Available Resources

FTA Safety Advisory 22-04

 Recommends transit agencies use suicide prevention signage best practices to reduce events and encourage mental health intervention bit.ly/3VUBdPo

FTA Safety Bulletin 19-03

 Includes Federal actions taken, data analysis and resources http://bit.ly/3A0wja6

FTA Research

FTA Rail Transit
 Roadway/Pedestrian Grade
 Crossing Exploratory Report
 http://bit.ly/3ErldfJ

DOT Safety Action Team

 Formed in March 2022 to reduce serious and fatal injuries

FEMA Transit Security Grants

 Funding to increase transportation infrastructure safety and resilience http://bit.ly/3TCOZnj



Partnerships



Operation Lifesaver

- Non-profit dedicated to improving safety around railroad tracks and highway-rail grade crossings
- Competitive grant program
- https://bit.ly/3g7XBV2



DOT Multimodal Stop. Trains Can't. Campaign

- Reduce collisions, deaths and injuries at freight, commuter train and rail transit train crossings
- http://bit.ly/3UmhTJb

OLI Transit Assets

Public Service Announcements

- Safety at Rail Transit Stations
 https://vimeo.com/738764633
- Rail Transit Crossing Safety
 https://vimeo.com/738766138



Find these videos and a new transit brochure in English and Spanish at:
oli.org/materials

Transit Brochure and Graphics

- Transit brochure
- Social media graphics
- 8 video PSA excerpts in English and Spanish





http://bit.ly/3UJnr0C

Stay Connected: Subscribe to FTA Email Updates

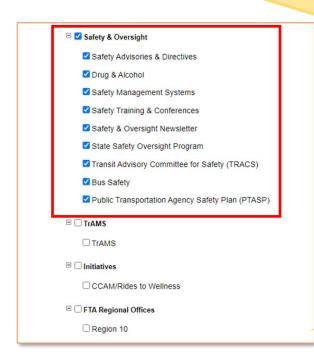


http://bit.ly/3hvhFkD

Stay informed with the latest FTA news, transit industry updates and resources right to your inbox. **Subscribe today!**



Enter your email address to receive FTA email notifications and click **Submit**.





Select categories and topics:

- All in **Safety & Oversight**
- Programs: Transit Safety & Oversight
 - •News & Events: Calendar of Events



Questions

Joe DeLorenzo

Associate Administrator for Transit Safety and Oversight & Chief Safety Officer Federal Transit Administration joseph.delorenzo@dot.gov



TRANSIT.DOT.GOV